

System Management Guide

 $Version\ 2\ Release\ 1\ Modification\ 1$

Note!

Before using this information and the product it supports, be sure to read the general information under Appendix J, "Notices" on page 253.

Second edition (September 2000)

This edition applies to the following product:

MQSeries for VSE/ESA Version 2 Release 1 Modification 1

and to any subsequent releases and modifications until otherwise indicated in new editions.

Order publications through your IBM® representative or the IBM branch office serving your locality. Publications are not stocked at the address given below.

At the back of this publication is a page titled "Sending your comments to IBM". If you want to make comments, but the methods described are not available to you, please address them to:

IBM United Kingdom Laboratories, Information Development, Mail Point 095, Hursley Park, Winchester, Hampshire, England, SO21 2JN

When you send information to IBM, you grant IBM a nonexclusive right to use or distribute the information in any way it believes appropriate without incurring any obligation to you.

© Copyright International Business Machines Corporation 1995, 2000. All rights reserved.

US Government Users Restricted Rights - Use, duplication or disclosure restricted by GSA ADP Schedule Contract with IBM Corp.

About this book Who this book is for What you need to know to understand this book How to use this book	. ix . ix
Summary of changes	
Chapter 1. Introduction MQSeries and message queuing Messages and queues Objects Clients and servers MQSeries and CICS	. 1 . 1 . 3
Chapter 2. Installation Contents of the library tape Installing MQSeries for VSE/ESA – all users Procedures for new users Starting MQSeries MQSeries installation verification test Post installation verification test CICS modifications Migration procedures for existing users	. 9 10 12 18 21 27
Chapter 3. Configuring network communications MQSeries system definitions required	31 31 35
Chapter 4. System operation MQSeries master terminal displays General panel layout MQSeries master terminal (MQMT) – main menu Configuration functions Operations functions Monitoring functions Browse function Communications process Viewing error logs	81
Chapter 5. MQSeries for VSE/ESA utility functions System Administration Control Interface Background batch modules Using the batch interface VSAM file maintenance	89 89 92 94 96
MQSeries setup and local queue operation Network problems Applications	101 101 102 104 108

© Copyright IBM Corp. 1995, 2000

Application design considerations Incorrect output System log Dead-letter queues Using MQSeries trace Problem determination with clients	111 112 114 115 115
Chapter 7. Message data conversion Data conversion exit programs Using LE/VSE for conversion Building a conversion exit program	117 118 118 119
Chapter 8. Security Why you need to protect MQSeries resources Implementing MQSeries security Using security classes and resources Resources Security implementation checklist	121 121 121 123 124 132
Appendix A. MQSeries for VSE/ESA at a glance	133
Appendix B. CICS control table definitions Sample file control table entries Sample destination control table entry Sample JCL to process MQPUTIL Sample JCL file definition for CICS deck Sample JCL to create CICS CSD group	135 137 137 137 138 139
Appendix C. Application Programming Reference Structure data types MQI calls Attributes of MQSeries objects Reason codes	143 143 151 163 163
Appendix D. Application Programming Guidance Supporting application programs that use the MQI Sample source code provided Application design guidelines	165 165 166 166
Appendix E. Sample programs Sample program TTPTST2.Z Sample program TTPTST3.Z Sample program MQPECHO.Z	173 173 186 198
Appendix F. Example configuration - MQSeries for VSE/ESA Version 2.1.1 Configuration parameters for an LU 6.2 connection Establishing an LU 6.2 connection Establishing a TCP/IP connection MQSeries for VSE/ESA configuration	209 209 213 214 214
Appendix G. MQSeries clients Client support Security considerations	223 223 223

Client code-page conversion tables	224
Appendix H. System messages	225
API system messages	225
MQSeries message definitions	226
MQSeries message codes	227
Console Messages	242
Appendix I. Security implementation	243
Before you install	243
External security manager configuration	244
System and application users	244
MQSeries datasets	245
Protecting transactions	246
Resource ownership	246
Resource protection	247
Batch user permissions	247
·	_
Client user permissions	249
Trigger permissions	249
CICS startup	249
Starting MQSeries	250
Stopping MQSeries	251
Appendix J. Notices	253
Trademarks	254
Glossary of terms and abbreviations	255
Bibliography	263
MQSeries cross-platform publications	263
MQSeries platform-specific publications	264
Softcopy books	265
MQSeries information available on the Internet	266
maconos información avaliable en electrica internet	_55
Index	267
Sending your comments to IBM	269

Figures

	1.	Default screen	. 19
1	2. Configuration main menu		. 21
	3.	TTPTST2 screen	. 22
l	4.	Monitor queues screen	. 23
	5.	Browse Queue Records screen – status written	
l	6.	Browse Queue Records screen – status deleted	
	7.	Definitions in CICS using RDO for parallel session partner LU	
	8.	Definitions in CICS for single-session capable partner LU	
	9.	Definitions in CICS singles-session capable LU	. 33
	10.	Outline MQSeries channel definition	. 38
	11.	Display screen relationships	. 45
l	12.	General panel layout	. 46
	13.	Master terminal main menu	. 47
l	14.	Configuration main menu	. 48
	15.	System queue manager information	. 50
l	16.	Queue main options screen	. 52
	17.	Local queue definition	. 53
l	18.	Local queue extended definition	. 55
	19.	Remote queue definition	. 58
	20.	Alias queue definition	. 59
l	21.	Alias queue manager definition	. 60
	22.	Alias queue reply definition	. 61
1	23.	Object list screen	
l	24.	Channel record	. 63
l	25.	Channel list	. 66
l	26.	Data conversion definitions	. 67
	27.	User code page definition	. 69
I	28.	Code page object list screen	. 70
l	29.	Global system definition display	
l	30.	Operations main menu	. 72
l	31.	Start / Stop queue control screen	. 73
l	32.	Open / Close Channel	
I	33.	Reset channel message sequence	. 76
l	34.	Initialization of system	
l	35.	Maintain Queue Message Records	
l	36.	Monitor Main Menu	. 81
l	37.	Monitor queues	
l	38.	Monitor Queues - detail	. 83
l	39.	Monitor channel definitions	. 84
l	40.	Monitor channel definitions - detail	
l	41.	Browse Queue Records	. 85
	42.	API monitor	106
	43.	API monitor - browse	107
	44.	API monitor - hexadecimal format	107
	45.	Queues, messages, and applications	165
	46.	Test System Programs 3 - start	186
	47.	Channel configuration panel	221

© Copyright IBM Corp. 1995, 2000

Tables

Tables

1.	Object Characteristics of Connection
2.	CEMT I CONN display output
3.	CEDA V SESS display parameter settings
4.	Example queue manager configuration
5.	Example channel configuration
6.	Example queue configuration
7.	MQPUTIL program general syntax
8.	Classes used by MQSeries
9.	Switch Resources
10.	Access levels for queue security
11.	Configuration worksheet for VSE/ESA using APPC
12.	Configuration worksheet for MQSeries for VSE/ESA 214

About this book

MQSeries for VSE/ESA Version 2.1.1—referred to in this book as MQSeries for VSE/ESA or simply MQSeries, as the context permits—is part of the MQSeries family of products. These products provide application programming services that enable application programs to communicate with each other using *message queues*. This form of communication is referred to as *commercial messaging*. The applications involved can exist on different nodes on a wide variety of machine and operating system types. They use a common application programming interface, called the Message Queuing Interface or MQI, so that programs developed on one platform can be readily transferred to another.

This book describes the system administration aspects of MQSeries for VSE/ESA Version 2.1.1 and the services it provides to support commercial messaging in an VSE/ESA environment. This includes managing the queues that applications use to receive their messages, and ensuring that applications have access to the queues that they require.

Who this book is for

Primarily, this book is for system administrators, and system programmers who manage the configuration and administration tasks for MQSeries. It is also useful to application programmers who must have some understanding of MQSeries administration tasks.

What you need to know to understand this book

To use this book, you should have a good understanding of the VSE/ESA operating system, and utilities associated with it. You do not need to have worked with message queuing products before, but you should have an understanding of the basic concepts of message queuing.

How to use this book

Read Chapter 1, "Introduction" on page 1 first for an understanding of MQSeries for VSE/ESA.

The body of this book contains:

- Chapter 2, "Installation" on page 9
- Chapter 3, "Configuring network communications" on page 31
- Chapter 4, "System operation" on page 45
- Chapter 5, "MQSeries for VSE/ESA utility functions" on page 89
- Chapter 6, "Problem determination" on page 101
- Chapter 7, "Message data conversion" on page 117
- Chapter 8, "Security" on page 121

At the back of the book there are some appendixes giving information (which will be incorporated in the appropriate MQSeries books at the next opportunity) on the following topics:

Appendix A, "MQSeries for VSE/ESA at a glance" on page 133

© Copyright IBM Corp. 1995, 2000

About this book

- Appendix B, "CICS control table definitions" on page 135
- Appendix C, "Application Programming Reference" on page 143
- Appendix D, "Application Programming Guidance" on page 165
- Appendix E, "Sample programs" on page 173
- Appendix F, "Example configuration MQSeries for VSE/ESA Version 2.1.1" on page 209
- Appendix G, "MQSeries clients" on page 223
- Appendix H, "System messages" on page 225
- Appendix I, "Security implementation" on page 243

Summary of changes

This section describes changes to this edition of the *MQSeries for VSE/ESA*System Management Guide. Changes since the previous edition of the book are marked by vertical lines to the left of the changes.

Changes in this edition (GC34-5364-01)

The changes in this edition of the System Management Guide are updates to describe the new function in MQSeries for VSE/ESA Version 2.1.1.

The major additions to the product for this release include:

- Security control for connections, queues, queue managers, and messages. This
 is described in Chapter 8, "Security" on page 121 and Appendix I, "Security
 implementation" on page 243.
- Message data conversion. The queue manager supports conversion of a number of built-in formats. For other formats, you can create a data conversion exit program. This is described in Chapter 7, "Message data conversion" on page 117.
- Improved VSAM file reorganization. The VSAM file associated with a selected queue can be reorganized automatically at specified time intervals. This is described in "Creating local queues" on page 53.
- Enhanced batch interface, described in "Using the batch interface" on page 94.

Other additions include:

- Support for Java clients
- · Trigger user data support
- TCP/IP domain name support
- TCP/IP performance and recovery improvements

© Copyright IBM Corp. 1995, 2000

Changes in this edition

Chapter 1. Introduction

This chapter introduces MQSeries for VSE/ESA from an administrator's perspective, and describes the basic concepts of MQSeries and messaging.

MQSeries and message queuing

MQSeries lets VSE/ESA applications use message queuing to participate in message-driven processing. Applications can communicate across different platforms by using the appropriate message queuing software products. For example, VSE/ESA and MVS/ESA applications can communicate through MQSeries for VSE/ESA and MQSeries for OS/390 respectively. The applications are shielded from the mechanics of the underlying communications.

MQSeries products implement a common application programming interface (message queue interface or MQI) whatever platform the applications are run on. This makes it easier to port applications from one platform to another.

The MQI is described in detail in the MQSeries Application Programming Reference manual.

Time-independent applications

With message queuing, the exchange of messages between the sending and receiving programs is time independent. This means that the sending and receiving applications are decoupled so that the sender can continue processing without having to wait for the receiver to acknowledge the receipt of the message. In fact, the target application does not even have to be running when the message is sent. It can retrieve the message after it is started.

Message-driven processing

Applications can be automatically started by messages arriving on a queue using a mechanism known as *triggering*. If necessary, the applications can be stopped when the message or messages have been processed.

Messages and queues

Messages and gueues are the basic components of a message gueuing system.

What messages are

A *message* is a string of bytes that has meaning to the applications that use it. Messages are used for transferring information from one application to another (or to different parts of the same application). The applications can be running on the same platform, or on different platforms.

MQSeries messages have two parts; the *application data* and a *message descriptor*. The content and structure of the application data is defined by the application programs that use them. The message descriptor identifies the message and contains other control information, such as the type of message and the priority assigned to the message by the sending application.

© Copyright IBM Corp. 1995, 2000

The format of the message descriptor is defined by MQSeries for VSE/ESA. For a complete description of the message descriptor, see the MQSeries Application Programming Reference manual.

Message lengths

In MQSeries for VSE/ESA, the maximum message length is 4 MB (where 1 MB equals 1 048 576 bytes). In practice, the message length may be limited by:

- The maximum message length defined for the receiving queue.
- The maximum message length defined for the queue manager.
- The maximum message length defined by either the sending or receiving application.
- The amount of storage available for the message.

This parameter is extremely important for MQSeries for VSE/ESA. The storage will be used from the CICS® partition in which the queue manager is active.

It may take several messages to send all the information that an application requires.

What queues are

A queue is a data structure that stores zero or more messages. The messages may be put on the queue by applications or by a queue manager as part of its normal operation.

Each queue belongs to a queue manager, which is responsible for maintaining it. The queue manager puts the messages it receives on the appropriate queues.

Applications send and receive messages using MQI calls. For example, one application can put a message on a queue, and another application can retrieve the message from the same queue. The sending application opens the queue for put operations by making an MQOPEN call. Then it issues an MQPUT call to put the message onto that queue. When the receiving application opens the same queue for gets, it can retrieve the message from the queue by issuing an MQGET call.

For more information about MQI calls, see the MQSeries Application Programming Reference manual.

MQSeries for VSE/ESA supports only predefined queues, which are those created by an administrator using the appropriate command set, for example, those defined using the MQSeries Master Terminal (MQMT) utility. Predefined queues are permanent; they exist independently of the applications that use them and survive MQSeries for VSE/ESA restarts.

Retrieving messages from queues

In MQSeries for VSE/ESA, suitably authorized applications can retrieve messages from a queue according to these retrieval algorithms:

- First-in-first-out (FIFO).
- A program request for a specific message, identified by a message identifier or correlation identifier.

The MQGET request from the application determines the method used.

Objects

Many of the tasks described in this book involve manipulating MQSeries *objects*. In MQSeries for VSE/ESA, there are three different types of object:

- Queue managers; see "MQSeries queue managers" on page 4.
- Queues; see "MQSeries queues" on page 4.
- Channels; see "Channels" on page 6.

Object names

Each instance of a queue manager is known by its name. This name must be unique within the network of interconnected queue managers, so that one queue manager can unambiguously identify the target queue manager to which any given message should be sent.

For the other types of object, each object has a name associated with it and can be referenced in MQSeries for VSE/ESA by that name. These names must be unique within one queue manager and object type. For example, you can have a queue and a process with the same name, but you cannot have two queues with the same name.

In MQSeries, names can have a maximum of 48 characters, with the exception of *channel names*, which have a maximum of 20 characters.

Managing objects

MQSeries provides commands for creating, altering, displaying, and deleting objects through the panel driven MQSeries Master Terminal (MQMT) system administration transaction; see "MQSeries master terminal (MQMT) – main menu" on page 46 for further details.

Note: Default object definitions are not supplied with MQSeries for VSE/ESA.

You can perform some limited administration, for example, the starting and stopping of queues and channels, by using the MQCL transaction. See Chapter 5, "MQSeries for VSE/ESA utility functions" on page 89 for further details.

Local and remote administration

Local administration means carrying out administration tasks on any queue managers you have defined on your local system. You can access other systems, for example through TCP/IP, and carry out administration there. In MQSeries, you can consider this as local administration because no channels are involved, that is, the communication is managed by the operating system.

Object attributes

The properties of an object are defined by its attributes. Some you can specify, others you can only view. For example, the maximum message length that a queue can accommodate is defined by its <code>MaxMsgLength</code> attribute (see Figure 18 on page 55). You can specify this attribute when you create a queue.

In MQSeries for VSE/ESA, there are two ways of accessing an attribute:

Using the MQMT transaction, described in "MQSeries master terminal (MQMT)

 main menu" on page 46.

 Using the MQINQ function call, described in "MQINQ – Inquire about object attributes" on page 154.

MQSeries queue managers

A queue manager provides queuing services to applications, and manages the queues that belong to it. There can only be one queue manager on each MQSeries for VSE/ESA system. It ensures that:

- Object attributes are changed according to the commands received.
- Special events such as trigger events are generated when the appropriate conditions are met.
- Messages are put on the correct queue, as requested by the application making the MQPUT call. The application is informed if this cannot be done, and an appropriate reason code is given.

Each queue belongs to a single queue manager and is said to be a *local queue* to that queue manager. The queue manager to which an application is connected is said to be the local queue manager for that application. For the application, the queues that belong to its local queue manager are local queues.

A *remote queue* is simply a queue that belongs to another queue manager. A *remote queue manager* is any queue manager other than the local queue manager. A remote queue manager exists on a remote machine across the network.

MQI calls

A queue manager object may be used in some MQI calls. For example, you can inquire about the attributes of the queue manager object using the MQI call MQINQ.

Note: You cannot put messages on a queue manager object; messages are always put on queue objects, not on queue manager objects.

MQSeries queues

Queues are defined to MQSeries using the appropriate MQMT transaction. The transaction specifies the type of queue and its attributes. For example, a local queue object has attributes that specify what happens when applications reference that queue in MQI calls. Examples of attributes are:

- Whether applications can retrieve messages from the queue (GET enabled).
- Whether applications can put messages on the queue (PUT enabled).
- Whether access to the queue is exclusive to one application or shared between applications.
- The maximum number of messages that can be stored on the queue at the same time (maximum queue depth).
- The maximum length of messages that can be put on the queue.

Using queue objects

In MQSeries for VSE/ESA, there are three types of queue object. Each type of object can be manipulated by the product commands and is associated with real queues in different ways:

- 1. A local queue object identifies a local queue belonging to the queue manager to which the application is connected. All queues are local queues in the sense that each gueue belongs to a gueue manager and, for that gueue manager, the queue is a local queue.
- 2. A remote queue object identifies a queue belonging to another queue manager. This queue must be defined as a local queue to that queue manager. The information you specify when you define a remote queue object allows the local queue manager to find the remote queue manager, so that any messages destined for the remote queue go to the correct queue manager.
 - You must also define a transmission queue and channels between the queue managers, before applications can send messages to a queue on another queue manager.
- 3. An alias queue object allows applications to access a queue by referring to it indirectly in MQI calls. When an alias queue name is used in an MQI call, the name is resolved to the name of either a local or a remote gueue at run time. This allows you to change the queues that applications use without changing the application in any way—you merely change the alias queue definition to reflect the name of the new queue to which the alias resolves.

An alias queue is not a queue, but an object that you can use to access another queue.

Specific local queues used by MQSeries

MQSeries uses some local gueues for specific purposes related to its operation. You *must* define them before MQSeries can use them.

Application queues: A queue that is used by an application (through the MQI) is referred to as an application queue. This can be a local queue on the queue manager to which an application is linked, or it can be a remote queue that is owned by another queue manager.

Applications can put messages on local or remote queues. However, they can only get messages from a local queue.

Transmission queues: A transmission queue temporarily stores messages that are destined for a remote queue manager. You must define at least one transmission queue for each remote queue manager to which the local queue manager is to send messages directly. For information about the use of transmission queues in distributed queuing, see the MQSeries Intercommunication book.

Dead-letter queues: A dead-letter queue stores messages that cannot be routed to their correct destinations. This occurs when, for example, the destination queue is full. The supplied dead-letter queue is called SYSTEM.DEAD.LETTER.QUEUE. These queues are also referred to as undelivered-message queues on other platforms.

For distributed queuing, you should define a dead-letter queue for each queue manager.

Event queues: MQSeries for VSE/ESA does not support instrumentation events.

Channels

Channels are objects that provide a communication path from one queue manager to another. Channels are used in distributed message queuing to move messages from one queue manager to another. They shield applications from the underlying communications protocols. The queue managers may exist on the same, or different, platforms. For queue managers to communicate with one another, you must define one channel object at the queue manager that is to send messages, and another, complementary one, at the queue manager that is to receive them.

For information on channels and how to use them, see the *MQSeries Intercommunication* book.

Clients and servers

MQSeries for VSE/ESA supports client-server configurations for MQSeries applications, and can act as a server to which all current MQSeries clients can connect.

Note: There is no VSE/ESA client.

An *MQSeries client* is a part of the MQSeries product that is installed on a machine to accept MQI calls from applications and pass them to an *MQI server* machine. There they are processed by a queue manager. Typically, the client and server reside on different machines but they can also exist on the same machine.

An *MQI server* is a queue manager that provides queuing services to one or more clients. For VSE/ESA, there is one MQSeries process for each client connection.

All the MQSeries objects, for example queues, exist only on the queue manager machine, that is, on the MQI server machine. A server can support normal local MQSeries applications as well.

The difference between an MQI server and an ordinary queue manager is that a server has a dedicated communications link with each client. For more information about creating channels for clients and servers, see the *MQSeries Intercommunication* book.

MQSeries applications in a client-server environment

When linked to a server, client MQSeries applications can issue MQI calls in the same way as local applications. The client application issues an MQCONN call to connect to a specified queue manager. Any additional MQI calls that specify the connection handle returned from the connect request are then processed by this queue manager. You must link your applications to the appropriate client libraries. See the MQSeries Application Programming Guide for further information.

MQSeries and CICS

Note to users -

MQSeries for VSE/ESA runs as a CICS task. Consequently, various features of the product are controlled by CICS itself.

These features include security and recovery. If you install MQSeries for VSE/ESA with the new security feature, security will be handled by your External Security Manager (ESM).

MQSeries and CICS

Chapter 2. Installation

This chapter describes the procedure for installing MQSeries for VSE/ESA. It consists of the following sections:

- 1. "Contents of the library tape"
- 2. "Installing MQSeries for VSE/ESA all users" on page 10
- 3. "Procedures for new users" on page 12
- 4. "Starting MQSeries" on page 18
- 5. "MQSeries installation verification test" on page 21
- 6. "Post installation verification test CICS modifications" on page 27
- 7. "Migration procedures for existing users" on page 27

Contents of the library tape

The distribution tape is in standard IBM MSHP format and is in V2 stacked format. The tape may include other IBM products and contains a sublibrary for "PRD2.MQSERIES".

This sublibrary contains:

- Copy books, used by your CICS applications whenever you intend to call the MQSeries Application Programming Interface (API).
- Object decks, called at linkedit time when you are building your own MQSeries applications (autolink).
- Phases, which are all compiled in COBOL for VSE with LE/VSE and linkedited with AMODE(31) and RMODE(ANY).
- Samples having member type Z. Some of these need to be modified for the VSE/POWER JECL statements, as follows:

```
* ** JOB to * $$ JOB

* ** LST to * $$ LST

* ** SLI to * $$ SLI

* ** EOJ to * $$ EOJ
```

The samples are:

```
MQJCONFG.Z Creation of MQSeries configuration file
MQJSETUP.Z Creation of the setup file
MQJQUEUE.Z VSAM cluster definitions for MQSeries queues
MQJMIGR1.Z
               Migration of old configuration file (step 1)
MQJMIGR2.Z
               Migration of old configuration file (step 2)
MQJREORG.Z Batch job to reclaim space of deleted records
MQJUTILY.Z
               Various batch functions
MQJLABEL.Z
               Label definitions for the CICS start-up job
MQJCSD.Z
               Define CICS resources into the CICS CSD
MQCICDCT.Z Entry definitions for CICS DCT
MQCICFCT.Z
               Entry definitions for CICS FCT
```

© Copyright IBM Corp. 1995, 2000

	MQUSERID.Z	Sample assembler to allow a change of user identifier for MCA communications with remote AS/400® systems
 	MQJCSD24.Z	Define CICS resources into the CICS CSD for CICS TS customers.
 	MQBICALL.Z	Sample batch interface program that shows how to write an MQI batch program.
1	MQBISTOP.Z	Sample program to stop the batch interface from a batch partition.
I I	DCHFMT4.Z	Sample data conversion exit program for message data conversion.

Installing MQSeries for VSE/ESA – all users

To install the product, carry out the following procedure:

- 1. Decide the name of the:
 - Target sublibrary

The target sublibrary can be the default supplied, "PRD2.MQSERIES", or a name that you specify.

If you use the supplied default sublibrary, go to step 2 on page 11.

If you specify your own library, you must customize the JCL listed in step 1b.

- VSAM catalog into which the product is to be installed
- a. Create a VSAM user catalog.

You are recommended to use the Interactive Interface Dialogs (II) to create this catalog. In the following examples, the VSAM catalog named MQMCAT is used, and it is assumed that its label is already defined in the disk label area.

b. Allocate a VSE library.

This step is not required if you restore the product into the PRD2 library. However, if you want to install MQSeries in another library, you must create one. You are recommended to use the Interactive Interface dialogs for creating this library, or run the following sample adapted for your environment.

If you adapt this sample you must modify all the other provided samples accordingly, by changing the following fields:

- NAME from VSE.MQMUSR1.LIBRARY to your selected name
- VOLUMES from volid to your volume identifier
- DATA (NAME from VSE.MQMUSR1.LIBRARY.DATA to your selected data name
- CATALOG from catalog.name to your catalog name

```
* $$ JOB JNM=DEFLIB, CLASS=0, DISP=D
// JOB DEFINE MOSeries Library MOMUSR1
// EXEC IDCAMS,SIZE=AUTO
DEFINE CLUSTER (
        NAME (VSE.MQMUSR1.LIBRARY)
        CYLS (3 1)
        SHAREOPTIONS (3)
        RECORDFORMAT (NOCIFORMAT)
        VOLUMES (volid)
        NOREUSE
        NONINDEXED
        TO (99366))
    DATA (NAME (VSE.MQMUSR1.LIBRARY.DATA))
   CATALOG (catalog.name)
/*
/&
* $$ EOJ
```

- 2. Restore the MQSeries sublibrary from the library tape. You can do this by either:
 - a. Using the Interactive Interface Dialogs, as follows:
 - 1) From an administrator ICCF signon, select the "Installation" option.
 - 2) Select "Install Programs V2 format".
 - 3) Select "Prepare for installation".

This presents you with a series of panels and options to identify the tape address and process a job, by scanning the mounted tape and identifying which stacked products are available for installation.

Monitor the VSE console to see when this job has completed. When it has completed, proceed to the step 2a4.

Select "Install Program(s) from Tape".

You are presented with a list of products available from the install tape and suggested install sublibraries. You can select either the default install library, "PRD2.MQSERIES", or the name of the customized library you created in Step 1 on page 10.

5) Select option 1 to proceed with the installation and press function key five (PF5) to create a job to be submitted.

or

b. Customizing and processing the following JCL, using the library name from step 1 on page 10.

```
* $$ JOB JNM=MQMTAPE,CLASS=0,DISP=D
// JOB MQMTAPE Restore MQSeries from tape
// ASSGN SYS006,cuu
// MTC REW,SYS006
// EXEC MSHP,SIZE=1M
INSTALL PRODUCT FROMTAPE ID='MQSeries..2.1.1' -
PROD INTO=lib.sublib
/*
/&
* $$ E0J
```

Where:

Is the tape drive address cuu

lib.sublib Is the sublibrary into which the product is to be installed, for

example, PRD2.MQSERIES

Installation checkpoint (MQSeries installation)

You should now have correctly installed the MQSeries sublibrary. This can be verified using a VSE Librarian job to inspect the contents of the library.

The MQSeries phases, objects, and sample jobs are visible.

Note: If the MQSeries product has not installed correctly, check through the preceding instructions to ensure that they all completed correctly.

If you are a new user, see "Procedures for new users." If you are migrating to MQSeries for VSE/ESA V2.1.1 from an earlier release, see "Migration procedures for existing users" on page 27.

Procedures for new users

The following steps describe how to

- Allocate and initialize the required MQSeries files
- Customize your CICS system to utilize the MQSeries facilities

The samples for the following jobs can be found in the installation library you selected, or "PRD2.MQSERIES".

Allocate and initialize the required MQSeries files

You must now run the jobs to:

- Create the setup file
- · Create the MQSeries configuration file
- Create cluster definitions for MQSeries gueues

Note to users

The sample JCL jobs must be modified and customized to refer to your own volume identifiers and catalog names.

This should be done by your VSE systems programmer.

MQJSETUP.Z

Allocate a VSAM ESDS, MQFSSET, which is needed to populate the MQSeries configuration file with text and help messages at initialization time.

Note: Review the section "Installing security" on page 13 before running this sample JCL.

MQJCONFG.Z

Allocates the MQSeries (CICS) subsystem configuration file. For this VSAM KSDS file, each record is a fixed length of approximately 2 KB.

To estimate the space you require, allocate one record, consisting of one cylinder for normal operation, for each MQSeries channel and gueue.

MQJQUEUE.Z

Allocates and initializes the MQSeries message queue files. For these VSAM KSDS files, each record is of varying length, depending upon the size of the user data area. A message queue file is required for each queue defined to the MQSeries (CICS) subsystem.

To estimate the space required for each message queue, use the following guidelines:

- Each message queue file contains one header record for each local queue.
- One record is written for each user message.
- Each record is of variable length and consists of a header of 740 bytes plus the actual variable-length user data area.
- This job allocates the following system queue files:

```
MQSERIES.MQFERR – Dead letter queue file
MQSERIES.MQFLOG - Error log queue file
MQSERIES.MQFMON - Monitor queue file
MQSERIES.MQFREOR – Automatic VSAM reorganization file
```

The following files are sample definitions for user message queues:

```
MQSERIES.MQFI001
MQSERIES.MQFO001
MQSERIES.MQFI002
MQSERIES.MQF0002
MQSERIES.MQFI003
MQSERIES.MQFO003
```

You are strongly recommended to define one local queue in each physical file. If you intend to use the automatic VSAM reorganization feature with a queue, that queue must be the only queue in a physical VSAM file.

Installing security

You can protect your MQSeries subsystem from unauthorized access by installing the new security feature available with MQSeries for VSE/ESA 2.1.1. For full details on the security feature, refer to Chapter 8, "Security" on page 121.

Before installing security, ensure that your environment includes the following prerequisite systems:

- VSE/ESA 2.4 or above.
- CICS TS 1.1 or above.
- External Security Manager (see below).

You must have an External Security Manager (ESM) that supports the SAF RACROUTE interface. MQSeries for VSE/ESA is not dependent on any specific ESM; however, your ESM should recognize and support standard RACROUTE macro calls. For more information, contact your ESM vendor.

If you have the correct prerequisites and intend to install MQSeries for VSE/ESA security for your queue manager, you must copy and edit the SYSIN.Z installation

New user procedures

file, available in the MQSeries installation library PRD2.MQSERIES. You must also change the MQJSETUP.Z sample JCL file that processes the SYSIN.Z file.

The SYSIN.Z file contains installation and configuration parameters that generally should not be changed. However, the file also contains switches for security, which are set off by default and need to be set on to activate security.

To activate the security feature, proceed as follows:

1. Make a copy of your SYSIN.Z file.

The file resides in your installation library (default PRD2.MQSERIES). When making the copy, note down the target file and sublibrary names for later use. It is important that you edit the security switches in the copy rather than the original to ensure that the settings are not overwritten by subsequent maintenance operations.

- 2. Edit the SYSIN.Z file settings:
 - a. Search for keyword QMDEF. This is positioned ahead of a list of queue manager definition defaults which, with the exception of the security defaults, can be changed once your system is installed and configured. The security defaults can only be changed by reinstallation.
 - b. Locate the default parameter QM-STATUS-SECURITY. The default value for this parameter is DISABLED. To activate security, change the setting to ENABLED and save the file.

You will also notice a default parameter for security audit. This is not implemented in MQSeries for VSE/ESA 2.1.1. It is reserved for future product extensions.

3. Update the MQJSETUP.Z sample JCL.

The MQJSETUP.Z file defines a VSAM ESDS and imports the contents of the SYSIN.Z file. You must change the * \$\$ SLI card in MQJSETUP.Z to identify your SYSIN.Z copy as follows:

Change:

* \$\$ SLI MEM=SYSIN.Z,S=PRD2.MQSERIES

To:

* \$\$ SLI MEM=sysin.copy,S=your.lib

Once you have made these changes, you can run the MQJSETUP.Z sample JCL to import the contents of the SYSIN.Z file into a VSAM ESDS. The ESDS is processed by installation transaction MQSU to build your starting MQSeries subsystem configuration. See "Starting MQSeries" on page 18. Security installation is not complete until you run the MQSU transaction.

Changing the MQER TDQ definition

Security installation may also require changes to the MQER transient data queue (TDQ) definition of MQSeries for VSE/ESA. The default definition for this TDQ is shipped in file MQCICDCT.Z (see "Preparing CICS for MQSeries" on page 16).

The MQER TDQ definition requires a trigger transaction to be fired every time an entry is written to the TDQ. The transaction that is started is also called MQER.

With CICS TS, this transaction will run as the CICS default user (DFLTUSER) unless the DCT definition identifies a USERID.

For security purposes, the user identified with the MQER transaction must have MQSeries CONNECT authority and UPDATE authority to the SYSTEM.LOG queue. Therefore, you must decide whether to grant these privileges to the CICS default user, or to a special user. For security purposes, we recommended that you identify a special user to run the MQER transaction.

If you intend to grant the appropriate authority to the CICS default user, you do not need to change the MQCICDCT.Z sample file. However, if you intend to identify a special user to run the MQER transaction, you need to perform the following:

- 1. Create a user with your ESM.
- 2. Grant CONNECT and UPDATE authority to the user. For details on granting security access to users, refer to Chapter 8, "Security" on page 121.
- 3. Copy the MQCICDCT.Z file. We recommend that you copy the MQCICDCT.Z file rather than directly edit the base file. The MQCICDCT.Z file is a source fragment that should be included in the DCT source file for your CICS system.
- 4. Change the MQER TDQ definition in MQCICDCT.Z as follows:

Change:

```
MQER DFHDCT TYPE=INTRA,
RSL=PUBLIC,
DESTID=MQER,
DESTFAC=FILE,
TRANSID=MQER,
TRIGLEV=1
```

To:

```
MQER DFHDCT TYPE=INTRA,
RSL=PUBLIC,
DESTID=MQER,
DESTFAC=FILE,
USERID=youruser,
TRANSID=MQER,
TRIGLEV=1
```

5. Rebuild your DCT phase. Your CICS system programmer can use the MQCICDCT.Z source fragment to do this.

Other considerations for installing security

Other installation steps involve:

- Activation of security classes.
- 2. Creation of ESM resources.
- Creation of users.
 - 4. Assignment of resource permissions to users.

Each of these is covered in detail in Chapter 8, "Security" on page 121.

Preparing CICS for MQSeries

Various CICS tables and definitions must be created and customized for use by the MQSeries subsystem.

You must define the following:

- · CICS resources into the CICS CSD
- Entry definitions for the CICS Destination Control Table
- Entry definitions for the CICS File Control Table

The definitions should be reviewed by your CICS systems programmer.

Use the samples (see Appendix E, "Sample programs" on page 173) provided with the product. See Appendix B, "CICS control table definitions" on page 135 for further information.

To help you install the PCT and PPT CICS definitions, the sample MQJCSD.Z is provided. MQJCSD.Z automatically defines the MQSeries entries required into the CICS Definition Data Set (without using migrated CICS, DFHPPT and DFHPCT tables).

You may need to modify this sample to fit your own environment, because all entries are defined in group "MQM", which is then added to the VSELIST list.

MQJCSD.Z - Define CICS resources into the CICS CSD

Sample code that can be used to create CICS-specific PCT and PPT definitions, which are required by the MQSeries subsystem.

MQJCSD24.Z - Define CICS resources for CICS TS

Sample JCL that can be used to create PCT, PPT, and FCT definitions specific to CICS TS that are required by the MQSeries subsystem.

MQCICFCT.Z – File Control Table (FCT)

The sample code provided can be used for creating CICS definitions for the MQSeries configuration and sample queue files. These definitions may require changing to your site's specific requirements.

Note: If you install under CICS TS, you do not need to create your File Control Table (FCT) definitions with this sample. File definitions are provided in the MQJCSD24.Z sample JCL file.

MQCICDCT.Z – Destination Control Table (DCT)

The MQSeries product requires intrapartition transient data queues (TDQ), CSMT and MQER, for the processing of log messages. This sample provides a suitable definition for MQER.

Note: If you install the new security feature, you may need to make special changes to the MQER transient data queue definition. See "Installing security" on page 13 for more details.

Modify CICS start-up deck

For CICS applications to use the MQSeries facilities, you must inform CICS of the MQSeries configuration and workfiles, and the location of the MQSeries for VSE/ESA phases as follows:

 Add the label definitions for the CICS start-up job (MQJLABEL.Z) to your CICS start-up deck, or to the standard label procedures. It contains information about the datasets that MQSeries for VSE/ESA uses.

Note to users

This file **must** be modified and customized to refer to the correct volume identifiers and catalog names.

This should be done by your VSE systems programmer.

- Add the MQSeries for VSE/ESA subsystem install library defined in "Installing MQSeries for VSE/ESA – all users" on page 10 (default name "PRD2.MQSERIES") to the LIBDEF control statement in your CICS startup deck.
- If you are using TCP/IP for queue manager to queue manager or client connections, you must also ensure the PRD1.BASE (TCP/IP base library) is concatenated ahead of the PRD2.SCEEBASE (LE base library). This will ensure that the TCP/IP runtime is correctly referenced.

For example:

```
// LIBDEF *,SEARCH=(PRD2.MQSERIES, *
PRD2.CONFIG, *
PRD1.BASE, *
PRD2.SCEECICS, *
PRD2.SCEEBASE, *
```

Recovery and restart

Although MQSeries uses its own recovery and restart logic, it also uses standard CICS file management. It is important, therefore, that you define all the MQSeries VSAM clusters in the DFHFCT with the LOG parameter set to YES. In addition, ensure that the CICS logging facility is activated with JCT = xx or YES in your DFHSIT.

If you do not fulfil the above conditions, unpredictable results can occur. For example, loss of messages or inaccurate values for message sequence numbers may occur.

CICS journal control table

The CICS journal control table (JCT) can be affected by the queue definitions. If a physical record is larger than the buffer size specified in the JCT, a CICS task abend of "AFCL" occurs.

The provided sample FCT queue definitions specify a maximum record length of 4089 bytes. If large records are written, you should set the BUFSIZE parameter of the CICS DFHJCT to a different value; a BUFSIZE value of 4200 is usually sufficient.

For further information, see the CICS/VSE Resource Definition (Macro) manual.

This is reflected in either the MQSeries System Log or the CSMT TD queue when an MQPUT call is processed trying to perform this function.

Uppercase translation

Queue manager, queue and channel names are case sensitive on MQSeries systems. If MQSeries for VSE/ESA sends messages to other MQSeries systems, you must specify UCTRAN = TRANID or UCTRAN = NO in your CICS terminal definitions.

If you do not do this, the names you enter into the MQSeries panels are translated into uppercase, and they may not match the actual names on the target MQSeries system.

Installation checkpoint (CICS)

You have now set up the CICS system, and it is ready to be restarted to update the system configuration and utilize the MQSeries subsystem.

Note: If the CICS system has not been updated correctly, check through the preceding instructions to ensure that they all completed correctly.

Starting MQSeries

When you have restarted the CICS system, you need to initialize and populate the MQSeries for VSE/ESA configuration file before you can use the MQSeries subsystem.

You do this with the MQSU transaction. However, you are strongly recommended to ensure that all the MQSeries for VSE/ESA subsystem files are available for access by CICS before running this job.

You do this by issuing the CICS transaction:

CEMT INQUIRE FILE (MQF*)

All of the MQSeries for VSE/ESA files defined in "Allocate and initialize the required MQSeries files" on page 12 should be visible, and you should be able to open, close, enable, and disable the files.

If you cannot access these files, refer to your CICS systems programmer and review the steps in "Preparing CICS for MQSeries" on page 16.

If the files are accessible, issue the transaction MQSU. This completes with the message "MQSU - MQSeries Install Completed".

Note that you need only run the MQSU transaction once whenever you install MQSeries for VSE/ESA. This rule applies to initial installations of the product, as well as subsequent installations.

MQSeries initialization

Before you initialize your MQSeries for VSE/ESA system, if you decide to install the security feature, you must carry out a basic security implementation first. For details of how to implement security, refer to Chapter 8, "Security" on page 121.

If you have already implemented security, or you do not wish to install the security feature, you can now initialize your MQSeries for VSE/ESA subsystem as follows:

1. Set up the MQSeries for VSE/ESA environment.

Issue MQSE (Setup Environment).

The response "MQSE:MQSeries environment setup completed" is displayed, after approximately one minute.

2. Specify the queue manager name.

There can be only one queue manager on each MQSeries for VSE/ESA system and each MQSeries system should have a unique queue manager name. The name is specified using the MQMT System Administration transaction, as follows:

- a. Enter the transaction code MQMT on a CICS terminal.
- b. Select option 1 for the "Configuration" menu.
- c. Select option 1 for the "Global System Definition" update screen.

```
06/20/2000
                       IBM MQSeries for VSE/ESA Version 2.1.1
                                                                               IYBPZS01
                              Global System Definition
 08:30:48
                                                                               MQ51
 MOMMSYS
                             Queue Manager Information
                                                                               SFC1
 Queue Manager . . . . . : VSE.QMI
Description Line 1. . . . : MQSeries for VSE/ESA V2.1.1
  Description Line 2. . . .:
                            Queue System Values
  Maximum Number of Tasks . .: 00000100
                                                  System Wait Interval: 00000005
                                             Max. Recovery Tasks : 0000
Allow Internal Dump : Y
  Maximum Concurrent Queues .: 00000100
  Allow TDQ Write on Errors : Y CSMT
                         Queue Maximum Values
 Maximum Q Depth . . . . : 01000000
Maximum Message Size . . : 00002048
Maximum Single Q Access . . : 00000100
                                                  Maximum Global Locks.: 00000100
                                                  Maximum Local Locks .: 00000100
                                                  Checkpoint Threshold: 1000
                           Global QUEUE /File Names
  Local Code Page . . : 01047
                                                  TCP/IP Listener Port: 01414
  Configuration File. : MQFCNFG
                                                  Licensed Clients . .: 00000
 LOG Queue Name. . : SYSTEM.LOG
Dead Letter Name. . : SYSTEM.DEAD.LETTER.QUEUE
  Monitor Queue Name. : SYSTEM.MONITOR
Requested record displayed.
 PF2 = Main Config PF3 = Quit PF4/ENTER = Read
                                                                    PF6 = Update
```

Figure 1. Default screen

- d. Change the "Queue Manager" field to the name that you are giving to your local queue manager.
- e. Press function key six (PF6) to update the configuration.
- f. Press function key three (PF3) to quit the screen.

You can leave the other fields unchanged.

3. Define a local queue.

You must define some local queues to test the operation of the MQSeries for VSE/ESA subsystem. This task is also carried out by using the MQMT transaction.

The following definitions allow the installation verification program, TST2, to send messages to ANYQ.

Carry out the following procedure:

Type MQMT at the system prompt.

- b. Type 1 on the main menu to select Configuration.
- c. Type 2 on the Configuration menu to select queue definitions. The "Queue Main Options" screen appears.
- d. Complete the following fields:
 - Object Type L
 - Object Name ANYQ
- e. Press PF5 (Add) to display the "Local Queue Definition" screen.
- f. Press PF5 (Add) to display the "Queue Extended Definition" screen and change the default values in the following fields:
 - Usage mode N (Normal)
 - Physical File Name MQFI001 (file name from FCT)
 - Maximum Q Depth 00000100
 - Maximum Message Length 00002048
- g. Press PF5 (Add) to save the changes.
- h. Press PF2 (Options) to return to the Queue Main Options Screen.
- i. Press PF9 (List) to display a selection screen.
- j. On the selection screen, use the cursor keys to select the queue. Press any character key followed by the Enter key.

A screen displays the queue parameters that you have entered. Check that the correct data has been entered.

- Initialize the MQSeries for VSE/ESA queue manager. There are two ways of doing this. Either:
 - a. Type MQIT on a CICS terminal.

The response "MQIT: No channel definitions. Initialization completed" is displayed when the process has completed. This is normal.

or

- b. Use the MQSeries for VSE/ESA System Administration transaction (MQMT), as follows:
 - Issue MQMT to display the main menu panel of MQSeries Administration.
 - 2) Select 2 Operation.
 - 3) Select 4 Initialization/Shutdown.
 - 4) Type I in the function field and press function key six (PF6).

Note: If you carry out the initialization before you perform system setup, you receive the message MQ900000:MQSERIES VSE ENVIRONMENT NOT INITIALIZED.

In the future, you can combine Step 1 on page 18 and Step 4 by issuing MQSE with the parameter I to perform the initialization step, as follows:

MQSE I

The response "MQSE:MQSeries environment setup and initialized" is displayed when the process has completed.

Defining the SYSTEM.LOG queue

When you have completed the steps listed in "MQSeries initialization" on page 18, the queue manager is active and you can verify this by typing MQMT on a CICS console, to display Figure 2.

```
06/20/2000
                                                                      TYBP7S01
                  IBM MQSeries for VSE/ESA Version 2.1.1
09:31:48
                   *** Configuration Main Menu ***
                                                                      MQ51
MQMMCFG
                                                                      SFC1
                           SYSTEM IS ACTIVE
                          Maintenance Options :
                              1. Global System Definition
                              2. Queue Definitions
                              3. Channel Definitions
                              4. Code Page Definitions
                          Display Options
                              5. Global System Definition
                              6. Queue Definitions
                              7. Channel Definitions
                              8. Code Page Definitions
                      Option:
Please enter one of the options listed.
   5686-A06 (C) Copyright IBM Corp. 1998, 2000. All Rights Reserved.
                          PF2 = Main Menu
ENTER = Process
                                                      PF3 = Ouit
```

Figure 2. Configuration main menu

Ensure that the "SYSTEM HAS BEEN SHUTDOWN" message is displayed.

The MQSeries for VSE/ESA subsystem records log messages to a standard MQSeries queue with the name "SYSTEM.LOG". This queue needs to be defined to the system, as with any other queue.

To do this, follow the instructions listed in Step 3 on page 19 and set the:

- · Queue name to "SYSTEM.LOG"
- Physical file name to "MQFLOG"

MQSeries installation verification test

The MQSeries subsystem is now ready for the installation verification procedures.

Stop the MQSeries subsystem, using either the MQST transaction, or the Operations Shutdown menu – MQMT option 2.4, and then reinitialize the MQSeries subsystem (see "MQSeries initialization" on page 18).

To carry out the installation verification test you need:

- One local queue
- The sample transaction TST2
- · The program TTPTST2 provided with the product
- · Access to two terminals

Local queue verification test

The local queue verification test consists of five steps:

- 1. Initialize the MQSeries runtime environment.
- 2. Use the test program TTPTST2 to send a number of messages.
- 3. Use MQMT to verify that these messages are on the queue.
- 4. Use the test program TTPTST2 to read the messages.
- 5. Use MQMT to verify that the messages have been delivered.

Step 1 (initializing the MQSeries runtime environment) has already been performed. You only need to test the ability to send and receive messages, as follows:

1. On one terminal, issue the transaction code TST2. This invokes the MQSeries for VSE/ESA test program TTPTST2 and produces the screen in Figure 3.

```
TST2 is a test facility for SENDING / RECEIVING messages
The format of command is as follows:
NOTE a single space or comma separates the params)
 XXXX 4-character function code, pad with trailing blank
                   HELP - DISPLAY THIS HELP TEXT
                   PUT - MQPUT MESSAGES
PUT1 - MQPUT1 MESSAGES
                   PUTR - MQPUT W/ REPLY MESSAGE
                   GET - MQGET MESSAGES
                   GETD - MOGET W/ BROWSE & DELETE
                   BOTH - MQPUT FOLLOWED BY MQGET
                   INQ - INQ ABOUT QUEUE (no count NN)
      2-digit number with leading zero (01 TO 99)
 QQQQ A 48-character field giving the name of a queue.
 An additional prompt will ask for the name of the reply queue for PUTR option.
```

Figure 3. TTPTST2 screen

2. On a second terminal, start MQMT and use option 3.1 to monitor queue operations. This displays the screen in Figure 4 on page 23.

```
06/21/2000
                     IBM MQSeries for VSE/ESA Version 2.1.1
                                                                   MQ21CICS
10:20:18
                          Monitor Queues
                                                                   CICS
MQMMMOQ
                                                                   B001
                          QUEUING SYSTEM IS ACTIVE
QUEUE
                             FILE
                                     T INBOUND OUTBOUND
                                                                LR
                                                                       QDepth
ANYQ
                             MQFI001 N IDLE
                                                IDLE
SYSTEM.LOG
                             MQF0001 N IDLE
                                                IDLE
Information displayed.
   ENTER = Refresh
                        PF2 = Main Monitor
   PF7 = Back PF8 = Forward PF9 = All PF10 = Detail
```

Figure 4. Monitor queues screen

3. On the first terminal, issue:

```
TST2 PUT 10 ANYQ
```

Note: If you type TST2 without parameters, the HELP screen for using TTPTST2 is displayed.

4. TTPTST2 sends the specified messages addressed to ANYQ.

You receive the following message on successful completion of the transaction:

```
FULL CYCLE HAS BEEN PERFORMED SUCCESSFULLY
QUEUE USED - ANYQ
NUMBER OF MESSAGES PROCESSED - 10
TOTAL SECONDS ...... - hh:mm:ss
```

where:

- 10 is the number of messages you specified (nn).
- hh:mm:ss is the time taken to process nn messages.
- 5. Return to the terminal running the MQMT Monitor Queue process.
- 6. Press the Enter key on this terminal.

The QDEPTH column for queue ANYQ now equals 10. This is the value specified for nn in Step 4.

7. Messages on an MQSeries for VSE/ESA queue can be displayed at any time using the MQMT Browse Queue facility (MQMT option 4). Select this option, enter the queue name in the "Object" field, and press the Enter key.

This displays the screen in Figure 5 on page 24.

```
06/21/2000
                        IBM MQSeries for VSE/ESA Version 2.1.1
                                                                                     MQ21CICS
10:19:19
                                 Browse Queue Records
                                                                                     CICS
MQMDISP
                                   SYSTEM IS ACTIVE
                                                                                     B001
    Object Name: ANYQ
    QSN Number : 00000001
                                      IR-
                                                                     10, DD-MQFI001
                                                     0, LW-
                          Queue Data Record
Record Status : Written.
                                      PUT date/time : 20000509102430
                                       GET date/time :
Message Size : 00000200
Queue line.
THIS IS A MESSAGE TEXT
Information displayed.
 5686-A06 (C) Copyright IBM Corp. 1998, 2000. All Rights Reserved.

ENTER = Process PF2 = Main Menu PF3 = Quit PF4 = Next PF5 = Prior

PF7 = Up PF8 = Down PF9=Hex/Char PF10=Txt/Head
```

Figure 5. Browse Queue Records screen - status written

The queue can then be browsed forwards and backwards using function keys four and five (PF4 and PF5).

Note that in this example, the "Record Status" field is Written. This indicates that the message has been placed on the queue but not retrieved.

- 8. Move to the other terminal.
- 9. At the CICS prompt, type:

```
TST2 GETD 10 ANYQ
```

Note: If you type TST2 without parameters, the HELP screen for using TTPTST2 is displayed.

10. TTPTST2 reads the specified messages from ANYQ.

You receive the following message on successful completion of the transaction:

```
FULL CYCLE HAS BEEN PERFORMED SUCCESSFULLY
QUEUE USED - ANYQ
NUMBER OF MESSAGES PROCESSED - 10
TOTAL SECONDS ...... - hh:mm:ss
```

where:

- 10 is the number of messages you specified (nn).
- hh:mm:ss is the time taken to process nn messages.
- 11. Return to the terminal, running the MQMT Monitor Queue process.
- 12. Press the Enter key. The Monitor Queue screen still displays ANYQ as the only defined queue.

Notes:

- a. The QDEPTH number, representing the number of messages on the queue, has decreased to zero.
- b. The total number of messages read from the queue (LR) has increased by the number you read using TTPTST2.
- 13. Use the MQMT Browse facility to view ANYQ. The "Record Status" field has changed to Deleted, and the "GET date/time" field is now completed.

This indicates that the record has now been retrieved by an application. In this case the test transaction TST2 was used with parameters "TST2 GETD 5 ANYQ".

```
06/21/2000
                        IBM MQSeries for VSE/ESA Version 2.1.1
                                                                                      M021CICS
                                                                                      CICS
10:19:19
                                 Browse Queue Records
MQMDISP
                                   SYSTEM IS ACTIVE
                                                                                      B<sub>0</sub>01
    Object Name: ANYQ
    QSN Number : 00000001
                                       LR-
                                                                     10, DD-MQFI001
                                                     5, LW-
                          Queue Data Record
Record Status : Deleted
                                      PUT date/time : 20000509102430
Message Size : 00000200
                                       GET date/time : 20000509102825
Queue line.
THIS IS A MESSAGE TEXT
Information displayed.
 5686-A06 (C) Copyright IBM Corp. 1998, 2000. All Rights Reserved. ENTER = Process PF2 = Main Menu PF3 = Quit PF4 = Next PF5 = PF7 = Up PF8 = Down PF9=Hex/Char PF10=Txt/Head
 PF7 = Up
```

Figure 6. Browse Queue Records screen - status deleted

Note that MQSeries for VSE/ESA differs from many other MQSeries platforms, in that when a message is retrieved from a queue it is logically deleted but not physically deleted. The messages are merely flagged as "Deleted".

As a consequence of this technique of flagging messages as "written" and "deleted", messages can have their logical state changed, and where necessary, reprocessed.

You can do this using MQMT option 2.5. However, you are advised to carry out this procedure only when you are familiar with the MQSeries for VSE/ESA system.

You have now completed a local installation verification test demonstrating that two applications can send and receive messages through an MQSeries queue.

Remote queue verification test

In order to expand this test to include a remote link, you must carry out the following steps:

- Using the appropriate manufacturer's directions, install the prerequisite hardware and software required to support the selected transport protocol (SNA LU6.2 or TCP/IP).
- 2. Define the MQSeries channels that you require. See "Channel definitions" on page 63, and coordinate this task with the remote system administrator.
- 3. Configure the transmission queues and remote queues required by MQSeries to communicate over the channel see "Channel definitions" on page 63.

In order for new queue definitions and channels to take effect at run time, you must shut down MQSeries by:

- 1. Closing the channels.
- 2. Stopping the queues.
- 3. Shutting down MQSeries for VSE/ESA.

You must then reinitialize MQSeries as described in "MQSeries initialization" on page 18.

You have now installed and locally verified MQSeries and you can use the administrative programs and the MQI libraries.

However, before your user applications can effectively use the system for message transmission, you must fully configure the system with your queue definitions.

This last step is the most important part of the installation. The requirements are detailed in:

- Chapter 3, "Configuring network communications" on page 31, which provides the configuration guidelines.
- Chapter 4, "System operation" on page 45, which describes the MQSeries system administration screens used in the configuration.

Installation checkpoint (installation verification test)

You can now:

- · Define local queues.
- · Start and stop the queue manager.
- · Browse queues using MQMT.
- Monitor the status of queues.
- Run simple MQSeries programs that use local queues.

Note: If the installation verification test has not completed, check through the preceding instructions.

Post installation verification test CICS modifications

The MQSeries for VSE/ESA subsystem can be started and stopped automatically as part of the normal CICS startup and shutdown procedures. You do this by adding appropriate entries to the CICS Initialization and Shutdown parameters.

Note to users

You **must** not carry out these steps until you have installed MQSeries for VSE/ESA.

CICS Program List Table Post Initialization (PLTPI)

The MQSeries subsystem requires initialization before applications can start using the queue manager. These steps set up the MQSeries environment and initialize the MQSeries resources.

To start MQSeries automatically, you can add the following programs to the CICS initialization PLT (PLTPI) list:

MQPSENV Set up the MQSeries environment.

MQPSTART Initialize the resources.

For example:

DFHPLT TYPE=ENTRY, PROGRAM=MQPSENV DFHPLT TYPE=ENTRY, PROGRAM=MQPSTART

Other methods are given in "MQSeries initialization" on page 18.

CICS Program List Table Shut Down (PLTSD)

The MQSeries subsystem should be shutdown correctly before shutting down CICS. This can be done:

- · Manually, using transaction MQST
- Automatically, by placing the MQSeries program MQPSTOP in the CICS shutdown PLT before the DFHDELIM statement

For example:

DFHPLT TYPE=ENTRY, PROGRAM=MQPSTOP

This ensures that MQSeries ends during the first phase of CICS shutdown.

Migration procedures for existing users

You are strongly recommended to review the section "Installing MQSeries for VSE/ESA – all users" on page 10 before proceeding with the instructions in this section.

Conveniently, migration from MQSeries for VSE/ESA 2.1.0 to 2.1.1 does not require the deletion and recreation of your VSAM datasets. This means your existing files can be used with their existing data. The only exception to this is the MQSeries configuration file.

To carry out the migration, follow the procedure under "Installing MQSeries for VSE/ESA – all users" on page 10 with the following modifications:

Do not run sample job MQJCONFG.Z.

Running MCJCONFG.Z will delete and redefine your MQSeries configuration file, which contains, among other things, your application queue definitions.

Instead, the execution of the MQJSETUP.Z job and transaction MQSU will ensure your configuration is upgraded correctly to 2.1.1. MQJSETUP.Z and MQSU are standard steps during installation.

2. Do not run sample job MQJQUEUE.Z.

The MQJQUEUE.Z job deletes and redefines your MQ VSAM datasets. You must not run this job if you want to keep your existing queue data.

You should edit the MQJQUEUE.Z file to remove all the IDCAMS DELETE and DEFINE statements, except the DELETE and DEFINE statements for file MQSERIES.MQFREOR. This is a new VSAM file that must exist if you intend to use the automatic VSAM reorganization feature. (We recommend that you create this dataset regardless of whether you plan to use the reorganization feature.)

The cut down version of MQJQUEUE.Z should retain the following IDCAMS instructions:

```
DELETE (MQSERIES.MQFREOR) CL NOERASE PURGE
CATALOG(?cat?)

SET MAXCC = 0

DEF CLUSTER(NAME(MQSERIES.MQFREOR)
FILE(MQFREOR)
VOL(?volid?)
RECORDS (300 100)
RECORDSIZE (200 4089)
INDEXED
KEYS(56 0)
SHR(2))
DATA (NAME (MQSERIES.MQFREOR.DATA) CISZ(4096))
INDEX (NAME (MQSERIES.MQFREOR.INDEX) CISZ(1024))
CATALOG(?cat?)
```

Create a copy of MQJQUEUE.Z, make these changes, and submit the job.

3. Upgrade your CICS startup deck.

Your CICS startup deck uses the contents of sample file MQJLABEL.Z, which provides DLBLs and EXTENTS for your VSAM datasets. Since these have not changed, you should use the DLBLs and EXTENTs from your 2.1.0 system in the startup for your 2.1.1 CICS system.

You will need to add the following:

```
// DLBL MQFREOR,'MQSERIES.MQFREOR',0,VSAM,CAT=?cat-name?
// EXTENT ,?volid?
```

These DLBL and EXTENT statements are required for a new file used by the automatic VSAM reorganization feature.

4. Reset your queue manager definition.

When you run the MQSU transaction as part of your normal installation, your queue manager definition will be reset to installation default values. This is unavoidable.

To restore your queue manager settings, you can use the system administration transaction (MQMT) to manually reset your system parameters. Your queue manager settings can be modified from MQMT option 1.1.

When, after completing the full installation process with the above modifications, you start MQSeries for VSE/ESA 2.1.1, you should see your existing queues with their previous data, and your existing channel definitions. This completes the migration process.

Note: If the migration has not completed correctly, check through the preceding instructions.

Migration procedures

Chapter 3. Configuring network communications

This chapter describes the steps you perform to configure MQSeries to run on the CICS system and communicate with other MQSeries systems. The chapter assumes that your chosen communications software has been installed and correctly configured on your system.

For ACF/VTAM®, using MQSeries should not require any changes to the:

- VTAM® parameters
- · Definition of CICS systems to VTAM

However, you must define all the LUs that are involved.

For TCP/IP, using MQSeries with the TCP/IP communications protocol requires the installation of TCP/IP for VSE/ESA V1.3 or later.

TCP/IP is shipped as part of the VSE/ESA base product in library PRD1.BASE, and simply requires that you install a product key together with your customer information. For further details refer to the *TCP/IP for VSE/ESA User's Guide*.

MQSeries for VSE/ESA does not have any special TCP/IP installation or configuration requirements.

Note: If TCP/IP is to be used as a transport protocol, the TCP/IP phase library must be added to the LIBDEF statement in the CICS startup JCL before the SCEEBASE library.

This is because SCEEBASE contains a TCP/IP phase stub that handles TCP/IP API calls when TCP/IP is not installed.

This chapter describes how to configure:

- · The gueue manager
- Queues
- Channels

MQSeries system definitions required

The local MQSeries for VSE/ESA system has to be informed about remote MQSeries systems with which it will communicate. MQSeries has to be defined to:

- MQSeries on CICS (in the network specific parts of the channel definition)
- · CICS itself, in one of the following ways:
 - In a TERMINAL definition
 - In CONNECTION/SESSION definitions
 - Through the CICS AUTOINSTALL facility
- VTAM (either predefined, or by VTAM dynamic resource definition), if you are using SNA LU6.2.

© Copyright IBM Corp. 1995, 2000 **31**

Definitions in CICS

If the CICS end of an MQSeries channel is to initiate the channel connection (that is, the CICS channel-endpoint is a sender), CICS performs an EXEC CICS ALLOCATE. However, this succeeds only if CICS is:

- A contention winner
- Already bound
- · Not already allocated

If CICS has no definition of the resource, CICS is incapable of formulating a request to VTAM for session establishment. In these circumstances, CICS AUTOINSTALL is inappropriate - autoinstall is for incoming session establishment requests, not for outgoing ones.

Therefore, for sender channel-endpoints on VSE, a definition of the remote system is required at the CICS level.

If the remote system, at the network level, is capable of supporting parallel sessions (for example, it has independent LU6.2 capability, or it is another CICS system) and, you intend to configure several channels between the two systems, you should use CONNECTION and SESSIONS definitions.

Typical definitions, using the CICS Resource Definition Online (RDO) transaction. CEDA, are shown in Figure 7.

```
DEFINE GROUP(<group name 1>)
CONNECTION(<remote conn>)
NETNAME(<remote luname>)
ACCESSMETHOD (VTAM)
PROTOCOL (APPC)
SINGLESESS (NO)
DEFINE GROUP(<group name 1>)
SESSIONS(<sess name>)
CONN(<remote conn>)
MODE(<logmode 1>)
MAXIMUM(<max sessions>,<max CICS contention winners>)
INSTALL GROUP(<group name 1>)
ADD GROUP(<group name 1>) LIST(<start-up list>) {AFTER(<group name>)}
```

Figure 7. Definitions in CICS using RDO for parallel session partner LU

If the remote LU is capable of only one session, then it may be defined to CICS as either a single-session connection definition or as a terminal definition (Figure 9 on page 33).

```
DEFINE GROUP(<group name 2>)
CONNECTION(<remote conn>)
NETNAME(<remote luname>)
ACCESSMETHOD (VTAM)
PROTOCOL (APPC)
SINGLESESS (YES)
DEFINE GROUP (<group name 2>)
SESSIONS(<sess name>)
CONN(<remote conn>)
MODE (< logmode 2>)
MAXIMUM(1,1)
INSTALL GROUP(<group name 2>)
ADD GROUP(<group name 2>) LIST(<start-up list>) {AFTER(<group name>)}
Figure 8. Definitions in CICS for single-session capable partner LU
DEFINE GROUP(<group name 3>)
TERMINAL(<remote conn>)
NETNAME(<remote luname>)
TYPETERM(DFHLU62T)
MODENAME(<logmode 2>)
INSTALL GROUP(<group name 3>)
ADD GROUP(<group name 3>) LIST(<start-up list>) {AFTER(<group name>)}
```

Figure 9. Definitions in CICS singles-session capable LU

The CICS supplied typeterm definition, DFHLU62T, provides a suitable terminal type definition. It exists in group DFHTYPE, which should be installed on your system.

Sample definitions for CICS tables can be found in the sublibrary PRD2.MQSERIES. However, other definitions are specific to your environment and you have to create them manually using the CEDA transaction, or DEFINE commands if using the DFHCSDUP batch program.

The definitions consist of a:

- Connection definition see "Connection definition"
- Session definition see "Session definition" on page 34

Connection definition

CICS uses the connection name to identify the other systems. For example, if sessions in VSE1 are to converse with sessions in VSE2 and MVS, you must define both VSE and MVS connections in each direction.

You must also define all the sessions and terminals involved if you are using SNA LU6.2.

Type CEDA DEF CONN GROUP (MQSERIES) to create connections, and set the fields to the following values:

Table 1. Object Characteristics of Connection		
Category	Parameter	Desired Value
	Connection	VSE2
	Group	MQSERIES
Connection Identifiers	Netname	vse2lu62
Connection Properties	ACcessmethod	Vtam
	Protocol	Appc
	Datastream	User
	RECordformat	U
Operational Properties	AUtoconnect	Yes
	INService	Yes
Security	ATtachsec	Local

The settings detailed, together with default values are sufficient for operation. For other parameters, refer to the CICS/VSE 2.3 Resource Definition (Macro) manual.

You can also display the connection status by typing CEMT I CEMT I CONN, to display:

Table 2. CEMT I CONN display output.		
STATUS: RESULTS - OVERTYPE TO MODIFY		
Conn(VSE2) Net(xxxxxxxxx)	Ins Acq	
Conn(MVS) Net(xxxxxxxxx)	Ins Rel	

Session definition

Type CEDA DEF SESSION G(MQSERIES) to create session names. Enter the values shown in Table 3 on page 35 to complete the fields.

Table 3. CEDA V SESS display parameter settings		
Category	Parameter	Desired Value
	Sessions	VSE1VSE2
	Group	MQSERIES
Session Identifiers	Connection	VSE2
Session Properties	Protocol	Appc
	Maximum	00006,00003
	RECEIVEcount	No
	SENDCount	No
	SENDSize	04096
	RECEIVESize	04096
Operational Properties	Autoconnect	Yes
	Buildchain	Yes
	RELreq	No
	Discreq	No
Recovery	RECOvoption	Sysdefault

The settings detailed, together with default values, are sufficient for operation. For other parameters, refer to the CICS/VSE 2.3 Resource Definition Guide.

Note: The DFHSIT Table must have the parameter ISC = YES to make the MQSeries system work.

MQSeries for VSE/ESA configuration guidelines

The following guidelines refer to the MQSeries master terminal (MQMT) administration dialogs. For information about using MQMT, see "MQSeries master terminal (MQMT) – main menu" on page 46.

There are three levels of configuration:

- The queue manager
- · The channel
- · The queue

Some fields are the same in all three levels, for example, the Maximum Message Size.

Notes:

- 1. The maximum message size defined in the queue manager configuration must be the largest of all those defined in the channels for this queue manager.
- 2. The size defined in the channel configuration must be equal to, or greater than, the largest message size that is accessing this channel.
- 3. Each level of maximum message size configuration utilizes different kinds of resources. Unnecessarily large sizes will consume address space.

Queue manager configuration guidelines

When configuring the queue manager (see "Global system definition" on page 48), use the following guidelines:

Maximum Number of Tasks

The maximum number (integer) of simultaneous connections to the queue manager. Though there is a slight overhead for each unused reservation, there is no harm in setting a large number, for example, 200.

Maximum Concurrent Queues

The maximum number of simultaneous open local queues allowed for the queue manager. You are recommended to set this to a large number, for example, 200.

System Wait Interval

The maximum polling time (in seconds) for the system monitor program after the system starts. A value of five seconds is usually sufficient.

Note: The system monitor task remains active until the CICS region is shut down, but exists in a wait state until the task is activated by the expiration of the System Wait Interval or by some specific application interface tasks.

The system monitor task starts up the trigger program and schedules the processes that reclaim resources held by applications that have ended abnormally. If there are too many, the System Wait Interval should be reduced to schedule this cleanup process more frequently.

Maximum Q Depth

The maximum number of active messages allowed by the queue manager for each queue. This value serves as the default Maximum Q Depth value when defining a queue. Any inbound message that causes the queue depth to exceed this size will be rejected as "Queue Full".

If this value is smaller than the Maximum Q Depth specified in the queue definition, it becomes the limiting value for the queue. You should set the value to double the maximum number of messages expected to be queued before any application starts to process them.

Maximum Message Size

The maximum number of characters allowed by the queue manager for each message. This field needs only to be large enough to accommodate the largest message. Setting a higher value than necessary wastes resource.

For example, if you anticipate the largest message to be 10 KB (10,240 bytes) you should set this field to 10240.

Note: Messages are stored in VSAM clusters and large messages can span multiple VSAM records. However, you should avoid spanning multiple clusters wherever possible, because of performance implications.

Where an entire message is stored within a single VSAM record, a message header of 740 bytes, for identification and description, is prefixed to the message.

Where a message is split across multiple records, each subsequent record uses a 56-byte header as a prefix to the data.

Maximum Single Q Access

This field defines the maximum number of MQOPEN calls against any queue handled by this queue manager. A value of 1000 calls is an acceptable value, if the maximum number of opens for each queue in the system is 100.

Maximum Global Locks

The maximum number of entries that the queue manager can use to maintain uncommitted MQPUT or MQGET calls, for each queue in the system, for recovery. A value of 500 is normally used.

Maximum Local Locks

The maximum number of entries that the queue manager can use to maintain uncommitted MQPUT or MQGET calls for each queue and task for recovery. Since an entry of a local lock is deleted once an application issues an explicit SYNCPOINT CICS command to commit updates, the more often an application takes the checkpoint, the fewer the maximum number of local locks needed. You should specify a value greater than the largest message batch size for all the channel records. A value of 20 is usually sufficient.

Checkpoint Threshold

The maximum number of queue accesses between checkpoints to be taken by the queue manager. The smaller the value specified, the more often the queue manager takes checkpoints to secure the data integrity, thereby increasing the speed of recovery in the event of a system failure. The larger the checkpoint threshold, the fewer the resources that are used.

A value between 100 and 1000 is a good compromise between the requirements for performance and recovery speed. A high value can have data recovery implications.

Channel configuration guidelines

Defining the remote MQSeries system to the local queue manager is described in "Channel definitions" on page 63. However, from the point of view of showing where fields in the various definitions have to correspond, an outline MQSeries channel definition is shown in Figure 10 on page 38.

```
06/21/2000
                   IBM MQSeries for VSE/ESA Version 2.1.1
                                                                  IYBPZS01
08:50:14
                          Channel Record
                                                  DISPLAY
                                                                  MQ51
           Last Check Point
                                         Last Update 00000000
MOMMCHN
                                                                  SFC1
MSN 00000000 Time 07:53:13 Interv 000000 Create Date 20000324
Name : VSEM_TO_VSEP
Protocol : L
               (L/T) Port: 0000 Type: R (S/R/C)
       Allocation Retries
                                        Get Retries
   Number of Retries: 00000000
                                     Number of Retries : 00000000
   Delay Time - fast: 00000000
                                     Delay Time
                                                      : 00000000
   Delay Time - slow: 00000000
 Max Messages per Batch : 000001
                                        Max Transmission Size : 032000
 Message Sequence Wrap : 999999
                                        Max Message Size
                                                               : 008192
  Mess Seq Req(Y/N): Y
                          Convert Msgs(Y/N): Y
                                                    Split Msg(Y/N): N
Transmission Oueue Name :
 TP Name:
 Checkpoint Values:
                        Frequency: 0000
                                             Time Span: 0000
Enable(Y/N) Y
                  Dead Letter Store(Y/N) N
Channel record displayed.
PF2 =Menu PF3 =Quit PF4 =Read PF5 =Add PF6=Update PF9 =List PF12 =Delete
```

Figure 10. Outline MQSeries channel definition

Note that the TP Name field, which identifies the remote task identifier on the CICS system, need only be coded for a sender channel.

When configuring the channel, use the following guidelines:

Protocol

The required transport options for this channel. The options are:

- L LU6.2 (SNA)
- T TCPIP

Port

The port number; relevant for TCP/IP defined channels only.

This field is relevant only for sender channels. Receiver channels are started by the MQSeries listener program which uses the port number configured in the global system definition.

Type

Channel type of sender, receiver, or client.

Partner

The channel partner name. This is the CICS connection ID for LU6.2 channels, or the remote hostname or IP address for TCP/IP channels.

For TCP/IP this field is relevant only for sender channels. Sender channels identify a specific host for communications, whereas receiver channels can accept communications from any host.

Allocation Retries – sender channels only Number of Retries

The retry count field represents the number of times an allocation is retried when the conversation has not been established. You should set the retry count at less than 10. If this value is exceeded, the system can be placed under stress.

For receiver channels, this value should be set to zero.

Note: When you configure a new environment, failures occurring more frequently than this can indicate a network problem. You should investigate the problem LU, and its associated resources, to ensure that the session is bound and to establish why the conversation cannot be allocated.

Delay Time-Fast

The time interval, in seconds, that an allocation of conversation is retried for the first cycle of retries. A value of one to five seconds is sufficient for this field, with the longer time being used for a slow environment, for example, a dial-up SDLC.

For receiver channels, this value should be set to zero.

Delay Time-Slow

The time interval, in seconds, that an allocation of conversation is retried for the next cycle of retries, should the first cycle of retries fail. A value between three and 10 seconds is sufficient for this field, with the longer time being used for a slow environment.

For receiver channels, this value should be set to zero.

Get Retries – sender channels only

Number of Retries

The number of retries for the MQGET call when the queue is depleted. If a transmission queue is empty, the queue manager retries at the Delay-Time interval before disconnecting the channel or making a request to disconnect the channel.

For receiver channels, this value should be set to zero.

Delay Time

The time interval, in seconds, between retries. The value of this field may depend on the size of message and the platforms where the LU resides. The optimum value can vary from 1 to 20 seconds.

The longer the delay time specified, the less frequently a channel is reopened. For time-consuming dial-up connections, you are recommended to use a value of 20 seconds.

For receiver channels, this value should be set to zero.

Note: By using a value of zero for the Number of Retries, and a value of "n" seconds for the Delay Time it is possible for you to set a simple disconnection interval similar to that provided on other MQSeries platforms.

Max Messages per Batch

The maximum number of messages in the batch.

Message Sequence Wrap

The message sequence number (MSN) wrap count represents the highest MSN value used on this channel, after which the MSN reverts to one. You are recommended to set this value to 999 999.

Note: The value of the MSN Wrap count must be the same at both the sending and receiving ends of the channel.

Max Transmission Size

The mutually accepted maximum number of characters for each transmission. The minimum value should be equal to the maximum message size expected on this channel, plus 476 bytes for the transmission header.

Max Message Size

The maximum number of bytes for each message that is allowed for this channel.

Mess Seq Req

The message sequence number is required by default. This field should always be set to Y.

Convert Msgs

A field that identifies whether message data is converted before it is sent to a remote queue manager. To convert message data, set this field to Y.

Split Msg

A field that identifies whether message data can be split across network transmissions. For example, if the transmisson size is 8 KB and message data lengths are up to 30 KB, then the message data must be split across transmissions. To split message data in such situations, set this field to Y.

TP Name

The remote task ID, character only, of the receiver on a remote CICS region or a Transaction Program name on a remote system. This is required by the sender, and since CICS uses four bytes as the transaction identifier, only the first four bytes of the remote task ID are meaningful for CICS to CICS conversation.

This field is not relevant for TCP/IP channels.

Note: VSE converts the name to uppercase, therefore, the corresponding name on the remote system should be defined in uppercase characters.

Checkpoint Frequency

A checkpoint event of this channel is taken after the specified input and output activities have occurred. The optimum value, in seconds, varies from 10 to 1000 depending on the emphasis of system throughput against channel recoverability.

Checkpoint Time Span

A checkpoint event of this channel is taken after the specified time interval, in seconds, has expired. You are recommended to use a value of 10 seconds as this does not present too much overhead.

Note: The Checkpoint Frequency and Checkpoint Time Span parameters are used for optimizing performance, where the link to remote systems is both stable and reliable. These parameters reduce the frequency with which MQSeries checkpoints the local MSN values.

Where the systems are not stable, or possible interruptions to message transmission are possible, you are recommended to set values of zero. This ensures that MQSeries issues frequent checkpoints, and greatly reduces the possibility of MSNs getting out of sequence.

Queue configuration guidelines

When configuring the queue (see "Queue definitions" on page 52), use the following guidelines:

Physical File Name

The CICS file name, of up to seven characters, used to store messages for this queue. A physical file can hold as many queues as required. A message queue can be logically replenished, if its associated physical file name is changed.

Note: You should not use the MQFREOR file for queue definitions. The MQFREOR file is used by the automatic VSAM reorganization feature and is deleted and redefined during reorganization. Therefore, message data for queues defined in MQFREOR would be lost.

Maximum Q Depth

The maximum number of records that can remain unread on this queue. Any inbound message that causes the queue depth to exceed this size is rejected as "Queue Full". The minimum value you set should be the maximum number of messages on the queue before the application starts to read and process the queue. In practice, you can set this to 9,999,999.

Maximum Message Length

The maximum number of characters for each message that this queue allows. If this queue is a transmission queue, the value needs to be sufficiently large to accommodate all messages using this queue as the outbound queue.

Maximum Concurrent Accesses

The maximum number of MQOPEN calls that can occur on this queue. You are recommended to set a value of 100 for each queue that is not a transmission queue. For a transmission queue you should add a value of 100 calls, to the base of 100 calls, for each additional target queue that receives messages from this transmission queue. Setting a high value can use too much overhead.

Global Lock Entries

The maximum number of entries that the queue manager uses to maintain committed MQPUT and MQGET calls for this queue for system recovery. You should set this value to be equal to, or a little less than, the Maximum Number of Opens for this queue.

Local Lock Entries

The maximum number of entries that the queue manager uses to maintain uncommitted MQPUT and MQGET calls for this queue for recovery. Since an entry of a local lock is deleted once an application issues an explicit SYNCPOINT CICS command to commit updates, the more often an application takes the checkpoint, the fewer the maximum number of local locks needed. Specifying a value of 20 is usually sufficient.

Checkpoint Threshold

The maximum number of queue accesses between checkpoints to be taken by the queue manager for this queue. The smaller the value specified, the more often the queue manager takes checkpoints to secure the data integrity, thereby increasing the reliability. The larger the checkpoint threshold, the fewer the resources that are used by the queue manager. A value between 500 and 5000 is a good compromise between the requirements for performance and reliability.

Maximum Trigger Starts

The maximum number of trigger threads that can be activated simultaneously. This field applies to Trigger Type "E" only.

Trans ID

The transaction to be started by the trigger. This field is mutually exclusive with the Program ID. You are recommended to leave this field blank and use a Program ID, for example MQPSEND, unless you require a user transaction.

MQSeries for VSE/ESA cannot guarantee that the maximum trigger starts value will be honored if you use Trans ID. If it is important to have a definite number of trigger instances running against a queue, you should use Program ID to identify your trigger program.

Program ID

You should use the MQPSEND call on a transmission queue if you require triggering.

Term ID

You should leave this field blank unless you require a terminal for problem determination purposes.

User Data

This field is for static data that you want to pass to the trigger instance. When a trigger instance is activated, it is passed data in the form of the MQTM structure (see the CMQTML and CMQTMV copybooks). Data in the User Data field is passed in the MQTM-USERDATA field.

Permitted number of channels

The limit on the number of channels depends upon the availability of system resources. The queue manager can support as many channels and transmission queues as the resource in the system permits.

Example configuration

The following tables give a set of values that can be used to set up your system. See:

- Table 4 for the gueue manager
- Table 5 on page 43 for a channel
- Table 6 on page 43 for a queue

Table 4 (Page 1 of 2). Example queue manager configuration		
Parameter	Value	Units
Maximum Number of MQCONN	200	integer
Maximum Open Queue	200	integer
System Wait Interval	5	seconds

Table 4 (Page 2 of 2). Example queue manager configuration		
Parameter	Value	Units
Maximum Q Depth	9999999	integer
Maximum Message Size	3345	bytes
Maximum Number of Opens	500	integer
Max Number of Global Locks	500	integer
Max Number of Local Locks	20	integer
Checkpoint Threshold	500	integer

Table 5. Example channel configuration		
Parameter	Value	Units
Allocation Retries	4	integer
Delay Time-Fast	1	second
Delay Time-Slow	3	seconds
Get Retries	1	integer
Delay Time	10	seconds
Message Sequence Wrap	999999	integer
Maximum Transmission Size	3821	bytes
Maximum Message Size	3345	bytes
Checkpoint Time Span	10	seconds

Table 6. Example queue configuration		
Parameter	Value	Units
Maximum Q Depth	999999	integer
Maximum Message Size	3345	bytes
Maximum Number of Opens	1000 (transmit queue) 100 (other queues)	integer
Max Number of Global Locks	1000 (transmit queue) 100 (other queues)	integer
Max Number of Local Locks	20	integer
Checkpoint Threshold	100	integer
Trigger Type	Е	character
Maximum Trigger Starts	1	integer
Transaction Id	<blank></blank>	character
Program Id	MQPSEND	character

Product configuration

Chapter 4. System operation

There are two ways of managing an MQSeries for VSE/ESA system:

- You can use the CICS transaction MQMT.
 MQMT allows you to configure, operate, and monitor an MQSeries for VSE/ESA system. MQMT also supports the browsing of message queues and is described in this chapter.
- You can use the MQSeries Command Line interface (MQCL).
 MQCL supports management of queues and channels, and is described in Chapter 5, "MQSeries for VSE/ESA utility functions" on page 89.

MQSeries master terminal displays

The MQMT menus and display screens are organized in an *informal* hierarchy as depicted in the following diagram. The hierarchy is informal in the sense that non-hierarchical paths between screens can be invoked by using the function keys. For improved legibility, the chart omits certain exit and return paths available from lower level screens.

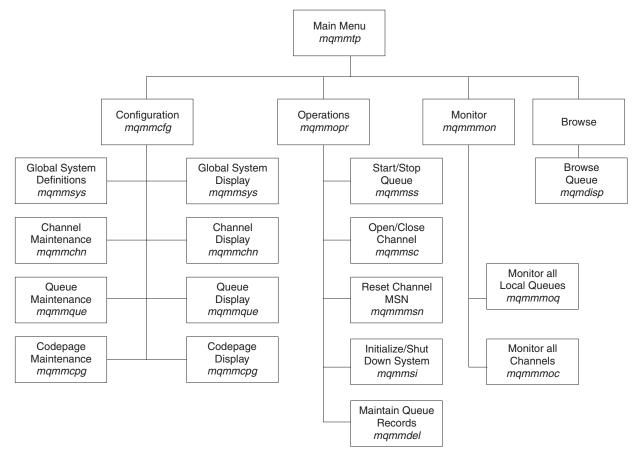


Figure 11. Display screen relationships

© Copyright IBM Corp. 1995, 2000 **45**

The main MQMT menu is shown in "MQSeries master terminal (MQMT) – main menu" on page 46, and the operator functions available through each of the secondary panels are shown in "Configuration functions" on page 48.

General panel layout

MQSeries panels are either menu panels or data entry panels. In either case, they show the following fields:

```
Date IBM MQSeries for VSE/ESA Version 2.1.1 CICS-Appl Q-Manager Termid

Message line

PF key line 1

PF key line 2 (if necessary)
```

Figure 12. General panel layout

Where:

CICS-Appl

The VTAM application ID for this CICS partition.

Panel-Id

The name of the displayed panel.

Q-Manager

The name of the MQSeries queue manager specified in the global definitions.

Termid

The ID of the CICS terminal on which this panel is displayed.

MQSeries master terminal (MQMT) – main menu

You can invoke the MQSeries system administrator program, MQMT, from any 3270 terminal. To access the operator functions, type MQMT at the CICS prompt.

When MQMT starts, the main menu is displayed.

```
07/06/2000
                  IBM MQSeries for VSE/ESA Version 2.1.1
                                                                      MQBDTS
10:55:25
                   *** Master Terminal Main Menu ***
                                                                      CIC1
MQMMTP
                                                                      A001
                         SYSTEM IS ACTIVE
                           1. Configuration
                           2. Operations
                           3. Monitoring
                           4. Browse Queue Records
                   Option:
Please enter one of the options listed.
    5686-A06 (C) Copyright IBM Corp. 1998, 2000. All Rights Reserved.
    CLEAR/PF3 = Exit
                                               ENTER=Select
```

Figure 13. Master terminal main menu

From the main menu, one of several submenus can be selected. The first three selections correspond to broad categories that include most MQSeries operator functions:

- Configuring MQSeries
- Operating (controlling) MQSeries
- Monitoring MQSeries

The fourth function allows you to display the records on a selected queue:

· Browsing MQSeries queues

Each submenu presents a list of operator functions available from that screen. When a specific function is selected, the appropriate data entry or data display screens are presented to the operator.

Operator screen action keys

The action keys available on each MQSeries operator screen are displayed at the bottom of the screen with an explanation of their function. In general, the following keys are available and associated with the indicated action:

```
CLEAR
          - Exit MQMT
PF2
          - Return to previous menu
PF3

    Exit to CICS

PF4

    Select/Read (Same as Return or Enter keys)

PF5
          - Add
PF6
          - Update
PF7
          - Backward
PF8
          - Forward
PF9
          List
PF10

    Screen-dependant

PF12
          - Delete
```

Configuration functions

Selecting option 1 (Configuration) from the master terminal main menu (see Figure 13 on page 47) displays the following screen:

```
07/06/2000
                  IBM MQSeries for VSE/ESA Version 2.1.1
                                                                      MQBDTS
11:23:47
                   *** Configuration Main Menu ***
                                                                      CIC1
MQMMCFG
                                                                      A001
                           SYSTEM IS ACTIVE
                          Maintenance Options :
                              1. Global System Definition
                              2. Queue Definitions
                              3. Channel Definitions
                              4. Code Page Definitions
                          Display Options
                              5. Global System Definition
                              6. Queue Definitions
                              7. Channel Definitions
                              8. Code Page Definitions
                      Option:
Please enter one of the options listed.
    5686-A06 (C) Copyright IBM Corp. 1998, 2000. All Rights Reserved.
 ENTER = Process
                          PF2 = Main Menu
                                                      PF3 = Quit
```

Figure 14. Configuration main menu

On this screen, selections 1, 2, 3, and 4 allow you to perform maintenance functions on various MQSeries configuration objects. Selections 5, 6, 7 and 8 allow viewing of the same objects.

Notes:

- 1. Changes to parameters on configuration screens take effect only when the queuing system is reinitialized.
- 2. When values are shown on the screens, they are default values.

Global system definition

Before you can do anything with messages and queues, you must create a queue manager. Once the installation process is complete, you use the MQSeries "Global System Definition" screen to create a queue manager and start it.

Default objects form the basis of any object definitions that you make. System objects are required for queue manager operation and you must create these objects for the queue manager that you created.

Guidelines for creating queue managers

A queue manager manages the resources associated with it, in particular the queues that it owns. It provides queuing services to applications for Message Queuing Interface (MQI) calls and commands to create, modify, display, and delete MQSeries objects. Some tasks you must consider when creating a queue manager are:

• Selecting a unique queue manager name, as described on Page 49.

- Creating a dead-letter queue, as described on Page 49.
- · Backing up the configuration file, as described on Page 52.

The tasks in this list are explained in the sections that follow.

Specifying a unique queue manager name

When you create a queue manager, you must ensure that no other queue manager has the same name, anywhere in your network. Queue manager names are not checked at create time, and non-unique names will prevent you from using channels for distributed queuing.

One method of ensuring uniqueness is to prefix each queue manager name with its own (unique) node name. For example, if a node is called accounts, you could name your queue manager accounts.saturn.queue.manager, where saturn identifies a particular queue manager and queue.manager is an extension you can give to all queue managers. Alternatively, you can omit this, but note that accounts.saturn and accounts.saturn.queue.manager are different queue manager names.

If you are using MQSeries for communicating with other enterprises, you can also include your own enterprise as a prefix. We do not actually do this in the examples, because it makes them more difficult to follow.

Specifying a dead-letter queue

The dead-letter queue is a local queue where messages are put if they cannot be routed to their correct destination.

Attention: It is vitally important to have a dead-letter queue on each queue manager in your network. Failure to do so may mean that errors in application programs cause channels to be closed or that replies to administration commands are not received.

You create a dead-letter queue as a local queue; "Creating local queues" on page 53 for details.

For example, if an application attempts to put a message on a queue on another queue manager, but the wrong queue name is given, the channel is stopped, and the message remains on the transmission queue. Other applications cannot then use this channel for their messages.

The channels are not affected if the queue managers have dead-letter queues. The undelivered message is simply put on the dead-letter queue at the receiving end, leaving the channel and its transmission queue available.

Therefore, when you create a queue manager you should specify the name of the dead-letter queue.

Creating a queue manager

For each installation of the MQSeries system, one (and only one) queue manager must be defined. This is accomplished through the screen shown in Figure 15 on page 50. This screen is also used to modify previously defined global parameters.

```
07/06/2000
                     IBM MQSeries for VSE/ESA Version 2.1.1
                                                                         MOBDTS
 13:26:11
                            Global System Definition
                                                                         CIC1
MQMMSYS
                           Queue Manager Information
                                                                         A001
 Queue Manager . . . . . . VSE.QM1
 Description Line 1. . . .:
 Description Line 2. . . .:
                         Queue System Values
  Maximum Number of Tasks . .: 00000100
                                              System Wait Interval: 00000030
 Maximum Concurrent Queues .: 00000100
                                              Max. Recovery Tasks : 0000
 Allow TDQ Write on Errors : Y CSMT
                                              Allow Internal Dump : Y
                        Queue Maximum Values
 Maximum Q Depth . . . . : 00100000
Maximum Message Size . . : 00004096
                                              Maximum Global Locks.: 00001000
                                              Maximum Local Locks .: 00001000
 Maximum Single Q Access . .: 00000100
                                              Checkpoint Threshold: 1000
                         Global QUEUE /File Names
                                              TCP/IP Listener Port: 01414
 Local Code Page . . : 01047
 Configuration File. : MQFCNFG
                                              Licensed Clients . .: 00020
 LOG Queue Name. . : SYSTEM.LOG
Dead Letter Name. . : SYSTEM.DEAD.LETTER.QUEUE
 Monitor Queue Name. : SYSTEM.MONITOR
Requested record displayed.
                                      PF4/ENTER = Read
                                                              PF6 = Update
PF2 = Main Config PF3 = Quit
```

Figure 15. System queue manager information

On this screen, the data entry fields are:

Queue Manager

This is the name of the local queue manager for this MQSeries system installation. The name may be up to 48 characters and must conform to the MQSeries naming requirements.

Description Lines 1 & 2

Text fields for operator use only. They may each be up to 32 characters.

Queue System Values

Maximum Number of Tasks

The maximum number of simultaneous connections to the queue manager.

Maximum Concurrent Queues

The maximum number of simultaneously open queues.

Allow TDQ Write on Errors

- Y allow writes to the CICS TDQ 'CSMT' if SYSTEM.LOG not available
- N do not allow write to the CICS TDQ
- B write to both SYSTEM.LOG and the CMST TDQ.

System Wait Interval

The sleep time in seconds for the system monitor program and startup of trigger programs after system initialization.

Max. Recovery Tasks

Maximum number of tasks attached by the system monitor when errors are detected in queues or control blocks attached to queues. A high number would lead to the use of too many CICS resources and have a negative impact on the overall CICS performance. The suggested value is zero.

Allow Internal Dump

Allow the MQSeries API to process a CICS Task Dump if the internal areas are corrupted.

Queue Maximum Values

Maximum Q Depth:

The maximum number of records that will be left unread on a queue.

Maximum Message Size

The maximum size of any message.

Maximum Single Q Access

The maximum number of object handles allowed for a queue.

Maximum Global Locks

The maximum number of entries that the queue manager uses to maintain destructive PUT or GET locks, per queue, for the system.

Maximum Local Locks

The maximum number of entries that the queue manager uses to maintain destructive PUT, or GET locks, per queue, for each individual task.

Checkpoint Threshold

The maximum number of queue accesses between checkpoints.

Global QUEUE /File Names

Local Code Page

The code page in use on the local system. If you plan to support remote client connections, you must use a local code page that can be translated into the code page of the remote client system. Generally, code page 1047 is a good choice, because many translations for this code page are provided with LE. Alternatively, you can define your own translation tables (see Appendix G, "MQSeries clients" on page 223) and set the local code page appropriately.

Configuration File

The CICS file definition name of the MQSeries configuration file.

LOG Queue Name

The queue name where the MQSeries programs write information and error messages.

Dead Letter Name

The file where channel programs write messages that are received with the wrong queue manager name or queue name. These messages will have the dead letter header placed in front of the queue record.

Monitor Queue Name

The queue that the API application requests when the system monitor is turned on.

TCP/IP Listener Port

The port number that MQSeries uses for accepting TCP/IP requests from remote queue managers and TCP/IP clients. The number reserved for MQSeries is 1414.

Licensed Clients

The number of clients for which this system is registered. Use the number from your MQSeries for VSE/ESA license documentation.

Note: Queue maximum value fields restrict the allowed values in the queue definition field values, while the rest of the fields affect the run-time values when the System is initialized.

Backing up the configuration file after creating the queue manager

When you create the queue manager, the queue manager configuration file MQFCNFG is updated. This contains configuration parameters for the queue manager, and the queue and channel definitions.

You should make a backup of this file. If you have to create another queue manager, perhaps to replace the existing queue manager if it is causing problems, you can reinstate the backup when you have removed the source of the problem.

Queue definitions

Selecting 2 on the configuration menu allows you to maintain (add, modify, or delete) queue definitions for the local installation of MQSeries.

Note: The same screens are used to accomplish the three functions of adding, modifying, or deleting a queue definition; the required action being selected through the function keys. The following sections present the screens that you see if you are adding a new queue definition.

"Modifying and deleting queue definitions" on page 62 explains how you modify or delete a queue.

To create a queue definition, multiple screens may be involved. The first screen is the same for all queues, and allows entry of the queue name and type.

Based on the type you enter, an appropriate second screen is displayed for you to enter the remainder of the data to complete the definition.

In the case of local queues, a third screen, the Extended Queue Definition Screen can be displayed.

The first screen displayed is as shown in Figure 16.

```
07/06/2000
                   IBM MQSeries for VSE/ESA Version 2.1.1
                                                                     MQBDTS
13:29:59
                       Queue Main Options
                                                                     CIC1
MQMMQUE
                                                                     A001
                       SYSTEM HAS BEEN SHUTDOWN
       Default Q Manager : VSE.QM1
                                L=Local Q, R=Remote Q, AQ=Alias Queue,
                Object Type:
                                                          AM=Alias Manage
                                                          AR=Alias Reply
                Object Name:
ENTER NEEDED INFORMATION.
PF2=Main Config PF3 = Quit PF4/ENTER = Read PF5 = Add
                                                                  PF6 = Update
                          PF9 = List
                                                                  PF12= Delete
```

Figure 16. Queue main options screen

On this screen, the data entry fields are:

Object Type

This is a two character field with the acceptable entries listed on the screen. The type determines the next screen to be displayed.

Object Name

This is the name of the queue (or alias) being defined. The name may be up to 48 characters, must be unique among all other defined queues for this installation, and must conform to the MQSeries naming requirements.

The Object Type you select on this screen is used to determine which of the definition screens is displayed:

- L selects a local queue definition; see "Creating local queues"
- R selects a remote queue definition; see "Create remote queue" on page 58
- AQ selects an alias queue definition; see "Create alias queue" on page 59
- AM selects an alias manager definition; see "Create alias queue manager" on page 60
- AR selects an alias reply queue definition; see "Create alias reply queue" on page 61

Creating local queues

Selecting "L" on the screen in Figure 16 on page 52 displays the screen shown in Figure 17.

```
07/06/2000
                   IBM MQSeries for VSE/ESA Version 2.1.1
                                                                    MQBDTS
13:32:20
                       Queue Definition Record
                                                                    CIC1
                 QM - VSE.QM1
                                                                    A001
MQMMQUE
                     LOCAL QUEUE DEFINITION
 Object Name. . . . . . : ANYQ
Description line 1 . . . : Test q
Description line 2 . . . :
Put Enabled . . . . . . . Y
                                Y=Yes, N=No
Get Enabled . . . . . . . . Y
                                 Y=Yes, N=No
                                                       A=Active, I=Inactive
Default Inbound status . . : A Outbound .. : A
Dual Update Queue . . . .:
Automatic Reorganize (Y/N) : N Start Time. : 0000
                                                       Interval .. : 0000
VSAM Catalog . . . . . :
Requested record displayed.
PF2=Main Config PF3 = Quit PF4/ENTER = Read PF5 = Add
                                                                 PF6 = Update
               PF9 = List PF10= Queue
                                                                 PF12= Delete
```

Figure 17. Local queue definition

On this screen, the data entry fields are:

Object Name

Filled in from the previous screen.

Description lines 1 & 2

Text fields for operator use only. They may each be up to 32 characters.

A toggle that enables or disables MQPUT operations against this queue.

Get Enabled

A toggle that enables or disables MQGET operations against this queue.

Default Inbound status

Sets the initial status to active (A) or inactive (I) at run time for the inbound direction of the queue.

Outbound

Sets the initial status at run time for the outbound direction of the queue.

Dual Update Queue

When an existing queue name is entered here, dual queuing is activated. The queue being created becomes the primary queue, and the queue entered in this field becomes the dual queue. The definition of the dual queue is updated automatically with the name of the primary queue. The queue display of the dual queue has a corresponding heading "Dual Source Queue".

Dual Source Queue

The name of the primary queue, for which the queue being displayed is the dual queue. This field appears only when a local queue serves as a dual update queue.

Note: When an existing queue is defined as the dual to a primary queue, these two queues both participate in the same logical units of work.

If, for any reason, it becomes impossible to update the dual queue (for example, if the queue becomes disabled, the associated file is closed, or an ISC link is lost), updates continue to be made to the primary queue and the dual queue goes to a recovery status.

Automatic Reorganize

A toggle that enables or disables automatic reorganization of the VSAM file associated with the selected queue, at specified time intervals.

Notes:

1. MQSeries for VSE/ESA uses VSAM files to move messages. The indexes of these files can become fragmented, causing the performance of the system to suffer.

To reorganize these files you must use VSAM utilities, and the Automatic Reorganize feature automates the process.

- 2. You are recommended to use the Automatic Reorganize feature only for queue files with high activity.
- When you specify a queue file that is to be automatically reorganized, you should ensure that there is only one MQSeries queue associated with each VSAM file.
- 4. The Start Time identifies the time of day when the reorganization runs. For example, 0230 is 2:30 a.m., and 2345 is 11:45 p.m..
- 5. The Interval, in minutes, identifies the frequency that the reorganization runs. For example, 1440 is daily, and 0120 is every two hours.

- | | | |

- 6. The VSAM Catalog identifies the VSAM Catalog of the VSAM file that contains the queue.
- The reorganization can take place even when there are messages on the queue. Message data is retained. However, logically deleted messages are removed.
- 8. Be aware that during reorganization, application programs do not have access to the queue. If there are any active applications, the reorganization will retry or postpone. Applications that attempt to access the queue after the reorganization starts will wait. The processing time for the reorganization varies, depending on the number of unprocessed messages remaining on the queue. We recommend that you attempt to clear queues before the reorganization time to minimize the unavailability of the queue.

Local queue extended definition screen

By pressing function key 10 (PF10), you can display a second screen to enter the extended definition fields for the queue. In the case of a request to add a queue, this Extended Definition Screen is presented automatically. This detailed screen is shown in Figure 18:

```
07/06/2000
                   IBM MQSeries for VSE/ESA Version 2.1.1
                                                                    MORDTS
13:46:14 Queue E
MQMMQUE QM - VSE.QM1
                      Queue Extended Definition
                                                                    CIC1
                                                                    A001
Object Name. . . . . : ANYQ
Physical Queue Information
Usage Mode . . . . . . : N N=Normal, T=Transmission Share Mode . . . . . : Y Y=Yes, N=No
Physical File Name . . . : MQF0001 MQSERIES.MQF0001
                              Maximum Values
Maximum Q Depth. . . . : 00010000
                                         Global Lock Entries . : 00000100
Maximum Message Length . .: 00002048
                                         Local Lock Entries. . : 00000100
                                       Checkpoint Threshold : 1000
Maximum Concurrent Accesses: 00000100
Y=ves, N=No
Trigger Type ...:
                                  F=First, E=Every
Maximum Trigger Starts . . : 0001
Allow Restart of Trigger : N
                                  Y=Yes, N=No
Trans ID
                                              Term ID:
Program ID:
                                         Channel Name:
User data :
Requested record displayed.
PF2=Main Config PF3 = Quit PF4/ENTER = Read PF5 = Add
                                                                 PF6 =Update
               PF9 = List PF10= Queue
                                                                 PF12=Delete
```

Figure 18. Local queue extended definition

On this screen, the data entry fields are:

Object Name

Filled in from the previous screen. Cannot be modified.

Local Queue Information

Usage Mode

Normal (N) means that the queue is used by an application to receive inbound messages. Transmission (T) means that the queue is used by MQSeries to hold outbound messages destined for another MQSeries queue manager.

Share Mode

Defines a queue as shareable or exclusive on input.

Physical File Name

The CICS file name, with a maximum of seven characters, used to store messages for this queue.

Note: Do not use the MQFREOR file for queue definitions. This file is used by the automatic VSAM reorganization feature, and is deleted and redefined during reorganization. Consequently, message data for queues defined in MQFREOR will be lost.

Maximum Values

Maximum Q Depth

The maximum number of messages allowed on this queue. The default value is the value specified in the global system definition.

Maximum Message Length

The maximum length of an application message processed on this queue.

Maximum Concurrent Accesses

The maximum number of MQOPEN calls that can occur for this queue simultaneously.

Global Lock Entries

Allocates the locking table for this queue for all committed MQGET calls.

Local Lock Entries

This is used to allocate the locking table for this queue for each task's noncommitted MQGET calls.

Checkpoint Threshold

The maximum number of queue accesses between checkpoints.

Trigger Information

Trigger Enable

If you are defining a transmission queue for use with a sender channel, set this value to Yes (Y). Otherwise, for use with a server or receiver channel, set this field to No (N).

Trigger Type

- F A trigger is generated when the first message arrives on an empty queue.
- E A trigger is generated every nth message, where n is determined by the Maximum Trigger Starts field.

Only one transaction can be active against the queue if the Trigger Type is set to F.

Maximum Trigger Starts

The maximum number of trigger threads that can be active at once.

Allow Restart of Trigger

Allows the automatic restart of an application if the trigger count goes to zero. It restarts one trigger if messages are available on this queue.

Trans ID

The name of the transaction to be started by a trigger, with a length of four characters. If a transaction ID is specified, this transaction will be started. For a transmission queue, this field is left blank.

If a transaction identifier is defined, the program identifier should be left blank.

11111

MQSeries for VSE/ESA cannot guarantee that the maximum trigger starts value will be honored if you use Trans ID. If it is important to have a definite number of trigger instances running against a queue, use Program ID to identify your trigger program.

Program ID

The name of the user program to be invoked, with a length of eight characters. If you are defining a transmission queue to be used with a sender channel, MQPSEND must be used. If the field for Trans ID is left blank and this field contains a program ID, the specified program is linked.

Term ID

Optional field of four characters used for problem determination. It is attached to the transaction ID specified in the Trans ID field.

Channel Name:

Is the channel name, with a maximum of 20 characters.

User Data

A field for static data to be passed to the trigger instance. When a trigger instance is activated, it is passed data in the form of the MQTM structure (see the CMQTML and CMQTMV copybooks). Data in the User Data field is passed in the MQTM-USERDATA field of the MQTM structure. The trigger instance can use this data for its own internal logic.

Notes:

- 1. The PF10 key can be used to toggle between the Local Queue Definition screen (Figure 17 on page 53) and the Local Queue Extended Definition screen (Figure 18 on page 55).
- 2. Either Trans ID or Program ID is required if triggering is enabled.
- 3. The internal MQSeries trigger API transaction MQ02 cannot be used as a trigger transaction ID.
- 4. Both a trigger transaction and a trigger program can be defined, but only the trigger transaction is activated and the trigger program name is passed in the trigger communications area.
- The maximum message length is restricted by the global system maximum message size. The maximum message size cannot be bigger than the application message size plus the MQSeries header, and cannot be bigger than the VSAM CISIZE-7.

Navigation through the screens is dependent upon the PF keys.

Create remote queue

Selecting "R" on the screen in Figure 16 on page 52 displays the screen shown in Figure 19.

```
07/06/2000
                     IBM MQSeries for VSE/ESA Version 2.1.1
                                                                            MQBDTS
14:00:53
                         Queue Definition Record
                                                                            CIC1
                   OM - VSE.QM1
MQMMQUE
                                                                            A001
                        REMOTE QUEUE DEFINITION
 Object Name. . . . . . : VSE1.NT1.RQ1
 Description line 1 . . . :
 Description line 2 . . . :
Put Enabled . . . . . . : Y
Get Enabled . . . . . : Y
                                     Y=Yes, N=No
                                   Y=Yes, N=No
 Remote Queue Name . . . . :: NT1.LQ1 Remote QM Name . . . . . :: NT1.QM1
 Transmission Q Name . . . .: VSE1.XQ1
Requested record displayed.
PF2=Main Config PF3 = Quit PF4/ENTER = Read PF5 = Add
                                                                        PF6 = Update
                 PF9 = List
                                                                        PF12= Delete
```

Figure 19. Remote queue definition

On this screen, the data entry fields are:

Object Name

Filled in from the previous screen.

Description lines 1 & 2

Text fields for operator use only. They may each be up to 32 characters.

Put Enabled

A toggle that enables or disables MQPUT operations against this queue.

Get Enabled

A toggle that enables or disables MQGET operations against this queue.

Remote Queue Name

The queue name on the remote MQSeries system to which the definition in progress will refer.

Remote QM Name

The name of the remote MQSeries system queue manager on which the remote queue is defined as a local queue. This name must be defined as a local transmission queue unless the Transmission Q Name field is used.

Transmission Q Name

The name of the local transmission queue to be used by MQSeries to convey messages to this remote queue. If the field is left blank, the remote queue manager name is required to map to a local transmission queue.

Note: Some other operating systems, with which you could be communicating, may be case sensitive. You should read the information in "Uppercase translation" on page 18 before devising a name for a queue, channel or queue manager.

Navigation through the screens is dependent upon the PF keys.

Create alias queue

Selecting "AQ" on the screen in Figure 16 on page 52 displays the screen shown in Figure 20.

```
07/06/2000
                     IBM MQSeries for VSE/ESA Version 2.1.1
                                                                            MOBDTS
14:06:34
                          Queue Definition Record
                                                                            CIC1
                 QM - VSE.QM1
MQMMQUE
                                                                            A001
                        ALIAS QUEUE DEFINITION
 Object Name.....: EMPLOYEE
Description line 1 . . . : ALIAS FOR EMPLOYEE QUEUE
Description line 2 . . . : WITH PUT INHIBITED
 Put Enabled ..... N Y=Yes, N=No
 Get Enabled . . . . . . : Y Y=Yes, N=No
 Alias Queue Name. . . . . : EMPLOYEE.DETAILS
Requested record displayed.
PF2=Main Config PF3 = Quit PF4/ENTER = Read PF5 = Add
                                                                        PF6 = Update
                 PF9 = List
                                                                        PF12= Delete
```

Figure 20. Alias queue definition

On this screen, the data entry fields are:

Object Name

Filled in from the previous screen.

Description lines 1 & 2

Text fields for operator use only. They may each be up to 32 characters.

Put Enabled

A toggle that enables or disables MQPUT operations against this queue.

Get Enabled

A toggle that enables or disables MQGET operations against this queue.

Alias Queue Name

The name of another object already defined in the local configuration. This must be a local queue name. It cannot identify another alias.

Navigation through the screens is dependent upon the PF keys.

Create alias queue manager

Selecting "AM" on the screen in Figure 16 on page 52 displays the screen shown in Figure 21.

```
07/06/2000
                    IBM MQSeries for VSE/ESA Version 2.1.1
                                                                       MQBDTS
16:03:41
                     Queue Definition Record
                                                                       CIC1
                  QM - VSE.QM1
MQMMQUE
                                                                       A001
                      ALIAS MANAGER DEFINITION
Object Name. . . . . . : VSE.LOCAL1
Description line 1 . . . : ALIAS QUEUE MANAGER
Description line 2 . . . : VSE.QM1
Put Enabled . . . . . . : Y Y=Yes, N=No Get Enabled . . . . . . : Y Y=Yes, N=No
Alias QM Name . . . . . : VSE1.QM1
Transmission Queue. . . . :
Requested record displayed.
PF2=Main Config PF3 = Quit PF4/ENTER = Read PF5 = Add
                                                                    PF6 = Update
                PF9 = List
                                                                    PF12= Delete
```

Figure 21. Alias queue manager definition

On this screen, the definitions cannot be used in an MQCONN call; they may used for MQOPEN substitution only. The data entry fields are:

Object Name

Filled in from the previous screen.

Description lines 1 & 2

Text fields for operator use only. They may each be up to 32 characters.

Put Enabled

A toggle that enables or disables MQPUT operations against this queue.

Note: You cannot enter data in this field.

Get Enabled

A toggle that enables or disables MQGET operations against this queue.

Note: You cannot enter data in this field.

Alias QM Name

The name of a known queue manager. This can be a local transmission queue name, a remote queue manager name, or the local queue manager name. It cannot identify another alias.

Transmission Queue

The name of the local transmission queue to be used by MQSeries to convey messages to this remote queue manager. If this field is left blank, the Alias QM Name field is required to map to a local transmission queue or to the local queue manager name.

Navigation through the screens is dependent upon the PF keys.

Create alias reply queue

Selecting "AR" on the screen in Figure 16 on page 52 displays the screen shown in Figure 22.

```
07/06/2000
                    IBM MQSeries for VSE/ESA Version 2.1.1
                                                                         MQBDTS
16:21:46
                       Queue Definition Record
                                                                         CIC1
                  QM - VSE.QM1
MQMMQUE
                                                                         A001
                       ALIAS REPLY DEFINITION
 Object Name....: REPLYQ
 Description line 1 . . . . : ALIAS REPLY DEFINITION
 Description line 2 . . . :
Put Enabled . . . . . . : Y Y=Yes, N=No Get Enabled . . . . . . : Y Y=Yes, N=No
Alias Queue Name....: ANYQ Alias QM Name....: VSE.QM1
Requested record displayed.
PF2=Main Config PF3 = Quit PF4/ENTER = Read PF5 = Add
                                                                     PF6 = Update
                PF9 = List
                                                                      PF12= Delete
```

Figure 22. Alias queue reply definition

On this screen, the definitions cannot be used in the MQOPEN call; they may only be used for reply queue name substitution with a MQPUT call. The data entry fields are:

Object Name

Filled in from the previous screen.

Description lines 1 & 2

Text fields for operator use only. They may each be up to 32 characters.

Put Enabled

A toggle that enables or disables MQPUT operations against this queue.

Note: You cannot enter data in this field.

Get Enabled

A toggle that enables or disables MQGET operations against this queue.

Note: You cannot enter data in this field.

Alias Queue Name

The name of another object already defined in the local configuration. This can be a local queue name or a remote queue name. It cannot identify another alias.

Alias QM Name

The name of a known queue manager. This can be a local transmission queue name, a remote queue manager name, or the local queue manager name. It cannot identify another alias.

Navigation through the screens is dependent upon the PF keys.

Modifying and deleting queue definitions

Selecting 2 on the configuration menu also allows you to modify or delete queue definitions.

Note: You use the same primary screens for modifying, deleting, or adding a queue.

Selecting an existing queue definition

To modify or delete an existing queue definition, you must select the definition on which to work, and display it.

To do this, select option 2 on the "Configuration Main Menu" screen to display the "Queue Main Options" screen (see Figure 16 on page 52) and use either the PF4, or PF9, function key.

PF4 is the Read key, and you use it to bring a specific queue definition to the screen as follows:

- 1. Enter the name of the desired queue in the Object Name field.
- 2. Press PF4 or Enter.
- 3. MQSeries reads and displays the selected queue definition.

PF9 is the **LIST** key, and you use it to bring a specific queue definition to the screen as follows:

- 1. Press PF9.
- 2. The MQSeries System displays a list of all defined gueues (see Figure 23).
- 3. Select the desired queue by typing an "X" next to its name, or by placing the cursor on the appropriate object.
- 4. Press PF4 or Enter.
- 5. MQSeries reads and displays the selected queue definition.

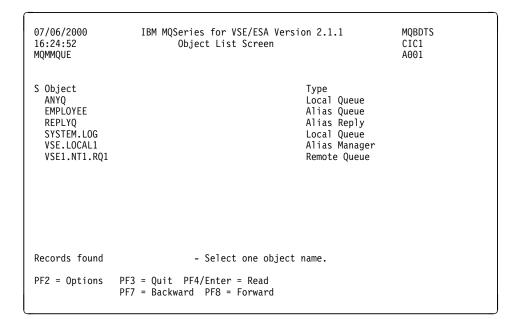


Figure 23. Object list screen

Modifying an existing queue definition

When you have displayed the required queue definition, as described in "Selecting an existing queue definition" on page 62, you can modify any field in the definition. This may involve multiple screens to include all fields of the queue definition – see "Queue definitions" on page 52.

When you have made the changes you need, update the screen using the PF6 (UPDATE) function key.

Deleting an existing queue definition

When you have displayed the required queue definition, as described in "Selecting an existing queue definition" on page 62, you can delete it using the PF12 (DELETE) function key.

You will be asked to confirm that you want to delete the queue definition. You must press the PF12 function key again to delete the queue.

Channel definitions

Selecting 3 on the configuration menu allows you to maintain (add, modify, or delete) channel definitions for the local installation of the MQSeries System.

Note: The same screens are used to accomplish the three functions of adding, modifying, or deleting a channel definition; the required action being selected through the function keys. The following sections present the screens that you see if you are adding a new channel definition.

"Modifying and deleting channel definitions" on page 65 explains how you modify or delete a queue.

The screen shown in Figure 24 is displayed to create a channel definition:

```
07/06/2000
                                                                  IBM MQSeries for VSE/ESA Version 2.1.1
                                                                                                                                                                                                                                      MQBDTS
                                      Channel Record DISPLAY
Last Check Point Last Update 00000000
16:33:40
                                                                                                                                                                                                                                      CIC1
MOMMCHN
                                                                                                                                                                                                                                      A001
MSN 00000000 Time 00:00:00 Interv 000000 Create Date 20000706
Name : VSE1_TO_NT1
Protocol: \overline{T} (L/T) Port: 1414 Type: S (S/R/C)
Partner: NTSERV1
                                                                                                                                        Get Retries
                          Allocation Retries
             Delay Time - slow: 00000010
                                                                                                                     Max Transmission Size : 032766
      Max Messages per Batch : 000050
      Message Sequence Wrap : 000000
                                                                                                                                         Max Message Size : 0002048
         Mess Seq Req(Y/N): Y Convert Msgs(Y/N): N Split Msg(Y/N): N
   Transmission Queue Name : VSE1.XMIT1
    TP Name:
   Checkpoint Values: Frequency: Occurrency: 
                                                                                                                                                           Time Span: 0000
Channel record displayed.
PF2 =Menu PF3 =Quit PF4 =Read PF5 =Add PF6=Update PF9 =List PF12 =Delete
```

Figure 24. Channel record

Name

The name of the channel to be defined.

The protocol being used by the selected channel, which can be LU 6.2, or TCP/IP.

Port

The port number that MQSeries uses for accepting TCP/IP requests from remote queue managers and TCP/IP clients. The number reserved for MQSeries is 1414.

Type

S: A sender only channel.

R: A receiver only channel.

C: A client channel.

Requester Channels are not supported for IBM MQSeries for VSE/ESA.

Partner

The name of the LU6.2 connection, or for TCP/IP sender channels, the remote host name or IP address.

Allocation Retries

Number of Retries

Number of allocation retries when not successful.

Delay Time - fast

Time between retries (in seconds).

Delay Time - slow

Time between retries (in seconds) after fast number of retries has been depleted.

Get Retries

Number of Retries

The number of Get retries when queue is empty.

Delay time

The time between retries (in seconds).

Channel negotiation fields

Max Messages per Batch

The mutually accepted maximum number of messages per batch to be transmitted.

Message Sequence Wrap

The mutually agreed maximum messages count before the count sequence starts over.

Max Transmission Size

The mutually accepted maximum number of bytes per transmission.

Max Message Size

The mutually accepted maximum number of bytes per message. The Maximum Message Size must be bigger than the application message size, plus approximately 1,000 bytes for the MQSeries header.

Mess Seq Reqd

This **must** be set to Y for MQSeries for VSE/ESA. Both ends of the channel must use message sequence numbers.

Convert Msgs

A field that identifies whether message data is converted before it is sent to a remote queue manager. To convert message data, set this field to Y. Data is converted to the code page of the remote host only if the code page is supported.

Split Msg

This **must** be set to Y if messages longer than the maximum transmission size for the channel are to be sent across the channel.

Other channel data

Connection ID

A four-byte field identifying the connection. Required by the sender, not recognized for the receiver.

Transmission Queue Name

The name of the transmission queue. Required for the sender, optional for the receiver.

TP Name

A 64-character field identifying the remote task ID of the receiver on the remote CICS region, or a TPNAME on the remote system (for example, AMQCRS6A). This is required by the sender for LU6.2 use only. This field is not recognized for TCP/IP.

Note: Although the TPNAME can be up to 64 bytes in other MQSeries products, on MQSeries for VSE/ESA it can have a maximum of 4 bytes only.

Checkpoint values

Parameters that effect how often synchronization is performed for this channel.

Frequency

Determines checkpoint event based upon I/O frequency.

Time Span

Determines checkpoint event based upon time span in seconds.

Enable

Enable the channel for communications at initialization time.

Dead Letter Store

A field that identifies whether inbound messages are written to the dead letter queue whenever an inbound message cannot be written to its intended target queue. The dead letter queue is identified in your Global System Definition.

Modifying and deleting channel definitions

Selecting 3 on the configuration menu also allows you to modify or delete channel definitions.

Note: You use the same primary screens for modifying, deleting, or adding a channel.

1

Selecting an existing channel definition

To modify or delete an existing channel definition, you must select the definition on which to work, and display it.

To do this, select option 3 on the "Configuration Main Menu" screen to display the "Channel Record" screen (see Figure 24 on page 63), and use either the PF4 or PF9 function key.

PF4 is the Read key, and you use it to bring a specific channel definition to the screen as follows:

- 1. Enter the name of the desired channel in the Channel Name field.
- 2. Press PF4 or Enter.
- 3. MQSeries reads and displays the selected channel definition.

PF9 is the List key, and you use it to bring a specific channel definition to the screen as follows:

- 1. Press PF9.
- 2. MQSeries displays a list of all defined channels (see Figure 25).
- 3. Select the desired channel by typing an "S" next to the channel name.
- 4. Press PF4 or Enter.
- 5. MQSeries reads and displays the selected channel definition.

07/06/2000 16:45:59 MQMMCHN	IBM MQSeries for VSE/E Channel List	SA Version 2.1.1	MQBDTS CIC1 A001
S CHANNEL NAME	TYPE STATUS LAST MS	N LAST CHECKPOINT	
MVS_TO_VSE1 NT1_TO_VSE1 OS2_TO_VSE1 VSE1_TO_MVS VSE1_TO_NT1 VSE1_TO_OS2	R DISABLE 00000 R DISABLE 00000 R DISABLE 00000 S DISABLE 00000 S DISABLE 00000 S DISABLE 00000	0 00:00:00 0 00:00:00 0 00:00:00 0 00:00:00	TCP TCP TCP TCP TCP TCP TCP
ENTER 'S' to selec PF2 = Menu		ead F7 = Backward	PF8 = Forward

Figure 25. Channel list

On this screen, the display fields are:

Channel Name

The names of all channels.

Type

Type is sender (S), receiver (R), or client (C).

Status

Channel may be enabled (ENABLE) or disabled (DISABL).

Last MSN

The last checkpointed message sequence number of the channel.

Last Checkpoint

The time of the last checkpoint.

Modifying an existing channel definition

When you have displayed the required channel definition, as described in "Selecting an existing channel definition" on page 66, you can modify any field in the definition.

When you have made the changes you need, update the screen using the PF6 (Update) function key.

Deleting an existing channel definition

When you have displayed the required channel definition, as described in "Selecting an existing channel definition" on page 66, you can delete it using the PF12 (Delete) function key.

You will be asked to confirm that you want to delete the channel definition. You must press the PF12 function key again to delete the channel.

Code page definitions

Selecting 4 on the configuration menu allows you to define global parameters and maintain a set of user-defined code pages for data conversion.

Figure 26 shows the screen that is displayed when you select 4 from the configuration menu.

```
07/07/2000
                    IBM MQSeries for VSE/ESA Version 2.1.1
                                                                     MQBDTS
 09:58:32
                          Code Page Definition
                                                                     CIC1
MOMMCPG
                        Data Conversion Information
                                                                     A001
          Default ASCII code page....: 0850
          Default EBCDIC code page...: 1047
          Convert EBCDIC newline....: L L=Ascii NL, T=Table, I=ISO
Record initialized - New record.
PF2 = Main Config PF3 = Quit
                                    PF4/ENTER = Read
                                                        PF5 = Add PF6 =Update
                                    PF9 = List CodePages
```

Figure 26. Data conversion definitions

User-defined code pages

To change values on this screen, use PF6 (Update). To add user-defined code pages, use PF5 (Add). On this screen, the data entry fields are: Default ASCII code page Code page used for default conversion when a code page that represents an ASCII code page fails normal conversion. The default data conversion process is used if data conversion fails and the default ASCII code page is valid. Default conversion takes place only if the conversion is from ASCII to EBCDIC, or EBCDIC to ASCII. Otherwise, data is passed without conversion. A value of 0 means no default conversion. Default EBCDIC code page Code page used for default conversion when a code page that represents an EBCDIC code page fails normal conversion. The default data conversion process is used if data conversion fails and the default EBCDIC code page is valid. Default conversion takes place only if the conversion is from ASCII to EBCDIC, or EBCDIC to ASCII. Otherwise, data is passed without conversion. A value of 0 means no default conversion. Convert EBCDIC newline This value is used only when converting EBCDIC to ASCII. Valid values are: L: EBCDIC NL is converted to ASCII LF. This is the default behaviour and how all V5.0 MQSeries products behave. T: EBCDIC NL is converted to whatever value is specified in the supplied conversion table. I: EBCDIC NL is converted to whatever value is specified in the supplied conversion table. If the source is an ISO code page, the conversion is the same as L (NL to LF). See the MQSeries Application Programming Reference, SC33-1673, for more details regarding conversion of EBCDIC newline characters. Create a user-defined code page

Selecting option 4 on the configuration menu also allows you to create user-defined code pages.

To add a new user-defined code page, select option 4 on the configuration menu to display the Code Page Definition screen (see Figure 26 on page 67), then press PF5.

The screen shown in Figure 27 on page 69 is displayed.

```
07/07/2000
                                                                    MQBDTS
                   IBM MQSeries for VSE/ESA Version 2.1.1
10:42:50
                        User Code Page Definition
                                                                    CIC1
MQMMCPG
                                                                    A001
Code Page Number . . . . : 1234 
 Description Line 1 . . . . : Special ASCII code page
Description Line 2 . . . :
                                    S=SBCS, D=DBCS, M=MIXED
                                    E=EBCDIC, A=ASCII, I=ISO,
U=UCS2, T=UTF, C=EUC
Record being added - Press ADD key again.
               PF3 = Quit PF4/ENTER = Read PF5 = Add
                                                                 PF6 = Update
PF2=Data Conv
                                                                 PF12= Delete
               PF9 = List
```

Figure 27. User code page definition

On this screen, the data entry fields are:

Code Page Number

Four digit number that uniquely identifies the user-defined code page. You cannot redefine a system-defined code page that already exists in LE/VSE.

Description lines 1 & 2

Text fields for operator use only. They may each be up to 32 characters.

Type

S: Single Byte Character Set (SBCS)

D: Double Byte Character Set (DBCS)

M: Mixed SBCS/DBCS

Encoding

E: EBCDIC

A: ASCII

I: ISO

U: UCS-2 (Unicode)

T: UTF-8 (Unicode)

C: EUC

For more information on these types and encodings, see the IBM manual *Character Data Representation Architecture*, SC09-1390.

For a user code page to work, the underlying LE/VSE code converter must exist as a CICS phase. MQSeries for VSE/ESA uses LE/VSE for application message data conversion. See Chapter 7, "Message data conversion" on page 117 for more details on message data conversion.

Modifying and deleting user-defined code pages

Selecting option 4 on the configuration menu also allows you to modify or delete user code page definitions.

Note: You use the same primary screens for both modifying and deleting a user code page definition.

Additionally, you can use the PF9 function key (List) from either the Code Page Definition screen, or the User Code Page Definition screen.

PF9 displays the code page Object List screen shown in Figure 28.

07/07/2000 04:14:06 MQMMCPG	IBM MQSeries for VSE/ESA Ver Object List Screen	rsion 2.1.1	MQBTDS CIC1 A001
S Object 1123 1208 1308 3254 3722 4355 4545 4567 5657 6775 More		TYPE SBCS Codepage Mixed Codepage SBCS Codepage SBCS Codepage Mixed Codepage Mixed Codepage SBCS Codepage SBCS Codepage SBCS Codepage SBCS Codepage SBCS Codepage	
Records Found -	Select one Object Name		
PF2 =Data Conv	PF3 = Quit PF4/Enter = Read PF7 = Backward PF8 = Forward		

Figure 28. Code page object list screen

Modifying an existing code page definition

From the displayed list, type an S next to the code page number you want to modify, or position the cursor on the entry, then press Enter.

When the required code page definition is displayed, you can edit modifiable fields and update the entry using PF6.

Deleting an existing code page definition.

From the displayed list, type an S next to the code page number you want to delete, or position the cursor on the entry, then press Enter.

When the required code page definition is displayed, use PF12 to delete the entry.

You are asked to confirm that you want to delete the definition. You must press the PF12 key again to delete the code page definition.

Global system definition display

Selecting 5 on the main menu allows you to view the attributes defined for the local queue manager, and all system-wide parameters, through the screen shown in Figure 29, which is display only:

```
IBM MQSeries for VSE/ESA Version 2.1.1
07/07/2000
                                                                       MOBTS
09:52:57
                            Global System Definition
                                                                       CIC1
MOMMSYS
                           Queue Manager Information
                                                                       A001
 Queue Manager . . . . . . VSE.QM1
 Description Line 1. . . .:
 Description Line 2. . .
                         Queue System Values
 Maximum Number of Tasks . .: 00000100
                                             System Wait Interval: 0000030
 Maximum Concurrent Queues .: 00000100
                                             Max. Recovery Tasks : 0000
 Allow TDQ Write on Errors : Y
                                  CSMT
                                             Allow Internal Dump
                       Queue Maximum Values
 Maximum Q Depth . . . . .: 00100000
Maximum Message Size . . .: 00004096
                                             Maximum Global Locks.: 0000100
                                             Maximum Local Locks .: 0000100
 Maximum Single Q Access . .: 00000100
                                             Checkpoint Threshold: 1000
                        Global QUEUE /File Names
 Local Code Page . .: 01047
                                             TCP/IP Listener Port: 01414
 Configuration File. : MQFCNFG
                                             Licensed Clients . .: 00000
 LOG Queue Name. . . : SYSTEM.LOG
 Dead Letter Name. . : SYSTEM.DEAD.LETTER.QUEUE
 Monitor Queue Name. : SYSTEM.MONITOR
Requested record displayed.
PF2 = Main Config
                                     PF4/ENTER = Read
                     PF3 = Quit
```

Figure 29. Global system definition display

To return to the configuration main menu, press the PF2 key.

Queue definition display

Selecting 6 on the main menu allows you to view existing queue definitions.

Note: This function allows you to see the queue definition, not the current queue status. To see the current queue information, see "Monitor queues" on page 81.

This operation is identical to the modify queue and delete queue operations (as described in "Modifying and deleting queue definitions" on page 62), except that the maintenance function keys PF5 (Add), PF6 (Update), and PF12 (Delete), are not available.

Channel definition display

Selecting 7 on the main menu allows you to view existing channel definitions.

Note: This function allows you to see the channel definition, not the current channel status. To see the current channel information, see "Monitor channel" on page 83.

This operation is identical to the modify channel and delete channel operations (as described in "Modifying and deleting channel definitions" on page 65), except that the maintenance function keys PF6 (Update) and PF12 (Delete), are not available.

Code page definition display

Selecting 8 on the configuration menu allows you to view existing code page defaults and user-defined code page definitions.

This operation is identical to the modify and delete code page operations, as available using option 4 of the configuration menu, except that the maintenance function keys PF6 (Update) and PF12 (Delete) are not available.

Operations functions

Selecting option 2 (Operations) from the master terminal main menu (see Figure 13 on page 47) displays the following screen:

```
07/07/2000
                                                                      MQBDTS
                  IBM MQSeries for VSE/ESA Version 2.1.1
16:09:36
                                                                      CIC1
                      *** Operations Main Menu ***
MOMMOPR
                                                                       A001
                            SYSTEM IS ACTIVE

    Start / Stop Queue(s)

                         2. Open / Close Channel(s)
                         3. Reset Message Sequence Number
                         4. Initialization / Shutdown of System
                         5. Maintain Queue Message Records
                 Option:
Please enter one of the options listed.
    5686-A06 (C) Copyright IBM Corp. 1998, 2000. All Rights Reserved.
   ENTER = Process
                             PF2 = Main Menu
```

Figure 30. Operations main menu

On this screen, selections correspond to available operator control functions.

Start/Stop queue

Selecting 1 on the operations menu allows you to start or stop processing for a queue.

This differs from setting the queue's Get Enabled or Put Enabled option to "No" in that the Start and Stop functions:

- Are dynamic, with immediate effects
- Apply universally to all processes attempting to access a local queue

The Get Enabled and Put Enabled functions are:

- Static configuration fields that take effect at system initialization time, or through the "Refresh from Config" option on the screen shown in Figure 31 on page 73.
- Can be selectively applied to aliases and remote gueue definitions.

```
07/07/2000
                                                                               MQBDTS
                      IBM MQSeries for VSE/ESA Version 2.1.1
16:18:02
                          Start / Stop Queue
                                                                               CIC1
MQMMSS
                                                                               A001
                              System Information
            System Status
                              : SYSTEM IS ACTIVE
            Queue Status
                               : Queuing System is active.
            Channel Status : Channel System has been closed.
Monitor Status : Monitor is not active.
                             Single Queue Request
                             : EMPLOYEE.DETAILS
: X S=Start, X=Stop, R=Refresh from Config
: B I=Inbound, O=Outbound, B=Both
            Queue Name
            Function
            Mode
            INBOUND Status
                                                         DISABLED
            OUTBOUND Status :
                                                         DISABLED
                              All Queues Request
                                         S=Start, X=Stop, or M=Monitor
            Function
QUEUE STOPPED.
 ENTER=Display
                      PF2 = OPER MENU
                                             PF3 = Exit
                                                                     PF6 = Update
```

Figure 31. Start / Stop queue control screen

On the Start / Stop Queue screen shown in Figure 31, the fields are:

System Information

System Status

Reflects the status of the system. This is normally ACTIVE, unless the system has not been initialized, or has been shut down. When this occurs, the field reads SYSTEM IS SHUTDOWN.

Queue Status

Reflects the status of the queuing system. This is normally ACTIVE, unless the system has not yet been initialized or all the queues have been stopped. When this occurs, the field reads QUEUING SYSTEM IS STOPPED.

Channel Status

Reflects the status of the channels. This is normally ACTIVE, unless the system has not yet been initialized or all the channels have been closed. When this occurs, the field reads CHANNEL SYSTEM IS CLOSED.

Monitor Status

Reflects the status of the system monitor.

Single Queue Request

Queue Name

The name of a specific queue to start or stop

Function

The function to be performed, as follows:

S is to start:

- · A stopped local queue
- · The associated trigger mechanism
- · Receiving messages if the channel is open

X is to stop a local queue and make it unavailable.

R is to refresh the run-time information for this queue from the configuration file, which was updated either by checkpoint requests or MQMT queue configuration. The configuration file (MQFCNFG) contains definitions of the queue manager, channels and queues.

Note: It is important to refresh a queue if the definition is changed, otherwise the change does not come into effect until the next initialization of the queue manager.

Mode

The queue process to be operated on, as indicated on screen.

INBOUND Status

Reflects the status of the specified queue. This is normally ACTIVE or IDLE unless the queue inbound has been stopped. If the queue is stopped, DISABLED is also displayed.

OUTBOUND Status

Reflects the status of the specified queue. This is normally ACTIVE or IDLE unless the queue outbound has been stopped. If the queue is stopped, DISABLED is also displayed.

All Queues Request

Function

The function to be performed, as follows:

S is to start the system queue manager without affecting system resources.

X is to stop the system queue manager without affecting system resources.

Note: When a queue manager is initiated or shut down, there are certain system functions that have to be performed to ensure that the contents of the disk files are in synchronization with the storage control blocks. However, when a system is started or stopped, the queue manager is simply enabled or disabled.

M toggles the monitor flag. This flag is used to log application requests and their results to the system monitor queue.

Notes:

- 1. Only local gueues can be stopped or started. In order to stop or start a gueue that is not local, the queue definition must be updated in the Put-Enabled or Get-Enabled fields. These configuration changes must then be "refreshed" to the run-time environment.
- 2. When a local queue is started, any associated triggers will also be started, if the queue depth reflects that messages are present.

This does not happen when an "All Queues Request" function is performed. Additionally, any queues that were stopped before the "All Queues Request" stop function was performed, remain stopped when the corresponding start function is performed.

Use the Monitor Queue function to check which local queues are stopped.

3. If the queue definition specifies a trigger and a sender channel, then starting a queue triggers the sender program to activate the channel and transmit messages.

Open / Close channel

Selecting 2 on the operations main menu (see Figure 30 on page 72) allows you to open or close communications on an existing channel.

Note: Opening or closing a channel is not the same as starting or stopping the MCA process. See "Communications process" on page 86 for further information.

Figure 32 shows the first screen to be displayed:

```
07/07/2000
                    IBM MQSeries for VSE/ESA Version 2.1.1
                                                                      MQBDTS
16:24:12
                       Open / Close Channel
                                                                      CIC1
MQMMSC
                                                                      A001
                           System Information
           System Status
                           : SYSTEM IS ACTIVE
                            : QUEUING SYSTEM IS ACTIVE
           Queue Status
           Channel System
                            : CHANNEL SYSTEM HAS BEEN CLOSED
                         Single Channel Request
           Channel Name
           Function
                                     O=Open , C=Close , R=Refresh from Config
           Status
                            All Channels Request
           Function
                                     0=Open, C=Close
Enter required information.
                                           PF3 = Exit
                                                             PF6 = Update
  ENTER= Display
                   PF2 = Oper Menu
```

Figure 32. Open / Close Channel

On this screen, the fields are:

System Information

System Status

Reflects the status of the system. This is normally ACTIVE, unless the system has not been initialized, or has been shut down. When this occurs, the field reads SYSTEM IS SHUTDOWN.

Queue Status

Reflects the status of the queuing system. This is normally ACTIVE, unless the system has not yet been initialized or all the queues have been stopped. When this occurs, the field reads QUEUING SYSTEM IS STOPPED.

Channel System

Reflects the status of the channels. This is normally ACTIVE, unless the system has not yet been initialized or all the channels have been closed. When this occurs, the field reads CHANNEL SYSTEM IS CLOSED.

Single Channel Request

Channel Name

The name of a specific channel to start or stop

Function

The function to be performed:

- O is to open a closed channel.
- C is to close an open channel.
- R is to restore the run-time information from the configuration file. A
 channel must be refreshed if the definition was updated by MQMT channel
 configuration.

Status

Reflects the status of the specified channel. This is normally ACTIVE or IDLE unless the channel has been stopped. In this situation DISABLED is also displayed.

All Channels Request

Function

This either opens or closes the channel system.

Note: Opening a channel does not cause a trigger to activate. However, starting the channel's transmission queue does activate a trigger; see Step 3 on page 74.

Reset message sequence number

Selecting 3 on the operations main menu (see Figure 30 on page 72) allows you to reset the message sequence numbers on an existing channel by displaying the screen shown in Figure 33:

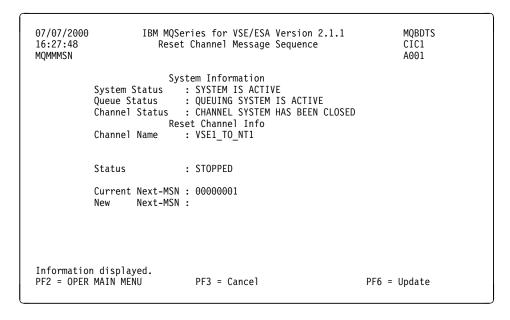


Figure 33. Reset channel message sequence

On this screen, the fields are:

System Information

System Status

Reflects the status of the system. This is normally ACTIVE, unless the system has not been initialized, or has been shut down. When this occurs, the field reads SYSTEM IS SHUTDOWN.

Queue Status

Reflects the status of the queuing system. This is normally ACTIVE, unless the system has not yet been initialized or all the queues have been stopped. When this occurs, the field reads QUEUING SYSTEM IS STOPPED.

Channel Status

Reflects the status of the channels. This is normally ACTIVE, unless the system has not yet been initialized or all the channels have been closed. When this occurs, the field reads CHANNEL SYSTEM IS CLOSED.

Reset Channel Info

Channel Name

The name of a specific channel.

Status

Reflects the status of the specified channel. This is normally ACTIVE or IDLE unless the channel has been stopped. In this situation DISABLED is also displayed.

Current Next-MSN

Displays the message sequence number to be used next.

New Next-MSN

Operator-entered value for message sequence number to be used next.

Note: In order for a channel message sequence number to be reset, the channel must be stopped.

Initialization of system

Selecting 4 on the operations menu allows you to initialize the queuing system by displaying the screen shown in Figure 34 on page 78.

07/07/2000 **MQBDTS** IBM MQSeries for VSE/ESA Version 2.1.1 16:34:11 Initialization / Shutdown of System CIC1 MQMMSI A001 System Information System Status : SYSTEM IS ACTIVE Queue Status : QUEUING SYSTEM IS ACTIVE : CHANNEL SYSTEM HAS BEEN CLOSED Channel Status Function I=Initialize, X=Shutdown Returned Results: System initialized on 07/07/2000 at 16:23:42 Please enter one of the options listed. PF3 - Cancel PF6 - Update PF2 - Main Operation

Figure 34. Initialization of system

On this screen, the fields are:

System Information

System Status

Reflects the status of the system. This is normally ACTIVE, unless the system has not been initialized, or has been shut down. When this occurs, the field reads SYSTEM IS SHUTDOWN.

Queue Status

Reflects the status of the queuing system. This is normally ACTIVE, unless the system has not yet been initialized or all the queues have been stopped. When this occurs, the field reads QUEUING SYSTEM IS STOPPED.

Channel Status

Reflects the status of the channels. This is normally ACTIVE, unless the system has not yet been initialized or all the channels have been closed. When this occurs, the field reads CHANNEL SYSTEM IS CLOSED.

Function

The function to be performed:

- I is to initialize the system. If the system is initialized, the queue manager is started and all channels and queues opened. Any trigger associated with queues just initialized is also activated if the queue depth is nonzero.
- X is to shut down the system. If the system is shut down, the queue manager is stopped and all the channels closed.

Returned Results

Pressing PF6 with an Initialize function (I) on this screen causes the static system configuration files to be loaded into the CICS/VSE® dynamic storage. Any error messages or progress messages are displayed in this field.

Note: All outstanding queue maintenance requests must have completed before you perform an initialize or shutdown operation.

Queue maintenance

Selecting 5 on the operations menu allows you either to reset deleted records or physically delete records, by displaying the screen shown in Figure 35.

```
07/07/2000
                    IBM MQSeries for VSE/ESA Version 2.1.1
                                                                     MQBDTS
16:36:43
                    Maintain Queue Message Records
                                                                     CIC1
MQMMDEL
                                                                      A001
                           System Information
           System Status
                            : System is active.
                           : Queuing system is active.
           Queue Status
           Channel System : Channel system has been closed.
                        Queue Information
           Queue Name
           Function
                                A=Delete all, D=Delete to date/time exclusive
                                R=Reset from date/time inclusive
           Date (yyyymmdd) :
           Time (hhmmss)
                        Results of Request
           Number Processed:
           Number of Bypass:
           New Last Read QSN:
           Process Time
Please enter a Oueue name.
                             PF3 = Quit
PF2 = Oper Main Menu
                                                         PF6 = Update
                                                         PF12= Retry
```

Figure 35. Maintain Queue Message Records

On this screen, the fields are:

System Information

System Status

Reflects the status of the system. This is normally ACTIVE, unless the system has not been initialized, or has been shut down. When this occurs, the field reads SYSTEM IS SHUTDOWN.

Queue Status

Reflects the status of the queuing system. This is normally ACTIVE, unless the system has not yet been initialized or all the queues have been stopped. When this occurs, the field reads QUEUING SYSTEM IS STOPPED.

Channel System

Reflects the status of the channels. This is normally ACTIVE, unless the system has not yet been initialized or all the channels have been closed. When this occurs, the field reads CHANNEL SYSTEM IS CLOSED.

Queue Information

Queue Name

The name of the local queue on which the function is to be performed.

Function

The function to be performed:

 D is to delete messages that have been logically deleted up to a specified "written" exclusive date and time. For example, given the date and time of 980227230000, specifying "D" deletes all records with a written time prior to 11:00:00 p.m. **Note:** Specifying D does not actually reclaim VSAM space, because record keys are always created in ascending sequence. You are strongly recommended to read "VSAM file maintenance" on page 96 for information regarding the Delete All function in relation to VSAM files.

- A is to delete all records (logically deleted, or written) and reclaim VSAM space
- R is to reset all logically deleted records to written status from a specified "deleted" inclusive date and time. For example, given the date and time of 980227230000, specifying "R" resets all delivered messages with delivery time after 10:59:59 p.m.

Date

The last date up to which the selected function is to be performed, if applicable.

Time

The last time up to which the selected function is to be performed, if applicable.

Queue Information

Number Processed

Number of messages processed

Number of Bypass

Number of messages bypassed

New Last Read QSN

Last read queue sequence number

Process Time

Time to process the request

You use the PF6 (Update) function key to activate the requested function. The function itself is performed by another task, which signals the screen when it is complete. To display the signal, press the Enter key.

The PF12 (Retry) function key is used only if the delete task has ended before finishing the current request, and acts as a new PF6 request.

Notes:

- A Delete or Reset Messages by Date and Time performs the requested function up to the selected date and time, but does not include records with that date and time.
- 2. If the queue is examined with the browse function, the put time of the last message to be reset should be the value for date and time.
- 3. The Delete All function purges all records, which include both logically deleted and nondeleted messages.

Once a queue maintenance task is in progress, the task flags the Queue Information entry and logically prevents any other task from accessing this queue. Any attempt to open this queue is rejected with the following message:

Queue has xxxx tasks attached. These must be purged.

The only action available at this point is to wait and try again later.

Monitoring functions

Selecting option 3 (Monitoring) from the master terminal main menu (see Figure 13 on page 47) displays the screen shown in Figure 36.

```
07/07/2000
                                                                              MQBDTS
                    IBM MQSeries for VSE/ESA Version 2.1.1
16:40:53
                        *** Monitor Main Menu ***
                                                                              CÌC1
MQMMMON
                                                                              A001
                             SYSTEM IS ACTIVE
                                1. Monitor Queue
                               2. Monitor Channel
                      Option:
Please enter one of the options listed. 5686-A06 (C) Copyright IBM Corp. 1998, 2000. All Rights Reserved.
  ENTER = Process
                            PF2 = Main Menu
                                                        PF3 = Quit
```

Figure 36. Monitor Main Menu

Monitor queues

Selecting 1 on the monitor main menu allows you to monitor the current status of all existing local queues, using the screen shown in Figure 37.

07/07/2000 09:03:11 MQMMMOQ	IBM MQSeries for Monitor Que QUEUING SYS	ues		VS	YBPZS01 SE1 905
QUEUE ANYQ BRET.LQ1 BRET.MVS.XQ1 BRET.OS2.XQ1 BRET.XQ1 POP.BOTTLE QL.VSEP SYSTEM.EXCEPT SYSTEM.LOG SYSTEM.MONITORMore	MQF1002 MQF1002 MQF1002 MQF1002 MQF1002 MQF1002 MQF1001	N STOPPED N IDLE Y IDLE Y IDLE Y IDLE N IDLE N IDLE N IDLE N IDLE N IDLE N IDLE	OUTBOUND STOPPED IDLE IDLE IDLE IDLE IDLE IDLE IDLE ID	LR 0 17 0 0 0 0 0 0	QDepth 0 0 0 0 0 0 19 0 433 4
	h PF2 = Main Mo		= Detail		

Figure 37. Monitor queues

Monitoring functions

This screen displays the current status of all local queues. The displayed fields are:

Queue

Name of the queue.

File

CICS FCT DDNAME of a local queue definition.

Т

Queue type.

- N Normal local queue.
- Y Transmission local queue.

When PF9 (All) option is selected, additional type values may be displayed. They are:

- M Manager alias.
- A Queue alias.
- X Remote queue definition.

Inbound

Status of the inbound process.

ACTIVE One or more users have the queue open for MQPUT operations.

IDLE No user has the gueue open for MQPUT operations.

STOPPED Queue has been stopped.

MAX At maximum QDepth.

FULL No space.

RECOVERY For dual queuing.

Outbound

Status of the outbound process.

ACTIVE One or more users have the queue open for MQGET operations.

IDLE No user has the queue open for MQGET operations.

STOPPED Queue has been stopped.

RECOVERY For dual queuing.

LR

Last Read: relative record number of the last record on the queue that has been read and processed.

Note: MQSeries messages are logically, rather than physically, deleted from the queue file. LR tells you which physical record is prior to the first active record.

QDepth

Estimated queue depth: The approximate number of records currently on the queue, remaining to be processed.

Notes:

- 1. The estimated queue depth is based on all MQPUT requests and on syncpointed MQGET requests.
- 2. Pressing the PF9 (All) function key displays an entire list of all queues (local, remote, and alias) together with their associated reference.
 - If you press this key again, the display lists local queues only.
- 3. Pressing the PF10 (Detail) function key displays detailed information for this local queue entry.

Monitor queues - detail

Pressing PF10 (Detail) displays detailed information for a specific queue on the screen shown in Figure 38.

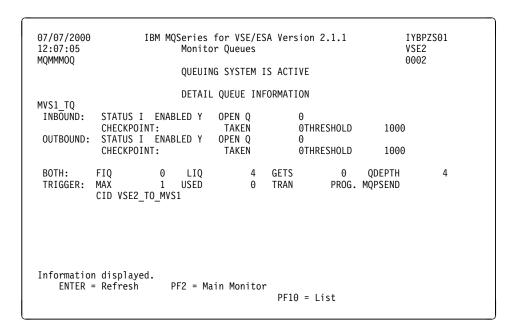


Figure 38. Monitor Queues - detail

Monitor channel

Selecting 2 on the monitor main menu (shown in Figure 36 on page 81) allows you to monitor the current status of existing local communications channels, using the screen shown in Figure 39 on page 84.

07/07/2000 09:28:33 MQMMMOC	IBM MQSeries for VS Monitor Char CHANNEL SYSTE		IYBPZS01 VSE1 A005
CHANNEL BRET.CLIENT.TO.VSE BRET.OS2.TO.VSE BRET.VSE.TO.MVS BRET.VSE.TO.OS2 SD01_LU62_VSEP SD01_TCP_VSEP VSEP_LU62_SD01	TYPE MSN RECV 0 RECV 98 SEND 1 SEND 54 RECV 98 RECV 2 SEND 0	QSN QUEUE 0 I 10 I BRET.LQ1 1 I BRET.MVS.XQ1 2 I BRET.XQ1 0 I 23 I QL.VSEP 0 I	
Information displayed. ENTER = Refresh PF2 = Main Monitor PF7 = Scroll Back PF8 = Scroll Forward PF10 = Detail			

Figure 39. Monitor channel definitions

This screen displays the current status of local channels.

Channel

Name of the channel.

Type

Sender (SEND) or receiver (RECV).

MSN

Last channel message sequence number received or sent.

QSN

Queue message sequence number, of the queue name displayed in the **Queue** field.

QUEUE

Name of the queue associated with the channel. This field is preceded by a single character identifying the channel status:

- I IDLE
- **B** BUSY
- C CLOSED (for example, DISABLED)

Note: If this is a receiver channel, the QUEUE field displays the last queue name for which a message has been received.

Monitor channel - detail

Pressing PF10 (Detail) displays detailed information for a specific channel shown in Figure 40 on page 85.

```
IYBPZS01
07/07/2000
                    IBM MQSeries for VSE/ESA Version 2.1.1
12:10:39
                           Monitor Channels
                                                                      VSE2
MQMMMOC
                                                                      0002
                          CHANNEL SYSTEM IS ACTIVE
                           DETAIL CHANNEL INFORMATION
VSE1_TO_VSE2
           COMMIT
                                     QSN DATE/TIME
RECEIVER
             BEFORE
                                       0 19970128102830
             AFTER
                                       4 19970128102830
                     QL.DEVL.X
Information displayed.
    ENTER = Refresh
                         PF2 = Main Monitor
                                                 PF10 = List
```

Figure 40. Monitor channel definitions - detail

This screen displays the channel name, the channel type, and the name of the queue it accesses. The MSN, QSN and time stamp of the last commitment for the BEFORE and AFTER COMMIT fields are also shown.

Browse function

Selecting option 4 (Browse Queue Records) from the master terminal main menu (see Figure 13 on page 47) displays the screen shown in Figure 41.

```
07/07/2000
                     IBM MQSeries for VSE/ESA Version 2.1.1
                                                                          MQBDTS
16:48:57
                             Browse Queue Records
                                                                          CIC1
MQMDISP
                               SYSTEM IS ACTIVE
                                                                          A001
    Object Name: ANYQ
    QSN Number: 00000001
                                  LR-
                                             10, LW-
                                                            40, DD-MQF0001
                      Queue Data Record
Record Status : Deleted
                                  PUT date/time : 20000627140526
Message Size : 00000200
                                  GET date/time : 20000627141555
Queue line.
THIS IS A MESSAGE TEXT
Information displayed.
    5686-A06 (C) Copyright IBM Corp. 1998, 2000. All Rights Reserved.
 ENTER = Process PF2 = Main Menu PF3 = Quit PF4 = Next
PF7 = Up PF8 = Down PF9=Hex/Char PF10=Txt/Head
                                                                    PF5 = Prior
```

Figure 41. Browse Queue Records

Communications process

This screen shows the content of the message for the specified queue sequence number (QSN) of the chosen object name (queue name). Record status is shown as Written or Deleted along with the associated time stamps.

To browse the queue records, enter the local object name and the QSN of the message of interest. The message on the queue appears in the blank area of the screen, and the message can be manipulated using the function (PF) keys.

Pressing the PF9 (Hex/Char) key displays the message in hexadecimal or EBCDIC text code.

The PF10 (Txt/Head) key presents detailed MQSeries information for the selected record, and includes channel information if the queue is a transmission queue.

If you browse the System Log file, the PF12 (Help) key appears and can be used to display user action and system action for this message, provided that the system is active.

Notes:

- If the file you are browsing is in the process of being updated by any other MQSeries tasks, this function waits until the completion of those tasks. There can be a delay in the response of the browse function.
- The Browse utility also has the ability to browse from a queue when the queue manager is not active.

Communications process

MQSeries uses the message channel agent (MCA) and the MQSeries listener for its communications.

The MCA process:

- Runs as a separate CICS task connected to the remote MQSeries using APPC or TCP/IP protocol.
- Starts automatically in response to other system activity, or when a message is placed on a transmission queue.
- Starts the MQSeries server when initial client requests are received.
- Can be stopped from the operations main menu.

Select 2 from the operations main menu to control the channels. See "Open / Close channel" on page 75 for further information.

The MQSeries listener process:

- Establishes itself as a TCP/IP "listener" process by binding itself to a port number configured in the global system definition.
- Runs as a separate CICS task waiting for remote TCP/IP connection requests.
- Starts the receiver MCA when connection requests are received.
- · Ends when MQSeries is shut down.

Viewing error logs

MQSeries error messages, and other system messages, are placed on the following queues:

SYSTEM.LOG

All MQSeries generated error messages are written to this queue. If SYSTEM.LOG is not defined, or if MQSeries cannot successfully write to it, the error messages are logged to CSMT and may be viewed using standard system utilities.¹

SYSTEM.EXCEPT

Is the MQSeries dead letter queue. Messages that cannot be queued to their specified destination are queued here.

SYSTEM.MONITOR

API monitor queue used to log all application requests and their results. This is primarily for problem determination purposes.

Notes:

- 1. The names listed for these queues are the default names, but you can redefine the actual queue names through the global system definition screen.
- 2. You can view the messages written to these queues using the MQSeries browse queue function (see "Browse function" on page 85).

¹ This can be changed in the global system definition

Error logs

Chapter 5. MQSeries for VSE/ESA utility functions

MQSeries for VSE/ESA is supplied with various utility functions, which are:

- The MQSeries System Administration Control Interface see "System Administration Control Interface"
- Batch modules see "Background batch modules" on page 92
- The batch interface see "Using the batch interface" on page 94
- Utilities for reclaiming VSAM file space see "VSAM file maintenance" on page 96

System Administration Control Interface

The MQSeries System Administration Control Interface allows a limited number of system administration functions to be performed using programs.

The System Administration Control Interface has:

- A transactional interface (MQCL)
- A programmable interface (MQPCMD)

Transactional interface (MQCL)

MQCL is the command-line interface to the MQPCMD program. It allows you selectively to open and close:

- Queues
- Inbound channels
- Outbound channels
- · Channels in both directions

The format of the command is:

Where:

MQCL Command line transaction ID. FF Function code. Valid codes are: CR Close receiver channel. IDOR Open receiver channel ID. Close sender channel. CS IDOS Open sender channel ID. SB Start queue both directions. SI Start queue inbound direction. SO Start queue outbound direction. ΧI Stop queue both directions. ΧI Stop queue inbound direction. XO Stop queue outbound direction. The name of a queue or channel. NNNN

A message is sent to the activated terminal for every activation of this transaction. This message has an error code of MQM001000 for completed messages, or an

© Copyright IBM Corp. 1995, 2000

error code of MQM001090 for any that did not complete properly. The text that follows explains the exact results.

Note that error code MQM001090 indicates invalid syntax in the command line program, MQCL.

Programmable interface (MQPCMD)

The programmable interface uses an EXEC CICS LINK PROGRAM (MQPCMD). MQPCMD accepts a fixed format COMMAREA which specifies the type of request and a status response area.

The supplied copybook MQICMD.C describes this area.

```
* - BEGIN - *** COPYBOOK: MOICMD ***
*-----*
* COMMAND LINE COPYBOOK
01 MQI-COMMAND-LINE.
    02 MQI-CMD-PASSED-AREA.
       05 MQI-CMD-TRANS-ID PIC X(4) VALUE 'MQCL'.
       05 FILLER PIC X VALUE SPACE.
05 MQI-CMD-FUNCTION PIC XX VALUE SPACE.
            88 MQI-CMD-FUNCTION-OK VALUE 'CR', 'OR',
                                          'CS', 'OS',
                                           'XB', 'XI', 'XO',
                                           'SB', 'SI', 'SO'.
            88 MQI-CMD-FUNC-STATION VALUE 'CR', 'OR',
                                          'CS', 'OS'.
            88 MQI-CMD-CLOSE-STATION VALUE 'CR', 'CS'.
            88 MQI-CMD-OPEN-STATION VALUE 'OR', 'OS'.
            88 MQI-CMD-STATION-SEND VALUE 'CS', 'OS'.
            88 MQI-CMD-STATION-RECVR VALUE 'CR', 'OR'.
                                      VALUE 'XB', 'XI', 'XO', 'SB', 'SI', 'SO'.
            88 MQI-CMD-FUNC-QUEUE
            88 MQI-CMD-STOP-QUEUE VALUE 'XB', 'XI', 'XO'.
            88 MQI-CMD-STOP-Q-INBOUND VALUE 'XI'.
            88 MQI-CMD-STOP-Q-OUTBOUND VALUE 'XO'.
            88 MQI-CMD-STOP-Q-BOTH VALUE 'XB'.
            88 MQI-CMD-START-QUEUE VALUE 'SB', 'SI', 'SO'.
            88 MQI-CMD-START-Q-INBOUND VALUE 'SI'.
            88 MQI-CMD-START-Q-OUTBOUND VALUE 'SO'.
            88 MQI-CMD-START-Q-BOTH VALUE 'SB'.
                                      VALUE 'SI', 'XI'.
           88 MQI-CMD-Q-DUT
88 MQI-CMD-Q-BOTH
            88 MQI-CMD-Q-IN
                                      VALUE 'SO', 'XO'.
                                     VALUE 'SB', 'XB'.
       05 FILLER PIC X VALUE SPACE.
05 MQI-CMD-QUEUE-NAME PIC X (48) VALUE SPACES.
       05 MQI-CMD-STATION-NAME
                                  REDEFINES
            MQI-CMD-QUEUE-NAME PIC X(48).
*--RETURNED INFO ONLY ON CICS LINK
    02 MQI-CMD-RETURNED-AREA.
       05 MQI-CMD-RC
                                   PIC S9(4) COMP VALUE ZERO.
        88 MQI-CMD-RC-OK
                                                 VALUE ZERO.
```

```
88 MQI-CMD-RC-DUPLICATE-FUNC
                                                VALUE +4.
            88 MQI-CMD-RC-NAME-INVALID
                                                VALUE +10.
            88 MQI-CMD-RC-SYS-NOT-ACTIVE
                                                VALUE +80.
            88 MQI-CMD-RC-ERRORS
                                                VALUE +90.
            88 MQI-CMD-RC-HELP
                                                VALUE +99.
            05 MQI-CMD-ERROR-LINE.
             10 MQI-CMD-ERROR-PREFIX PIC XXX VALUE 'MQM'.
             10 MQI-CMD-ERROR-CODE PIC X(6) VALUE SPACES.
             10 FILLER
                                   PIC X VALUE SPACE.
             10 MQI-CMD-ERROR-TEXT PIC X(40) VALUE SPACES.
             10 FILLER
                          PIC X VALUE SPACE.
             10 MQI-CMD-ERROR-NAME PIC X(48) VALUE SPACES.
     * - END -
                  *** COPYBOOK: MQICMD ***
     *-----*
The following sample program is an example of how to use MQICMD.C.
      IDENTIFICATION DIVISION.
      PROGRAM-ID. TESTCMD.
      AUTHOR.
                  IBM.
     DATE-COMPILED.
     * SUMMARY CHANGES:
     * CHANGE DATE PGM COMMENT
     *******************
      ENVIRONMENT DIVISION.
      CONFIGURATION SECTION.
      DATA DIVISION.
      WORKING-STORAGE SECTION.
      01 WS-QCLOSED PIC X(20) VALUE 'Queue closed OK.'.
      01 WS-QNCLOSED PIC X(20) VALUE 'Queue not closed.'.
         COPY MOTCMD.
     LINKAGE SECTION.
      PROCEDURE DIVISION.
      0000-MAIN-LINE.
         MOVE 'QL.VSEP' TO MQI-CMD-QUEUE-NAME
         SET MQI-CMD-STOP-Q-BOTH TO TRUE
         EXEC CICS LINK
                  PROGRAM('MQPCMD')
                  COMMAREA (MQI-COMMAND-LINE)
                 LENGTH (LENGTH OF MQI-COMMAND-LINE)
         END-EXEC
         EVALUATE TRUE
           WHEN MQI-CMD-RC-OK
                EXEC CICS WRITE OPERATOR
                         TEXT(WS-QCLOSED)
```

```
TEXTLENGTH (LENGTH OF WS-QCLOSED)
             END-EXEC
       WHEN OTHER
             EXEC CICS WRITE OPERATOR
                       TEXT(WS-QNCLOSED)
                       TEXTLENGTH (LENGTH OF WS-QNCLOSED)
             END-EXEC
    END-EVALUATE
0000-RETURN.
    EXEC CICS RETURN
    END-EXEC
    GOBACK.
```

Background batch modules

The PRD2.MQSERIES library contains all the sample code and JCL, including the MQJUTILY.Z example background batch job.

MQJUTILY.Z contains the MQPUTIL program, which performs the following functions:

- Prints the system, queue, and channel definitions from a configuration file.
- Prints the SYSTEM.LOG file in a formatted report.
- Updates all channels with a new starting MSN.
- · Updates a configuration file for dual queues. It makes all dual queues into a primary queue.
- Prints new Help Facility error information.

The MQPUTIL program uses the CONFIG DLBL for the MQSeries configuration VSAM file, if the PRINT LOG command is used. The MQPUTIL program uses the following general syntax:

Table 7. MQPUTIL program general syntax		
Column	Content	
1 to 5	Command name	
6	Space	
7 to 18	Subcommand	
19	Space	
20	Arguments	

MQPUTIL program

The supplied MQPUTIL program has three commands, which are:

- PRINT
- RESET
- DUALQ

Note: You must run the MQPUTIL program once for each command that you require.

PRINT

PRINT has three options:

CONFIG

Prints the full MQSeries configuration using the sample DLBL provided.

LOG

Prints the system log in a formatted report using the sample DLBL provided.

MESSAGES

Prints a Help Facility resolution report.

RESET

RESET has two options:

MSN nnnnnnn

Resets all channel numbers to nnnnnnn

CHECKPOINT

Resets all channel checkpoint values to zero.

RESET CHECKPOINT causes the channel records to be updated with a new checkpoint value. This causes the current MSN values to be maintained when MQSeries is started.

MQSeries compares the latest checkpoint value for a channel against that of the updated channel date and time for a queue record. If the queue record has a higher value, the MSN in the queue record is used. Therefore, whichever checkpoint value was taken last becomes the current MSN when MQSeries is started.

If the MQPUTIL program is used to perform the RESET CHECKPOINT function, no queue scan is performed.

DUALQ

DUALQ has the following option:

TAKEOVER dual_queue_name

Allows the dual queue specified to become the primary queue, using the following process:

- 1. The configuration file points to the cluster hosting the dual queue instead of to the cluster hosting the primary queue.
- 2. All message headers in the dual queue are modified to contain the name of the primary queue instead of the name of the dual queue.

This command may be used when a local queue becomes unavailable, for example, when input or output errors occur, and a dual queue has been defined.

Note: You are recommended to backup the configuration file, using the VSAM REPRO command, before using this command, because the file will be changed. The configuration file can be restored when you have repaired the failure.

Using the batch interface

Unlike MQSeries for other platforms, MQSeries for VSE/ESA is implemented as a CICS subsystem. This means that access to MQSeries objects using the message queue interface (MQI) is restricted to CICS applications. To avoid this limitation, MQSeries for VSE/ESA provides an interface for batch programs.

The batch interface is designed to standardize the programming style of CICS and batch programs. From a programming point of view, batch programs use calls exactly the same way as CICS programs, that is, MQSeries batch programs issue calls such as MQCONN, MQOPEN, and MQPUT to access MQSeries objects.

Because MQSeries objects are ultimately under the control of the CICS subsystem, calls issued by batch programs are passed to the CICS partition for processing. This is achieved using cross partition communication calls (XPCC). Batch programs are not concerned with XPCC, because all relevant logic is built into MQI calls.

MQSeries for VSE/ESA provides a special CICS transaction, MQBI, that must be running to process MQI calls issued by batch programs. This transaction must be running for the batch interface to be available. MQBI waits for MQCONN calls issued by batch programs. When these are received, MQBI starts a second transaction, MQBX, which issues all MQI calls on behalf of the batch program. There is one MQBX instance for each active batch connection.

The MQBX transaction runs for the duration of the logical MQSeries connection, that is, it runs until the batch program issues an MQDISC. If a batch program issues a second MQCONN call, the batch interface starts a second MQBX transaction for the duration of that MQSeries connection. This design allows batch programs to create logical units of work. It also means that multiple batch programs (including multiple VSE subtasks) can establish concurrent connections to the MQSeries queue manager.

Normally, the MQSeries for VSE/ESA message queue interface does not provide the MQCMIT and MQBACK calls, because CICS programs can issue SYNCPOINT and SYNCPOINT ROLLBACK, respectively. However, for the batch interface, MQCMIT and MQBACK are meaningful, and therefore these calls are available as part of the MQI for batch programs.

Note: Using the batch interface adds a performance overhead, because MQI calls issued from batch programs are transferred to mirror CICS transactions.

There are two notable limitations when using the batch interface:

- The interface only supports message lengths of up to 250k.
- You can run only one batch interface per host, even if there are multiple queue managers on a single VSE machine.

Starting the batch interface

The batch interface is started by running the MQBI transaction. This can be done in native CICS, or by configuring CICS to run the batch interface start program (MQPSTBI) during post initialization. MQBI is a long-running CICS transaction that coordinates multiple simultaneous batch connections to the MQSeries queue manager.

Stopping the batch interface

The batch interface can be stopped normally in one of three ways:

- · in native CICS
- · from a batch program
- · during CICS system shutdown

The batch interface can be stopped abnormally by shutting down CICS with the immediate option, or by purging or forcing the MQBI transaction. The MQBISTOP sample program provides an example of stopping the interface from a batch program.

How to use the batch interface

 Issue MQSeries functions in your batch program, just as you do in CICS programs. For example:

```
CALL 'MQCONN' USING
QM-NAME-AREA
HCONN-ADDR-AREA
CCODE-ADDR-AREA
RCODE-ADDR-AREA.
```

2. Link-edit your program by including module MQBIBTCH. For example:

```
// JOB GEGETST
// OPTION CATAL
PHASE MYPROG,*
// EXEC IGYCRCTL,....
your program here
/*
INCLUDE MQBIBTCH
// EXEC LNKEDT
/&
```

- 3. Start the CICS interface, using the transaction MQBI.
- 4. Run your batch program.

Data integrity

To test for data integrity the following functions are used:

- MQCMIT commits all changes. This forces a CICS SYNCPOINT to be issued by the mirror transaction.
- MQBACK rolls back all changes. The CICS mirror transaction issues EXEC CICS SYNCPOINT ROLLBACK.

For both functions the syntax is as follows:

```
CALL 'funct' USING
HCONN-ADDR-AREA
CCODE-ADDR-AREA
RCODE-ADDR-AREA.
```

Notes:

- 1. None of the passed parameters is actually tested or used.
- Under CICS, updates are not automatically committed. However, if a batch program issues the MQDISC call while there are uncommitted requests, an implicit syncpoint occurs.

Verifying the batch interface

The batch program MQBICALL has been provided for this purpose. You can use the following job as a test:

```
// JOB CALLER
// LIBDEF *,SEARCH=(PRD2.MQMSERIES,PRD2.SCEEBASE)
* Put 5 messages into queue: GEGE
// EXEC MQBICALL
PUT 005 GEGE
/*
/. END
/&
```

Restrictions on using the batch interface.

- Only one instance of the interface can be running on a VSE host, regardless of the number of MQSeries queue managers. The last activated instance is the current instance.
- 2. Message lengths are restricted to 250k.
- 3. The MQINQ and MQSET MQI calls are limited as follows:
 - · A maximum of 10 selectors.
 - A maximum of 10 integer attributes.
 - · 500 characters for character attribute buffer.

VSAM file maintenance

All files used by MQSeries are VSAM clusters. Most of these contain queues and need to be reorganized from time to time.

A queue is an ordered suite of VSAM records in a KSDS organization. Each record key is 56 bytes long, 48 being for the queue name, and eight for the Queue Sequence Number (QSN) and other information. This QSN is assigned sequentially, resulting in all keys being created in ascending order.

Even when a queue record is physically deleted from a queue, the space it occupies is not reclaimed due to the way VSAM works. Therefore, unless you reclaim the space used by these records, there is the possibility that you will obtain a VSAM "space full" condition.

The queue dump facility allows you to rebuild an MQSeries VSAM queue file. This eliminates processed messages and fully regains VSAM freespace.

There are three ways to reclaim the space of deleted messages:

1. Use the MQPREORG utility.

I

- 2. Perform a VSAM DELETE and DEFINE to recreate the VSAM dataset. Only do this if your queue is empty. If you have multiple queues in a single VSAM file (not recommended), all queues should be empty.
- 3. Use the automatic reorganization feature available with your queue definition. Automatic reorganization is available only for single queues defined in a single VSAM file.

Delete all function

On the Maintain Queue Records screen (see "Queue maintenance" on page 79), there is a function called "Delete All". This function physically deletes all messages, and resets the QSN to one, in order to reclaim freed space.

This is a useful tool to maintain the system log file for MQSeries. The advantage of this function is that it is an online function requiring no other manual operation.

Attention: Note that this function deletes all messages and should not be used on queue files that contain undelivered messages.

Operation

- 1. On the Start/Stop Queue Control screen, stop the desired queue; see Figure 31 on page 73.
- 2. If the desired queue is a transmission queue, stop only the inbound direction first. When the queue depth reaches zero, stop the outbound direction and close the associated sender channel.
- If the desired queue is a destination queue with trigger capability, close the associated receiver channel.
- 4. On the Maintain Queue Records screen enter the queue name, together with a function of A, and press the PF6 (Update) function key; see Figure 35 on page 79.
- Press the Enter key to display the result.
- 6. After "Queue Processing Finished" is displayed, start the reorganized queue on the Start/Stop Queue control screen.

MQPREORG function

MQSeries includes a batch program utility called MQPREORG, and sample JCL to run MQPREORG.

This utility can be used as a nightly, or weekly, queue maintenance facility on any number of queue files. You can also specify a date and time to carry out the procedure. The utility accepts the queue name from SYSIPT and the name of the VSAM file from DLBL.

All messages are ignored, except those marked as "Written" (to be delivered after a specified date and time) on the specified queue. The retained messages are resequenced and placed in a work file.

After the VSAM cluster is deleted and redefined, the retained and resequenced messages are copied back into it. If none of the written messages is to be retained, you can use a "delete-and-define" IDCAMS JCL to do the job.

Multiple queues sharing a VSAM cluster

Attention: Although it is possible for MQSeries for VSE/ESA queues to share the same VSAM file cluster, this is **not** advised. To give maximum independence to data, each queue should be assigned a unique VSAM file cluster.

This is particularly important if the queue is defined for automatic reorganization. See "Creating local queues" on page 53.

If there is more than one queue defined in a VSAM cluster, all queues have to be processed before deleting and recreating this cluster. Otherwise, records from unprocessed queues will be lost.

To help you reorganize all queues, you may use the "ALL" option instead of the queue name, as follows:

```
// EXEC MQPREORG
ALL
/*
```

To reorganize a specific queue, enter one of the following commands:

```
// EXEC MQPREORG
LQ.INVOICE
/*

or

// EXEC MQPREORG
LQ.INVOICE YYYYNNDDHHMMSS
/*
```

where:

```
YYYY Is the year

NN Is the month

DD Is the day

HH Is the hour

MM Is the minute

SS Is the second
```

Reorganizing queue files

This procedure is to be used only when the queue manager is not running.

- If CICS is running, use CEMT to shut down and close the VSAM files you are going to process.
- 2. Modify the sample JCL to include your system parameters and reorganization requirements.
- 3. Process the job to run the batch program utility, MQPREORG, to reorganize the VSAM files and reclaim all freed space.
- 4. If you performed step 1, use CEMT to open and enable the processed VSAM files.

Sample JCL to run MQPREORG

```
* ** JOB JNM=MQJREORG, DISP=D, CLASS=0
* ** LST DISP=H,CLASS=Q,PRI=3
// JOB MQJREORG - Re-Organize MQ/Series for VSE/ESA queues.
     IMPORTANT IMPORTANT IMPORTANT
   Please change:
                "* ** JOB" to "* $$ JOB"
                "* ** LST" to "* $$ LST"
                "* ** EOJ" to "* $$ EOJ"
   Fields filed with ?volid? have also to be modified to suit the *
  user specifications.
   This job deletes delivered messages from an MQSeries queue in *
   order to reclaim the DASD freed space.
   INPUT to MQPREORG:
   (only one statement is allowed, delimited by one or more spaces)*
     1. Any QUEUE name delimited by one or more spaces
        (In this JCL, only queue OS2 LOCAL is to be processed)
        If there are any other queues in the same cluster,
        they will be echoed into OUTPUTQ.
     2. If you want to process EVERY queue in a cluster,
        please key in "ALL ".
   This sample assumes we want to reorganize queues defined to the \star
   VSAM cluster MQIF002. Changes must be made for other clusters. *
* -----*
* Licensed Materials - Property of IBM
* 5686-A06
* (C) Copyright IBM Corp. 1998
* US Government Users Restricted Rights - Use, duplication or
* disclosure restricted by GSA ADP Schedule Contract with IBM Corp. *
* -----*
// DLBL INPUTQ, 'MQSERIES.MQFI002',, VSAM, CAT=MQMCAT
// DLBL OUTPUTQ, 'MQSERIES.WORK.QUEUE',, VSAM, CAT=MQMCAT
// EXEC IDCAMS, SIZE=AUTO
/*
                                                             */
 /*
                    VERIFY VSAM FILE
                                                             */
 /*
         VERIFY FILE(INPUTQ)
         IF MAXCC > 0 THEN CANCEL /* This means Cluster in use */
         DELETE
                 (MOSERIES.WORK.QUEUE)
                  CL ERASE PURGE CAT(?CAT?)
         SET MAXCC = 0
         DEFINE CLUSTER
                 (NAME (MQSERIES.WORK.QUEUE)
                  CYLINDERS (10 10)
                  VOLUMES (?volid?)
                  NONINDEXED)
               DATA
                 (NAME (MQSERIES.WORK.QUEUE.DATA)
                  RECORDSIZE (2048 32048)
                  CISZ (8096))
```

```
CAT (?CAT?)
// IF $MRC GT 0 THEN
// GOTO WRAPUP
// LIBDEF PHASE, SEARCH=(PRD2.MQSERIES, PRD2.SCEEBASE)
// EXEC MQPREORG,SIZE=AUTO
OS2_LOCAL
// IF $MRC GT 0 THEN
// GOTO WRAPUP
// EXEC IDCAMS,SIZE=AUTO
          DELETE
                  (MQSERIES.MQFI002)
                    CLUSTER NOERASE PURGE CATALOG (?CAT?)
     SET MAXCC = 0
          DEF CLUSTER(NAME(MQSERIES.MQFI002)
              FILE (MQFI002)
              VOL(?volid?)
              RECORDS (3000 100)
              RECORDSIZE (200 4089)
              INDEXED
              KEYS (52 0)
              SHR(2))
              DATA (NAME (MQSERIES.MQFI002.DATA) CISZ(4096))
              INDEX (NAME (MQSERIES.MQFI002.INDEX) CISZ(1024))
              CATALOG(?CAT?)
          IF LASTCC > 0 THEN CANCEL
  /*
                                                                 */
  /*
             Execute REPRO only of the define was OK.
                                                                 */
         REPRO INFILE(OUTPUTQ) OUTFILE(INPUTQ)
         IF LASTCC > 0 THEN CANCEL
                                                                 */
  /*
                 Delete only if REPRO was OK.
                                                                 */
                                                                  */
         DELETE
                  (MQSERIES.WORK.QUEUE)
                    CL ERASE PURGE CAT(?CAT?)
/. WRAPUP
/&
* ** E0J
```

Chapter 6. Problem determination

This chapter suggests reasons for some of the problems you may have using MQSeries for VSE/ESA. The process of problem determination is that you start with the symptoms and trace them back to their cause.

Not all problems can be solved immediately, for example, performance problems caused by the limitations of your hardware. Also, if you think that the cause of the problem is in the MQSeries code, contact your IBM Support Center.

The cause of your problem could be in:

- · MQSeries setup and local queue operation
- · The network
- The application
- · Other areas of investigation

The sections that follow raise some fundamental questions that you need to consider. Work through the questions, making a note of anything that might be relevant to the problem.

MQSeries setup and local queue operation

You should ensure that MQSeries for VSE/ESA is installed correctly and working with local queues before you investigate any other problems.

Has MQSeries run successfully before?

If MQSeries has not run successfully before, it is likely that you have not yet set it up correctly. See "MQSeries installation verification test" on page 21 to check that you have carried out all the steps correctly, and set up a SYSTEM.LOG queue as follows:

- 1. Define a queue name as SYSTEM.LOG using:
 - a. A physical file name MQFLOG using the file name from the file control table
 - b. A maximum queue depth of 1 000 000

See step 3d on page 20 and step 3f on page 20 in "MQSeries installation verification test" on page 21 for information about defining a queue.

2. Enter SYSTEM.LOG as the object name with a valid QSN number.

You can browse the log queue by selecting 4, Browse Queue Records, on the Master Terminal Main Menu, as described in "Browse function" on page 85.

See "Global system definition" on page 48 for more information.

© Copyright IBM Corp. 1995, 2000

Is local queue operation working?

This may require the creation of a local queue definition as described in "MQSeries initialization" on page 18. In addition, check that the VSAM files referenced in the queue definition are open and correctly enabled.

Use:

CEMT INQUIRE FILE (filename)

to ensure that the VSAM file associated with the queue is accessible.

Use the instructions described in "Local queue verification test" on page 22 to test a local queue. Ensure that you can:

- Put and get messages to the local queue, using the supplied test transaction
- Browse the gueue correctly using the MQMT System Administration Browse function.

Network problems

Before MQSeries for VSE/ESA can use an inbound or outbound channel connection to an SNA-connected MQSeries platform, a connection must already be established between CICS/VSE and the remote platform.

The person responsible for the VTAM and CICS definitions in your enterprise should perform the following investigations.

Investigating SNA problems

If an attempt to start a channel fails, it may be the result of a session failure. If it is not possible to establish a session between CICS and the LU for the remote channel endpoint, either before or during the channel attempting to start, the connection fails.

Enter the following command if you suspect that a session failure is causing the problem:

```
D NET, ID=<remote lu name>, E
```

This gives details of the LU which should be in session with CICS, and also lists any sessions it currently has.

Notes:

- 1. Look at the session limit for the LU. If it is shown as one for an independent LU, there is a problem with the SNA definitions.
- 2. See if <minor node name> is listed amongst the sessions. If it is, there is a session between the LU and CICS. This indicates that the problem may not be at the network level, or that there are insufficient sessions between the two LUs to support a new channel request.

Enter the command again, to see whether for this session, the send and receive counts have changed, indicating the session is in use.

If the command returns "PARAMETER VALUE INVALID", this means that VTAM does not know the <remote lu name>. Either you entered the name incorrectly, or VTAM cannot locate it. Try defining the name again and attempt to start the channel.

If VTAM is able to display <remote lu name>, try the following command in CICS:

```
CEMT I CONN(<remote conn>)
```

This shows the status of the connection from CICS to the remote system. Next to the entry is an indication showing it to be INService or OUTservice and ACQuired or RELeased. The status needs to be Inservice and Acquired.

```
CEMT I MODE CONN(<remote conn>)
```

This command displays the status of the mode names associated with the connection. For connections supporting parallel sessions, there will be at least two mode names, SNASVCMG and <logmode 1>, showing the number of active sessions for each.

If the SNASVCMG group has no sessions active, the connection is in a RELeased state, rather than an ACQuired state.

These sessions are SNA services manager sessions, and not used by MQSeries channels. However, at least one of the two needs to be active for the connection to be usable.

If the remote LU has been incorrectly defined, so that it has a session limit of one, it is possible that one SNASVSMG session is active, but that no other sessions can be established, including those required by the MQSeries channel.

The < logmode 1> sessions may be used by MQSeries channels.

For single session connections, one mode name, <logmode 2>, is shown with just one session in the group.

The MQSeries channel must have been set up to use the logon mode <logmode 1>, or <logmode 2>, as appropriate.

Investigating TCP/IP problems

Is TCP/IP able dynamically to establish a session between modes in the network? Use the following instruction to test a connection to a remote TCP/IP node:

[ping.nodename]

If you are unable to "ping" the remote TCP/IP node successfully, inform your VSE/ESA systems programmer who installed TCP/IP.

Does the problem affect specific parts of the network?

You might be able to identify specific parts of the network that are affected by the problem (remote queues, for example). If the link to a remote message queue manager is not working, the messages cannot flow to a remote queue.

Check that the connection between the two systems is available, and that the intercommunication component of MQSeries has been started.

Check that messages are reaching the transmission queue, and check the local queue definition of the transmission queue and any remote queues.

Have you made any network-related changes, or changed any MQSeries definitions, that might account for the problem?

Applications

The errors in the following list illustrate the most common causes of problems encountered while running MQSeries programs. You should consider the possibility that the problem with your MQSeries system could be caused by one or more of these errors:

- Assuming that gueues can be shared, when they are in fact exclusive.
- Passing incorrect parameters in an MQI call.
- Passing insufficient parameters in an MQI call. This may mean that MQI cannot set up completion and reason codes for your application to process.
- Failing to check return codes from MQI requests.
- Passing variables with incorrect lengths specified.
- Passing parameters in the wrong order.
- Failing to initialize MsgId and CorrelId correctly.

Are there any error messages?

MQSeries uses the system log to capture messages concerning the operation of MQSeries itself, the queue manager, and error data coming from the channels that are in use. Check the system log to see if any messages have been recorded that are associated with your problem.

See "System log" on page 114 for information about the contents of the system log.

Are there any return codes explaining the problem?

If your application gets a return code indicating that a Message Queue Interface (MQI) call has failed, refer to the MQSeries Application Programming Reference manual for a description of that return code.

Can you reproduce the problem?

If you can reproduce the problem, consider the conditions under which it is reproduced:

- Is it caused by a command or an equivalent administration request? Does the operation work if it is entered by another method? If the command works if it is entered on the command line, but not otherwise, check that the command server has not stopped.
- Is it caused by a program? Does it fail on all MQSeries systems and all gueue managers, or only on some?
- Can you identify any application that always seems to be running in the system when the problem occurs? If so, examine the application to see if it is in error.

Have any changes been made since the last successful run?

When you are considering changes that might recently have been made, think about the MQSeries system, and also about the other programs it interfaces with, the hardware, and any new applications. Consider also the possibility that a new application that you are not aware of might have been run on the system.

- · Have you changed, added, or deleted any queue definitions?
- Have you changed or added any channel definitions? Changes may have been made to either MQSeries channel definitions or any underlying communications definitions required by your application.
- Do your applications deal with return codes that they might get as a result of any changes you have made?

Has the application run successfully before?

If the problem appears to involve one particular application, consider whether the application has run successfully before.

Before you answer Yes to this question, consider the following:

- Have any changes been made to the application since it last ran successfully? If so, it is likely that the error lies somewhere in the new or modified part of the application. Take a look at the changes and see if you can find an obvious reason for the problem. Is it possible to retry using a back level of the application?
- Have all the functions of the application been fully exercised before?

Could it be that the problem occurred when part of the application that had never been invoked before was used for the first time? If so, it is likely that the error lies in that part of the application. Try to find out what the application was doing when it failed, and check the source code in that part of the program for errors.

If a program has been run successfully on many previous occasions, check the current queue status, and the files that were being processed when the error occurred. It is possible that they contain some unusual data value that causes a rarely used path in the program to be invoked.

Does the application check all return codes?

Has your MQSeries system been changed, perhaps in a minor way, such that your application does not check the return codes it receives as a result of the change. For example, does your application assume that the queues it accesses can be shared? If a queue has been redefined as exclusive, can your application deal with return codes indicating that it can no longer access that queue?

Does the application run on other MQSeries systems?

Could it be that there is something different about the way that this MQSeries system is set up which is causing the problem? For example, have the queues been defined with the same message length or priority?

If the application has not run successfully before

If your application has not yet run successfully, you need to examine it carefully to see if you can find any errors.

Before you look at the code, and depending upon which programming language the code is written in, examine the output from the translator, or the compiler and linker, if applicable, to see if any errors have been reported.

If your application fails to translate, compile, or link, it will also fail to run if you attempt to invoke it.

If the documentation shows that each of these steps was accomplished without error, you should consider the coding logic of the application. Do the symptoms of the problem indicate the function that is failing and, therefore, the piece of code in error? See "Applications" on page 104 for some examples of common errors that cause problems with MQSeries applications.

Using the MQSeries API monitor

By selectively using the MQSeries API monitor, you can:

- · Track precisely which MQSeries API issues an application
- Establish which return codes are passed

The MQSeries API monitor is started and stopped using the MQMT system administration transaction option 2.1, which is used to toggle the API monitor on and off.

```
08/07/2000
                    IBM MQSeries for VSE/ESA Version 2.1.1
                                                                        IYBPZS01
10:31:09
                        Start / Stop Queue
                                                                        VSE1
MOMMSS
                                                                        A004
                            System Information
           System Status
                           : SYSTEM IS ACTIVE
           Queue Status
                            : Queuing System is active.
           Channel Status : Channel System is active.
Monitor Status : Monitor is not active.
                          Single Queue Request
           Queue Name
           Function
                                      S=Start, X=Stop, R=Refresh from Config
           Mode
                                      I=Inbound, O=Outbound, B=Both
                            :
           INBOUND Status
           OUTBOUND Status
                            All Queues Request
           Function
                                     S=Start, X=Stop, or M=Monitor
                            : M
MONITOR STARTED.
ENTER=Display
                    PF2 = Oper Menu
                                         PF3 = Exit
                                                                PF6 = Update
```

Figure 42. API monitor

Once the API monitor is started, the application to be tested can be processed, and the API monitor stopped.

Note: The API monitor should be started for limited periods only. It traces the processing of all running applications, and consequently makes heavy usage of system resources.

After the API monitor is toggled off, the SYSTEM.MONITOR queue can be browsed using the MQMT system administration browse facility. Each message in the queue represents the result of an MQSeries API call.

```
08/07/2000
                        IBM MQSeries for VSE/ESA Version 2.1.1
                                                                                      IYBPZS01
11:16:43
                                 Browse Queue Records
                                                                                      VSE1
MQMDISP
                                   SYSTEM IS ACTIVE
                                                                                      A005
    Object Name: SYSTEM.MONITOR
                                                                      8, DD-MQF0001
    QSN Number : 00000006
                                                    0, LW-
                          Queue Data Record
                                PUT date/time : 19980812110156
GET date/time :
Record Status: Written.
Message Size : 00000428
Oueue line.
TSTPA004....
                                                 OPEN
                                                           ....e.....e......
     VSEP
                                                                 QL.VSEP
                          QL.VSEP
Information displayed.
5686-A06 (C) Copyright IBM Corp. 1998, 2000 All Rights Reserved.

ENTER = Process PF2 = Main Menu PF3 = Quit PF4 = Next PF5 = Prior
PF7 = Up PF8 = Down PF9=Hex/Char PF10=Txt/Head PF12 = Monit
                                                                               PF12 = Monito
```

Figure 43. API monitor - browse

An MQOPEN request is displayed in Figure 43. However, for more information, display the text in hexadecimal format, as shown in Figure 44.

```
08/07/2000
            IBM MQSeries for VSE/ESA Version 2.1.1
                                           IYBPZS01
                Browse Queue Records
11:16:02
                                           VSF1
MQMDISP
                  SYSTEM IS ACTIVE
                                           A005
  Object Name: SYSTEM.MONITOR
  QSN Number: 00000006
                  LR-
                                   8, DD-MQF0001
                          0, LW-
             Queue Data Record
                PUT date/time : 19980812110156
Record Status : Written.
Message Size : 00000428
                  GET date/time :
Queue line.
TSTPA004...
              01
                         OPFN
                                              0000
EEEDCFFF000B444444444444FF44444444444444DDCD4444031981000319820000000000
0048
                                     QL.VSEP
QL.VSEP
                                              0090
Information displayed.
  5686-A06 (C) Copyright IBM Corp. 1998, 2000 All Rights Reserved.
ENTER = Process PF2 = Main Menu PF3 = Quit PF4 = Next PF5 = Prior
        PF8 = Down PF9=Hex/Char PF10=Txt/Head
                                       PF12 = Monitor
```

Figure 44. API monitor - hexadecimal format

The layout of the displayed message is as follows:

```
01 MQ-MONITOR-RECORD.
   MQ-MON-TOK-RECORD.

05 MQ-MON-TRAN-ID PIC X(4) VALUE SPACES.

05 MQ-MON-TERM-ID PIC X(4) VALUE SPACES.

05 MQ-MON-CICS-TASKN PIC S9(8) COMP VALUE ZERO.

05 FILLER PIC X(12) VALUE SPACES.
   05 MQ-MON-SYSTEM-NUM PIC 99 VALUE 01.
05 FILLER PIC X(14) VALUE SPACES.
05 MQ-MON-FUNCTION PIC X(4) VALUE SPACES.
88 MQ-MON-CONNECT VALUE 'CONN', 'CO
                                                    VALUE 'CONN', 'CONI'
                                                         'MCCO'.
        88 MQ-MON-CONNECT-VIA-APPL VALUE 'CONN', 'CONI'.
        88 MQ-MON-CONNECT-VIA-INTERFACE VALUE 'CONI'.
       88 MQ-MON-MCP-CONNECT VALUE 'MCCO'.
88 MQ-MON-OPEN VALUE 'OPEN'.
88 MQ-MON-PUT VALUE 'PUT '.
88 MQ-MON-INQ VALUE 'INQ '.
88 MO-MON-GET VALUE 'GET '.
       88 MQ-MON-PUT
88 MQ-MON-INQ
88 MQ-MON-GET
88 MQ-MON-CLOSE
                                                  VALUE 'GET
                                                   VALUE 'CLOS'.
        88 MQ-MON-DISCONNECT
                                                  VALUE 'DISC'.
                                        PIC X(4) VALUE SPACE.
    05 FILLER
    05 MQ-MON-START-ABSTIME PIC S9(15) COMP-3 VALUE ZERO.
    05 MQ-MON-END-ABSTIME PIC S9(15) COMP-3 VALUE ZERO.
    05 MQ-MON-RESULTS.
         10 MQ-MON-CCODE PIC S9(8) COMP VALUE ZERO.
10 MQ-MON-RCODE PIC S9(8) COMP VALUE ZERO.
    05 FILLER
                                        PIC X(12) VALUE SPACES.
    05 MQ-MON-FUNCTION-DEP-INFO VALUE SPACES.
         10 MQ-MON-QM-NAME PIC X(48).
         10 MQ-MON-Q-NAME PIC X(48).
         10 MQ-MON-RESOLVED-Q PIC X(48).
         10 FILLER
                                           PIC X(200).
```

It is possible to follow the flow of MQSeries API calls using a specific application. The application is identified by its CICS transaction code, terminal identifier, and CICS task number.

The specific MQSeries API calls are identified, together with the queue manager name, queue name, and condition and return codes.

Ensure that you toggle the MQSeries API monitor off after use.

Other areas of investigation

Perhaps the preliminary checks have enabled you to find the cause of the problem. If so, you should now be able to resolve it, possibly with the help of other books in the MQSeries library (see "Bibliography" on page 263) and in the libraries of other licensed programs.

If you have not yet found the cause, you must start to look at the problem in greater detail.

The purpose of this section is to help you identify the cause of your problem if the preliminary checks have not enabled you to find it.

When you have established that no changes have been made to your system, and that there are no problems with your application programs, choose the option that best describes the symptoms of your problem.

If none of these symptoms describe your problem, consider whether it might have been caused by another component of your system.

Have you obtained incorrect output?

In this book, "incorrect output" refers to your application:

- Not receiving a message that it was expecting
- · Receiving a message containing unexpected or corrupted information
- Receiving a message that it was not expecting, for example, one that was destined for a different application

In all cases, check that any queue or queue manager aliases that your applications are using are correctly specified and accommodate any changes that have been made to your network.

If an MQSeries error message is generated, all of which are prefixed with the letters "MQI," you should look in the system log. See "System log" on page 114 for further information.

Does the problem occur at specific times of the day?

If the problem occurs at specific times of day, it could be that it is dependent on system loading. Typically, peak system loading is at mid-morning and mid-afternoon, so these are the times when load-dependent problems are most likely to occur. (If your MQSeries network extends across more than one time zone, peak system loading might seem to occur at some other time of day.)

Is the problem intermittent?

An intermittent problem could be caused by failing to take into account the fact that processes can run independently of each other. For example, a program may issue an MQGET call, without specifying a wait option, before an earlier process has completed. An intermittent problem may also be seen if your application tries to get a message from a queue while the call that put the message is in-doubt (that is, before it has been committed or backed out).

Have you applied any service updates?

If a service update has been applied to MQSeries, check that the update action completed successfully and that no error message was produced.

- Did the update have any special instructions?
- Was any test run to verify that the update had been applied correctly and completely?
- Does the problem still exist if MQSeries is restored to the previous service level?
- If the installation was successful, check with the IBM Support Center for any patch error.

 If a patch has been applied to any other program, consider the effect it might have on the way MQSeries interfaces with it.

Does the problem affect only remote queues?

If the problem affects only remote queues, check the following:

- Check that required channels have been started and are triggerable.
- Check that the programs that should be putting messages to the remote queues have not reported problems.
- If you use triggering to start the distributed queuing process, check that the transmission queue has triggering set on.
- Check the system log and VSE console for messages indicating channel errors or problems.

See the MQSeries Intercommunication book for information about how to define channels.

Is your application or MQSeries for VSE/ESA running slowly?

MQSeries for VSE/ESA runs as a subsystem, with a CICS partition, on the VSE operating system. The VSE operating system itself may be a second-level client on a VM machine. This complexity means that a performance problem can exist in any of these components.

MQSeries for VSE/ESA is sensitive to the CICS environment and availability of CICS resources. CICS performance problems are a specialized area requiring detailed analysis. Investigate these problems with the assistance of your CICS systems programmer.

MQSeries for VSE/ESA utilizes VSAM files under VSE. After prolonged use these files tend to fragment into several VSAM extents. This can be viewed with the VSE ICCF File and Catalog Management facility. Any files that show multiple extents should be reallocated with IDCAMS as soon as it is convenient to do so.

If your application is running slowly, this could indicate that it is in a loop, or waiting for a resource that is not available.

This could also be caused by a performance problem. Perhaps it is because your system is operating near the limits of its capacity.

Operating system performance problems, for both VSE/ESA and VM, are a specialized area requiring detailed analysis. Investigate these problems with the assistance of your VSE/ESA or VM systems programmer.

A performance problem may be caused by a limitation of your hardware.

If you find that performance degradation is not dependent on system loading, but happens sometimes when the system is lightly loaded, a poorly designed application program is probably to blame. This could manifest itself as a problem that occurs only when specific queues are accessed.

The following symptoms might indicate that MQSeries is running slowly:

Your system is slow to respond to MQSeries commands.

 Repeated displays of the queue depth indicate that the queue is being processed slowly for an application with which you would expect a large amount of queue activity.

If the performance of your system is still degraded after reviewing the above possible causes, the problem may lie with MQSeries for VSE/ESA itself. If you suspect this, you need to contact your IBM Support Center for assistance.

Application design considerations

There are a number of ways in which poor program design can affect performance. These can be difficult to detect because the program can appear to perform well, while impacting the performance of other tasks. Several problems specific to programs making MQSeries calls are discussed in the following sections.

For more information about application design, see the MQSeries Application Programming Guide.

Effect of message length

Although MQSeries allows messages to hold up to 4 MB of data, the amount of data in a message affects the performance of the application that processes the message. To achieve the best performance from your application, you should send only the essential data in a message; for example, in a request to debit a bank account, the only information that may need to be passed from the client to the server application is the account number and the amount of the debit.

Searching for a particular message

The MQGET call usually retrieves the first message from a queue. If you use the message and correlation identifiers (*MsgId* and *CorrelId*) in the message descriptor to specify a particular message, the queue manager has to search the queue until it finds that message. Using the MQGET call in this way affects the performance of your application.

Queues that contain messages of different lengths

If the messages on a queue are of different lengths, to determine the size of a message, your application could use the MQGET call with the <code>BufferLength</code> field set to zero so that, even though the call fails, it returns the size of the message data. The application could then repeat the call, specifying the identifier of the message it measured in its first call and a buffer of the correct size. However, if there are other applications serving the same queue, you might find that the performance of your application is reduced because its second MQGET call spends time searching for a message that another application has retrieved in the time between your two calls.

If your application cannot use messages of a fixed length, another solution to this problem is to use the MQINQ call to find the maximum size of messages that the queue can accept, then use this value in your MQGET call. The maximum size of messages for a queue is stored in the <code>MaxMsgLength</code> attribute of the queue. This method could use large amounts of storage, however, because the value of this queue attribute could be as high as 4 MB, the maximum allowed by MQSeries for VSE/ESA.

Use of the MQPUT1 call

Use the MQPUT1 call only if you have a single message to put on a queue. If you want to put more than one message, use the MQOPEN call, followed by a series of MQPUT calls and a single MQCLOSE call.

Incorrect output

The term "incorrect output" can be interpreted in many different ways. For the purpose of problem determination within this book, the meaning is explained in "Have you obtained incorrect output?" on page 109.

Two types of incorrect output are discussed in this section:

- Messages that do not appear when you are expecting them
- Messages that contain the wrong information, or information that has been corrupted

Additional problems that you might find if your application includes the use of distributed queues are also discussed.

Messages that do not appear on the queue

If messages do not appear when you are expecting them, check for the following:

- · Has the message been put on the queue successfully?
 - Has the queue been defined correctly. For example, are the queue and maximum message length sufficiently large?
 - Is the queue enabled for putting?
 - Is the queue already full? This could mean that an application was unable to put the required message on the queue.
- Are you able to get any messages from the queue?
 - Do you need to take a syncpoint?
 - If messages are being put or retrieved within syncpoint, they are not available to other tasks until the unit of recovery has been committed.
 - Is your wait interval long enough?
 - You can set the wait interval as an option for the MQGET call. You should ensure that you are waiting long enough for a response.
 - Are you waiting for a specific message that is identified by a message or correlation identifier (MsgId or CorrelId)?

Check that you are waiting for a message with the correct MsgId or Correl Id. A successful MQGET call sets both these values to that of the message retrieved, so you may need to reset these values in order to get another message successfully.

Also, check whether you can get other messages from the queue.

- Can other applications get messages from the queue?
- Has another application got exclusive access to the gueue?

If you are unable to find anything wrong with the queue, and MQSeries is running, make the following checks on the process that you expected to put the message on to the queue:

- Did the application get started?
 If it should have been triggered, check that the correct trigger options were specified.
- · Did the application stop?
- Did the application complete correctly?
 Look for evidence of an abnormal end on the system log and VSE/ESA console.
- Did the application commit its changes, or were they backed out?

If multiple transactions are serving the queue, they can conflict with one another. For example, suppose one transaction issues an MQGET call with a buffer length of zero to find out the length of the message, and then issues a specific MQGET call specifying the MsgId of that message. However, in the meantime, another transaction issues a successful MQGET call for that message, so the first application receives a reason code of MQRC_NO_MSG_AVAILABLE. Applications that are expected to run in a multi-server environment must be designed to cope with this situation.

Consider that the message could have been received, but that your application failed to process it in some way. For example, did an error in the expected format of the message cause your program to reject it? If this is the case, refer to "Messages that contain unexpected or corrupted information."

Messages that contain unexpected or corrupted information

If the information contained in the message is not what your application was expecting, or has been corrupted in some way, consider the following points:

 Has your application, or the application that put the message onto the queue, changed?

Ensure that all changes are simultaneously reflected on all systems that need to be aware of the change.

For example, the format of the message data may have been changed, in which case both applications must be recompiled to pick up the changes. If one application has not been recompiled, the data will appear corrupt to the other.

Is an application sending messages to the wrong queue?

Check that the messages your application is receiving are not really intended for an application servicing a different queue.

If your application has used an alias queue, check that the alias points to the correct queue.

Has the trigger information been specified correctly for this queue?
 Check that your application should have been started; or should a different application have been started?

If these checks do not enable you to solve the problem, you should check your application logic, both for the program sending the message, and for the program receiving it.

Problems with incorrect output when using distributed queues

If your application uses distributed queues, you should also consider the following points:

- Has MQSeries been correctly installed on both the sending and receiving systems, and correctly configured for distributed queuing?
- Are the links available between the two systems?

Check that both systems are available, and connected to MQSeries. Check that the connection between the two systems, and the channels between the two queue managers, are active.

- Is triggering set on in the sending system?
- Is the message you are waiting for a reply message from a remote system? Check that triggering is activated in the remote system.
- Is the queue already full?

This could mean that an application was unable to put the required message onto the queue. If this is so, check if the message has been put onto the dead-letter queue.

The dead-letter queue header contains a reason or feedback code explaining why the message could not be put onto the target queue. See the MQSeries Application Programming Reference manual for information about the dead-letter queue header structure.

- Is there a mismatch between the sending and receiving queue managers? For example, the message length could be longer than the receiving queue manager can handle.
- Are the channel definitions of the sending and receiving channels compatible? For example, a mismatch in sequence number wrap stops the distributed queuing component. See the MQSeries Intercommunication book for more information about distributed queuing.

System log

MQSeries uses the SYSTEM.LOG queue defined in the global system definition as its primary message log and additional informational messages are output to the VSE/ESA console. Typically, these detail starting, stopping, and initializing MQSeries for VSE/ESA

If the SYSTEM.LOG queue is unavailable, the messages are directed to the CICS CSMT log. These messages should always be reviewed carefully for any error messages.

Dead-letter queues

Messages that cannot be delivered for some reason are placed on the dead-letter queue. You can check whether the queue contains any messages by using the MQMT transaction. If the queue contains messages, you can use the browse facility to browse messages on the queue using the MQGET call.

You must decide how to dispose of any messages found on the dead-letter queue, depending on the reasons for the messages being put on the queue.

Problems may occur if you do not have a dead-letter queue on each queue manager you are using.

Using MQSeries trace

MQSeries uses the CICS auxiliary trace facility. This should only be used with the advice of IBM Service Personnel.

Problem determination with clients

An MQI client application receives MQRC_* reason codes in the same way as non-client MQI applications. However, there are now additional reason codes for error conditions associated with clients. For example:

- · Remote machine not responding
- Communications line error
- · Invalid machine address

The most common time for errors to occur is when an application issues an MQCONN and receives the response MQRC_Q_MQR_NOT_AVAILABLE. An error message, written to the client log file, explains the cause of the error. Messages may also be logged at the server depending on the nature of the failure.

Terminating clients

Even though a client has terminated it is still possible for the process at the server to be holding its queues open. Normally, this will only be for a short time until the communications layer detects that the partner has gone.

Error messages with clients

When an error occurs with a client system, error messages are put into the error files associated with the server, if possible. If an error cannot be placed there, the client code attempts to place the error message in an error log in the root directory of the client machine.

OS/2 and UNIX systems clients

Error messages for OS/2® and UNIX systems clients are placed in the error logs on their respective MQSeries server systems. Typically, these files appear in the QMGRS\@SYSTEM\ERRORS directory.

DOS and Windows clients

The location of the log file AMQERR01.LOG is set by the MQDATA environment variable. The default location, if not overridden by MQDATA, is:

C:\

Working in the DOS environment involves the environment variable MQDATA.

This is the default library used by the client code to store trace and error information; it also holds the directory name in which the qm.ini file is stored. (needed for NetBIOS setup). If not specified, it defaults to the C drive.

The names of the default files held in this library are:

AMQERR01.LOG For error messages.

AMQERR01.FDC For First Failure Data Capture messages.

Chapter 7. Message data conversion

Application data is converted within an application program when the MQGMO-CONVERT option is specified in the Options field of the MQGMO structure passed to an MQGET call, and all of the following are true:

- The code page or encoding fields set in the MQMD structure associated with the message on the queue differ from the code page or encoding fields set in the MQMD structure specified on the MQGET call.
- The format field in the MQMD structure associated with the message is not MQFMT-NONE.
- The buffer length specified on the MQGET call is not zero.
- The message data length is not zero.
- The queue manager supports conversion between the code page and encoding fields specified in the MQMD structures associated with the message and the MQGET call. LE/VSE is used for application data conversion and must have the appropriate code converters available. See "Using LE/VSE for conversion" on page 118 for more information.

The queue manager supports conversion of a number of data formats. If the format field of the MQMD structure associated with the message is one of the built-in formats, the queue manager can convert the message. If the format is not one of the built-in formats, you must write a data conversion exit program to convert the message.

When you move messages between systems, sometimes it is necessary to convert the application data into the character set and encoding required by the receiving system. Conversion can be done either from within application programs on the receiving system, or by the Message Channel Agents (MCAs) on the sending system. If data conversion is supported on the receiving system, we recommend that you use application programs to convert the application data, rather than depending on the data already being converted at the sending system.

If the sending MCA is to convert the data, the 'Convert Msgs' field must be set to Y on the definition of each sender channel for which conversion is required. If conversion fails on the sender channel, the message remains on the transmission queue and the channel is shut down, with a GET error shown on the system log.

The following built-in formats are converted by MQSeries for VSE/ESA:

MQFMT STRING MQFMT_DEAD_LETTER_HEADER MQFMT_TRIGGER MQFMT ADMIN MQFMT EVENT MQFMT_PCF MQFMT_REF_MSG_HEADER MQFMT IMS MQFMT_IMS_VAR_STRING MQFMT_COMMAND_1 MQFMT COMMAND 2 MQFMT SAP

117 © Copyright IBM Corp. 1995, 2000

Using LE/VSE for conversion

MQFMT RF HEADER MQFMT_CICS MQFMT_DIST_HEADER

> See Appendix D of the MQSeries Application Programming Reference manual for more details regarding data conversion.

Data conversion exit programs

For application defined formats that do not conform to the built-in formats, conversion can be performed by an exit program.

The name of the exit program must be the same as your data format name. For example, if a message has the format (FMT_TEST), the exit program must be called FMT TEST. MQSeries checks that the format is not one of the built-in formats, then, if it is not, calls the exit program.

To build a user exit program for your own format:

- 1. Start with the supplied source skeleton DCHFMT4.
- 2. Follow the instructions in the prolog of DCHFMT4, ensuring that the correct macros are called to convert your structure.
- 3. Rename the program to your data format name.
- 4. CICS translate, compile, and link-edit your program.
- 5. Place your exit program in a CICS application program library. Define the program to CICS in the usual way.

See Chapter 11 of the MQSeries Application Programming Guide for more details regarding data conversion exit programs.

Using LE/VSE for conversion

For application message code page conversion, MQSeries for VSE/ESA uses the Language Environment® (LE) code set conversion facilities in a similar manner to the MQSeries server. LE/VSE provides a number of supplied code converters, and facilities to build code converters that are not provided.

If you need code conversion for pages that are not provided by LE/VSE, you can edit the appropriate source code modules and build the converters. You also need to inform MQSeries for VSE/ESA of the type number and the encoding of the user-defined code page.

Selecting 4 on the configuration menu allows you to add user-defined code pages, and their type and encoding.

As well as the MQServer SBCS conversion, support is provided for:

- DBCS code pages
- Mixed code pages
- EUC code pages
- ISO code page

Unicode (UCS-2 and UTF-8) code pages

See "Client code-page conversion tables" on page 224 for more details on LE/VSE code pages. The same LE code set conversion facilities are used for application data conversion.

We also strongly recommended that you read the section on code page conversion in the C Run-time Programming Guide.

Note: The following LE code pages have the equivalent numerics on MQSeries for VSE/ESA.

```
ISO8859-1 - 819
IOS8859-7 - 813
ISO8859-9 - 920
IBM-eucJP - 33722
```

Building a conversion exit program

I

MQSeries for VSE/ESA is shipped with a sample exit program (DCHFMT4). This sample provides conversion for standard data types recognized by supplied conversion macros. The following data structure encapsulates these supported data types:

```
struct testall
{
 MQBYTE byte2[2];
 short short2;
 MQLONG long4;
 MQCHAR char5[5];
 MQCHAR charV;
};
```

This contains all the types of data (char, variable char, byte, long and short) that can be converted.

The following code in DCHFMT4 converts the structure shown earlier.

```
ConvertByte(2); /* 3 byte binary data
                                                     */
AlignShort();
ConvertShort(1); /* 2 byte integer
                                                     */
AlignLong();
ConvertLong(1);
                  /* 4 byte integer
                                                     */
ConvertChar(5);
                  /* 5 byte character data
                                                     */
ConvertVarChar(); /* Variable length character data */
```

Note the use of AlignShort/Long before ConvertShort/Long. In VSE, there is no CRTMQCVX utility to create this code fragment for you.

Building a conversion exit progam

 	These functions are defined using the following include files (see the DCHFMT4 source for a full listing):
 	<pre>#include <cmqc2.h></cmqc2.h></pre>
1	The following linkage parameters are required to build a conversion exit program:
 	PHASE DCHFMT4,* INCLUDE DCHFMT4 INCLUDE MQPDATCU INCLUDE MQPDATCV INCLUDE DFHELII
 	Because the exit program runs under CICS, a PPT entry is required in CICS for the program. For example:
1	<pre>DEFINE PROGRAM(DCHFMT4) GROUP(MQM) LANGUAGE(C)</pre>
 	Note: The user exit program must be contained in the same CICS region as MQSeries — it cannot be placed in a separate region for dynamic routing.

Chapter 8. Security

This chapter describes the features of security control in MQSeries for VSE/ESA and how you can implement and manage this control.

Note: Examples in this chapter uses CA-Top Secret® as an external security manager (ESM). If you are using a different ESM, you should modify the techniques described.

Where profile names are shown, replace the subsystem identifier (ssid) in the profile name with the name of the MQSeries subsystem you are using. As a general rule, you can use your queue manager name as your subsystem identifier.

Why you need to protect MQSeries resources

Because MQSeries handles the transfer of information that is potentially valuable, you need the safeguard of a security system. This ensures that the resources that MQSeries owns and manages are protected from unauthorized access, which could lead to the loss or disclosure of the information. In a secure system, it is essential that none of the following are accessed or changed by any unauthorized user or process:

- Connections to MQSeries
- · MQSeries objects such as queue managers and queues
- MQSeries transmission links
- MQSeries system control commands
- MQSeries messages
- Context information associated with messages

To provide the necessary security, MQSeries uses the VSE system authorization facility (SAF) to route authorization requests to an ESM, for example, CA-Top Secret.

The decision to allow access to an object is made by the ESM, and MQSeries follows that decision. If the ESM cannot make a decision, MQSeries prevents access to the object by default. However, by default, if the CICS system running MQSeries is configured without security, MQSeries will not restrict access to its resources.

Implementing MQSeries security

It is easier to set up and administer your security if first you decide on a set of naming conventions for your MQSeries objects.

To implement a security strategy for your MQSeries subsystem, you must decide:

- How security is to be used and implemented.
- Who is going to use the MQSeries system and resources.

To use the CA-Top Secret examples, as shown in this manual, you must be a suitably authorized user, for example, the MSCA user. You can enter the

© Copyright IBM Corp. 1995, 2000

commands either from CICS or via a batch job, using the TSS transaction or the TSSCMNDB program, respectively.

Resources you can protect

When MQSeries starts, or when it is instructed by an operator command, MQSeries determines which resources you want to protect. You can control which security checks are performed for each individual queue manager. For example, you could implement a number of security checks on a production queue manager, but none on a test queue manager.

Objects protected by MQSeries for VSE/ESA include:

- connections
- queues
- messages

This chapter also explains how you might protect:

- MQSeries datasets
- MQSeries commands

Connection security

Connection security checking occurs either when an application program tries to connect to a queue manager by issuing an MQCONN request, or when MQSeries itself issues a connection request. You can turn connection security checking off for a particular MQSeries subsystem, but if you do, any user can connect to that subsystem.

MQSeries itself issues a connection request when it attempts to log messages to the system log. The logging mechanism writes messages to a transient data queue (MQER) that triggers a transaction to write the message to the system log queue. This transaction (MQER) runs as the CICS default user, or a user specified in the DCT entry for the transient data queue. At installation, you must decide whether to use the default user or a specific user to connect and write messages to the system log.

Queue and message security

Resources are checked when an application opens an object with an MQOPEN or an MQPUT1 call. The access needed to open an object depends on which open options are specified when the queue is opened.

A security check is performed when the queue manager object is opened. In this situation, the queue manager is protected in the same way as a queue object, that is, a user must have permission to access ssid.gmname, where gmname is the name of your queue manager.

Queue security controls who is allowed to open which queue, and what options they are allowed to open it with. For example, a user might be allowed to open a queue called PAYROLL.INCREASE.SALARY to browse the messages on the queue (via the MQOO_BROWSE option), but not to remove messages from the queue (via one of the MQOO_INPUT_* options). If you turn checking for queues off, any user can open any queue with any valid open option (that is, any valid MQOO_* option on an MQOPEN or MQPUT1 call).

Dataset security

| |

MQSeries for VSE/ESA queues are implemented as VSAM KSDS datasets, and MQSeries configuration is also stored in VSAM datasets. Therefore, it is important that these datasets are protected against unauthorized access under VSE generally.

Check your ESM documentation for specific details on protecting datasets. MQSeries assumes that users with authorization to specific queues, with specific access permissions, are also authorized to the datasets that contain queue data, with the same permissions. This assumption relies on the security administrator correlating the correct permissions for queues and datasets.

See Appendix I, "Security implementation" on page 243 for more details on how to protect your datasets.

Command security

Protecting the creation, deletion, and modification of MQSeries definitions and settings is a separate issue to the protection of connections, queues and messages. Protection of the commands that manipulate MQSeries objects is not available on a command level basis.

Such commands are available using the MQSeries Master Terminal transaction (MQMT). This transaction is a system administration tool that provides an interface to create, delete, and modify MQSeries definitions and settings.

Therefore, to protect your MQSeries system from unauthorized command use, you should restrict access to the MQMT transaction and other associated transactions. Check your ESM documentation for details on how to restrict access to specific transactions.

See Appendix I, "Security implementation" on page 243 for more details on how to protect your transactions.

Using security classes and resources

CA-Top Secret classes are used to hold the resources required for MQSeries security checking. Each class holds one or more resources used at some point in the checking sequence.

Table 8. Classes used by MQSeries		
Member class	Description	
MQADMIN	Used mainly for holding resources for administration-type functions. For example, profiles for MQSeries security switches.	
MQCONN	Profiles used for connection security.	
MQQUEUE	Profiles used in queue resource security.	

Depending on your External Security Manager, these classes may be predefined. For CA-Top Secret, these are predefined Prefixed resources. To activate such resources, ensure that the the following setting exists in your CA-Top Secret parameter file:

FACILITY (CICSPROD=RES)

Notes:

- 1. CICSPROD should be replaced by the facility you are using for your MQSeries CICS region, if it is different.
- 2. After you change the parameter file, you need to restart your ESM.

Resources

All resources used by MQSeries are prefixed with the name of the subsystem that they are to be used by. For example, if queue manager VSE.QM1 has a queue called QUEUE_FOR_LOST_CARD_LIST, the appropriate profile would be defined to the ESM in class MQQUEUE as:

VSE.QM1.QUEUE_FOR_LOST_CARD_LIST

This means that different MQSeries subsystems sharing the same ESM database can have different security options. The subsystem identifier for the resource cannot be generic.

Switch resources

To control the security checking performed by MQSeries, you must define switch profiles. A switch profile is a normal resource that has a special meaning to MQSeries. If you do not want to control security checking, that is, allow MQSeries to check authority for all MQSeries resources, you do not need to define switch profiles.

Each switch profile that MQSeries detects turns off the checking for that type of resource. Switch profiles are activated during startup of the queue manager. If you change the switch profiles while the queue manager is running, the changes will not be recognized until MQSeries is stopped and restarted.

The switch resources must always be defined in the MQADMIN class. The following table shows the valid switch profiles and the security type they control.

Note: In the descriptions that follow, the part of each resource name shown in upper case must be entered exactly as shown. The lower case 'ssid' part must be replaced by the queue manager name for the MQSeries subsystem you are setting up.

Table 9. Switch Resources		
Switch Resource Name	Description	
ssid.NO.SUBSYS.SECURITY	Subsystem security	
ssid.NO.CONNECT.CHECKS	Connection security	
ssid.NO.QUEUE.CHECKS	Queue security	

If you intended to use the security switches, you can create them and grant access as follows:

TSS ADD(mqowner) MQADMIN(ssid.NO.CONNECT.CHECKS)
TSS PER(mqstart) MQADMIN(ssid.NO.CONNECT.CHECKS) ACC(READ)

In this example, the resource is owned by user mqowner, and the mqstart user is granted read access to the resource. Note that access to security switch resources is only relevant to the MQSeries for VSE/ESA startup user (that is, the user who starts MQSeries for VSE/ESA using MQSE, MQIT, or MQMT).

In the preceding example, security checks for connecting to the MQSeries for VSE/ESA queue manager would be disabled.

How switches work

MQSeries maintains an internal set of switches, which is associated with each of the switch resources shown in Table 9 on page 124. When a security switch is set on, the security checks associated with the switch are performed. When a security switch is set off, the security checks associated with that switch are bypassed.

When a queue manager is started, first it checks the status of the resource switches. The queue manager sets its subsystem security switch off only if the switch resources exist and are readable by the user associated with MQSeries startup. In all other situations, the switches are set on. Note that switches are only applicable when MQSeries is installed with security active.

If the ssid.NO.SUBSYS.SECURITY resource is detected during startup, connection, queue, and message security is bypassed, regardless of other switch settings. This means it is possible to completely disable MQSeries object security by creating the NO.SUBSYS.SECURITY resource, making it readable to the startup user, and restarting MQSeries.

Take care with generic resources. Some ESMs automatically grant access to resources if the prefix of the resource is owned, or accessible to, a user. For example, if the resource ssid is created and owned by user MQM, and that resource is generic, some ESMs may automatically grant read access to ssid.* to user MQM. The result is that when MQSeries is started up by user MQM, MQSeries will assume all of the switches exist, and all object security will be disabled.

Protecting MQSeries resources

As well as optionally defining switch resources, ESM resources must be defined to protect the MQSeries objects.

If you do not have a resource profile defined for a particular security check and a user issues a request that would involve making that check, MQSeries denies access.

You do not need to define profiles for security types relating to any security switch profiles that you have deactivated.

Resource definitions for connection security

If connection security is active, you must define profiles in the MQCONN class, and permit the necessary groups or user IDs access to those profiles, so that they can connect to MQSeries subsystems.

To enable a connection to be made, you must grant users READ access to the appropriate profile.

Resource names for checking connections to MQSeries for VSE/ESA take the form:

```
ssid.CICS
```

This applies to CICS applications, batch programs using the batch interface, and remote clients. This is because all connections to MQSeries for VSE/ESA are effectively maintained within CICS.

For example, to grant user JOHNS connection authority to queue manager VSE.QM1, you must first define the resource and grant ownership:

```
TSS ADD (MQOWNER) MQCONN (VSE.QM1.CICS)
```

You can then grant connection authority as follows:

```
TSS PER(JOHNS) MQCONN(VSE.QM1.CICS) ACC(READ)
```

Depending on your ESM, the owner of a resource may by default have full authority. This would mean that user MQOWNER, in this example, would automatically be granted connection authority to queue manager VSE.QM1.

Batch connections

Security for batch connections is a special case. Batch programs connect to MQSeries for VSE/ESA running under CICS via the MQSeries for VSE/ESA batch interface.

Programs executed from a batch partition should use the // ID statement to identify their user and password. Security for batch programs should be established to verify the user and password identified on the // ID card.

A sample batch job might appear as follows:

```
// JOB MQBATCH
// ID USER=JOHNS,PWD=JOHNSPWD
// EXEC MYMQPROG
/*
/&
```

The MQ/VSE batch interface uses the user name identified in the // ID card and passes it to an interface transaction running under CICS. The interface transaction must be started by, and running as, a user identified to your ESM as a SURROGATE for the user identified on the // ID card.

To identify a user as a surrogate for another, you can use a command similar to:

```
TSS ADD (MQBATCH) SURROGAT (JOHNS)
```

where MQBATCH is the user that starts the batch interface transaction (MQBI) in CICS.

Ι

I

When the MQSeries batch program attempts to connect to the queue manager, a check for the surrogate rights of the interface user is issued. If this is successful, a partner transaction (MQBX) is started as the user identified on the // ID card. Therefore, the user identified on the // ID card should be known to CICS.

Once the partner transaction is started, it functions on behalf of the MQSeries batch program. This means that all MQI calls are executed as the user identified on the // ID card. For connection security, this user must be granted READ access to the ssid.CICS resource.

Client connections

Security for client connections is also a special case. For client connections, the client program runs on a remote system. Security for the execution of such programs remains the responsibility of the remote system.

For client programs, the MQSeries for VSE/ESA server program effectively performs MQSeries API requests on behalf of the client program. The server program runs under CICS and is executed as the MQSeries for VSE/ESA startup user. The startup user is the user who starts MQSeries for VSE/ESA using the MQSE, MQIT or MQMT transactions.

The MQSeries for VSE/ESA server program identifies the client user when the client connection is initiated with the MQCONN call. For authentication, the environment of the client program must include the MQ USER ID and MQ PASSWORD environment variables. The values of these variables are passed to the MQSeries for VSE/ESA server program when the connection begins. These variables should contain a valid user id and password, respectively, that are known to the VSE ESM.

The MQSeries for VSE/ESA server program, having identified and verified the client user and password, then performs all security checks for that user, not the MQSeries for VSE/ESA startup user.

This means that the client user must have the appropriate access to the required ESM resources. This is the same access that would be required for a normal CICS transaction user.

For example, for a client program that identifies itself as user JANED, and intends to connect to MQSeries for VSE/ESA and browse queue EMPLOYEE.DETAILS on VSE queue manager VSE.QM1, you would need to define and grant access to the following resources:

```
TSS PER(JANED) MQCONN(VSE.QM1.CICS) ACC(READ)
TSS PER(JANED) MQQUEUE(VSE.QM1.EMPLOYEE.DETAILS) ACC(READ)
```

Because authentication is possible only for client programs that identify themselves using the MQ_USER_ID and MQ_PASSWORD environment variables, MQSeries for VSE/ESA security for client programs is possible only for remote systems that support this protocol.

Another consideration, which may affect Java program clients, is access permission to the queue manager object. Some existing MQSeries Java classes open the queue manager object when they establish an initial connection. This means that users using MQSeries Java classes should be granted READ access to the MQSeries queue manager object.

For example:

TSS PER(cliuser) MQQUEUE(ssid.ssid) ACC(READ)

Resource definitions for queue security

If gueue security is active, you must define resources in the MQQUEUE class, and permit the necessary groups or user IDs access to these resources, so that they can issue MQSeries API requests that use queues.

Resource names for queue security take the form:

ssid.queuename

where queuename is the name of the queue being opened, as specified in the object descriptor on the MQOPEN or MQPUT1 call. It may also be the name of the queue manager.

The ESM access required to open a queue depends on the MQOPEN or MQPUT1 options specified. If more than one of the MQOO_* options is coded, the queue security check is performed for the highest ESM authority required.

Table 10. Access levels for queue security		
MQOPEN or MQPUT1 option	ESM access level required to access ssid.queuename	
MQOO_BROWSE	READ	
MQOO_INQUIRE	READ	
MQOO_INPUT_*	UPDATE	
MQOO_OUTPUT or MQPUT1	UPDATE	
MQOO_SET	ALTER	

For example, to grant user JOHNS authority to browse queue PAY.LIST on queue manager VSE.QM1:

```
TSS ADD(MQOWNER) MQQUEUE(VSE.QM1.PAY.LIST)
TSS PER(JOHNS) MQQUEUE(VSE.QM1.PAY.LIST) ACC(READ)
```

Alternatively, to grant user JOHNS authority to get and put messages to queue PAY.LIST on VSE.QM1:

```
TSS PER(JOHNS) MQQUEUE(VSE.QM1.PAY.LIST) ACC(READ, UPDATE)
```

Note that the resource only needs to be created, and ownership applied, once. Therefore, the TSS ADD command is issued only once for each queue resource defined to class MQQUEUE.

Considerations for alias queues

When you issue an MQOPEN or MQPUT1 call for an alias queue, MQSeries makes a resource check against the queue name specified in the object descriptor (MQOD) on the call. It does not check whether the user is allowed access to the target queue name.

For example, an alias queue called PAYROLL.REQUEST resolves to a target queue of PAY.REQUEST. If queue security is active, a user only needs

authorization to access the queue PAYROLL.REQUEST. There is no check whether that user is authorized to access the gueue PAY.REQUEST. Using alias queues with MQGET and MQPUT The range of MQI calls available in one access level can cause a problem if you want to restrict access to a queue to allow only the MQPUT call, or only the MQGET call. You can protect a queue by defining two aliases that resolve to that queue: One that enables applications to get message from the queue. One that enables applications to put messages on the queue. The following text is an example of defining your queue to MQSeries (these definitions are based on OS/2 formats, and you should use the MQSeries for VSE/ESA Master Terminal transaction to create appropriate definitions): DEFINE QLOCAL(USE ALIAS TO ACCESS) GET(ENABLED) PUT (ENABLED) DEFINE QALIAS(USE FOR GETS) GET(ENABLED) PUT(DISABLED) TARGQ(USE ALIAS TO ACCESS) DEFINE QALIAS(USE FOR PUTS) GET(DISABLED) PUT(ENABLED) TARGQ(USE ALIAS TO ACCESS) You must also make the following ESM definitions: TSS ADD(MQOWNER) MQQUEUE(ssid.USE ALIAS TO ACCESS) TSS ADD(MQOWNER) MQQUEUE(ssid.USE FOR GETS) TSS ADD(MQOWNER) MQQUEUE(ssid.USE FOR PUTS) Then, you must ensure that no users have access to the queue ssid.USE_ALIAS_TO_ACCESS, and give the appropriate users access to the alias. You can do this using the following ESM commands: TSS PER(JOHNS) MQQUEUE(ssid.USE FOR GETS) ACC(READ, UPDATE) TSS PER(JANED) MQQUEUE(ssid.USE_FOR_PUTS) ACC(READ, UPDATE) This means that user JOHNS is only allowed to get messages from the USE_ALIAS_TO_ACCESS queue through the alias USE_FOR_GETS, and user JANED is only allowed to put messages through the alias queue USE_FOR_PUTS. If you want to use a technique like this, you must inform the application developers, so that they can design their programs appropriately. Security and remote queues When a message is put on a remote queue, a security check is performed against the name of the remote queue. There is no check against the transmission queue identified by the remote queue definition. This means that users accessing a remote queue need at least UPDATE authority to the resource, because it is not possible to to browse a remote queue.

System queue security

For example, you could define a remote queue as follows (this definition is based on OS/2 formats, and you should use the MQSeries for VSE/ESA Master Terminal transaction to create appropriate definitions):

DEFINE QREMOTE(BANK7.CREDIT.REFERENCE)
RNAME(CREDIT.SCORING.REQUEST)
RQMNAME(BNK7)
XMITQ(BANK1.TO.BANK7)

For user JOHNS to put a message to the remote queue, you would need to grant the following access:

TSS PER(JOHNS) MQQUEUE(VSE.QM1.BANK7.CREDIT.REFERENCE) ACC(UPDATE)

where VSE.QM1 is the local MQSeries for VSE/ESA queue manager name.

Dead-letter queue security

Undelivered messages can be put on a special queue called the dead-letter queue. If you have sensitive data that could possibly be put on this queue, you must consider the security implications of this, because you do not want unauthorized users to be able to retrieve this data.

The only application able to retrieve messages from the dead-letter queue should be a 'special' application that processes the undelivered messages. You can grant access to the dead-letter queue in the same way as any other queue.

The MQSeries for VSE/ESA Receiver and Sender MCAs user also requires UPDATE authority to the dead-letter queue. The MCAs run as the MQSeries for VSE/ESA startup user (that is, the user who starts MQSeries for VSE/ESA using MQSE, MQIT or MQMT). If a message cannot be delivered by either MCA, depending on the channel definition, the MCA may attempt to put the message to the dead-letter queue. Therefore, the MCA user must have UPDATE authority. For example:

TSS PER(MQSTART) MQQUEUE(VSE.QM1.DEAD.LETTER.QUEUE) ACC(UPDATE)

where VSE.QM1 is the local queue manager name.

If you want to use application programs that can put messages to, or get messages from, the dead-letter queue (or do both), you might consider using aliases, as described in "Using alias queues with MQGET and MQPUT" on page 129.

System queue security

System queues are accessed by the ancillary parts of the queue manager. System queues, in addition to the dead-letter queue, include:

- · System log
- · System monitor

Messages are put to the system log by the MQER transaction. This transaction runs as either the CICS default user identified by the CICS SIT parameter, or the user specified in the MQER DCT entry (see Chapter 2, "Installation" on page 9 for more details). Therefore, whichever of these users is configured to put messages to the system log should be granted connection, and also UPDATE authority, to the queue resource.

I For example: TSS PER(MOSYS) MOCONN(VSE.QM1.CICS) ACC(READ) TSS PER(MQSYS) MQQUEUE(VSE.QM1.SYSTEM.LOG) ACC(UPDATE) For performance reasons, messages written to the system monitor are handled internally to MQSeries for VSE/ESA. This means that no explicit authority is required for any particular user to put messages to the system monitor queue via normal MQSeries for VSE/ESA monitoring. If an application needs to explicitly put messages to the system monitor, the application user must have UPDATE authority to the queue resource. If an application needs to get messages from the system monitor, the application user must have READ or UPDATE authority to the queue resource. For example: TSS PER(JOHNS) MQQUEUE(ssid.SYSTEM.MONITOR) ACC(UPDATE) Reply queue security MQSeries for VSE/ESA supports messages with report types of Confirm-On-Arrival (COA) and Confirm-On-Delivery (COD). In either of these cases, a report message is generated by MQSeries for VSE/ESA. The required user authority varies, depending on whether the report message is for COA or COD, and how the ReplyToQ and ReplyToQMgr fields in the MQMD are used. User authority for COA When the ReplyToQ of the object message is a local queue to the VSE queue manager, the application user that puts the object message must have UPDATE authority to the ReplyToQ. When the ReplyToQ of the object message is a remote queue name of the VSE queue manager, the application user that puts the object message must have UPDATE authority to the ReplyToQ. When the ReplyToQ identifies a local queue on a remote queue manager, and the ReplyToQMgr identifies a remote queue manager, the application user that puts the object message must have UPDATE authority to the remote queue name that resolves the remote local queue and remote queue manager. User authority for COD When the ReplyToQ of the object message is a local queue to the VSE queue manager, the application user that gets the object message must have UPDATE authority to the ReplyToQ. When the ReplyToQ of the object message is a remote queue name of the VSE queue manager, the application user that gets the object message must have

UPDATE authority to the ReplyToQ.

When the ReplyToQ identifies a local queue on a remote queue manager, and the ReplyToQMgr identifies a remote queue manager, the application user that gets the object message must have UPDATE authority to the remote queue name that

resolves the remote local queue and remote queue manager.

[,] 131

Security implementation checklist

This section contains a step-by-step procedure you can use to work out and define the security implementation for each of your MQSeries subsystems. Refer to other sections for details, in particular "Using security classes and resources" on page 123.

If you require security checking to be implemented on at least one of your MQSeries subsystems, you must first activate the MQADMIN class. Then, for each MQSeries subsystem, you must decide whether you need security checking on that subsystem. If you do not require security checking, you must define an ssid.NO.SUBSYS.SECURITY profile in the MQADMIN class.

If you do require security checking, use the following checklist to implement it:

- Do you need connection security?
 - Yes: Define appropriate connection profiles in the MQCONN class and permit the appropriate users or groups access to these profiles.
 - No: Define an ssid.NO.CONNECT.CHECKS resource in the MQADMIN class and grant your MQSeries for VSE/ESA startup user READ access to the resource.
- Do you need security checking on commands?
 - Yes: MQSeries for VSE/ESA Version 2.1.1 does not provide command level security. To protect your system for unauthorized command use, you must restrict access to the MQMT and associated command interface transactions.
 - No: Do not restrict access to MQMT and associate command interface transactions.
- Do you need queue security?
 - Yes: Activate the MQQUEUE class. Define appropriate queue resources in the MQQUEUE class and permit the appropriate user access to these profiles.
 - Also, ensure that your MQSeries VSAM datasets are protected against unauthorized access.
 - No: Define an ssid.NO.QUEUE.CHECKS profile in the MQADMIN class and grant read authority to your MQSeries for VSE/ESA startup user.
- Do you plan to have remote client connections?
 - Yes: Ensure that your remote clients use the MQ USER ID and MQ PASSWORD environment variables, and ensure that such users are defined to your ESM.

For a detailed example of resource definitions and access authorities for MQSeries for VSE/ESA, refer to Appendix I, "Security implementation" on page 243.

Appendix A. MQSeries for VSE/ESA at a glance

Program number

 5686-A06 MQSeries for VSE/ESA Version 2 Release 1.1 (Europe, the Middle East and Africa only).

Hardware requirements

MQSeries Servers:

Any IBM System/370® or System/390® machine

Minimum system memory – normal memory supplied with machine Minimum DASD = VSE library requirements + size of queues VSE library requirements:

3380 = 3 cylinders

3390 = 2 cylinders

FBA (Fixed Block Architecture) = 4500 blocks

Software requirements

Minimum supported levels are shown. Later levels, if any, will be supported unless otherwise stated. Note that the latest maintenance for these requirements is strongly recommended.

VSE/ESA 2.3 (5690-VSE)

If VSE/ESA 2.4, with APAR/PTF:

DY45475/UD51504

- CICS/VSE 2.3 (5686-026) or CICS TS 1.1 (5648-054)
- VTAM for VSE/ESA 4.2 (5666-363)

or

TCP/IP for VSE/ESA 1.3 (5686-A04)

If VSE/ESA 2.3 or VSE/ESA 2.4, with APAR/PTF:

PQ16251/UQ18646 PQ29053/UQ44071 PQ39048/UQ44312 PQ39540/UQ44757

LE/VSE 1.4 Runtime library (5696-067)

If VSE/ESA 2.3 or VSE/ESA 2.4, with APAR/PTF:

PQ34038/UQ40116 PQ36618/UQ44201

· MQSeries clients:

MQSeries for VSE/ESA supports clients that can be connected using TCP/IP.

Data conversion:

For default data conversion, ensure that LE APAR/PTF PQ37337/UQ43201 is applied.

© Copyright IBM Corp. 1995, 2000 133

For Unicode UTF-8 conversion, you require VSE 2.5, because this has LE/VSE at the correct level.

Connectivity

Network protocols supported are SNA LU6.2 and TCP/IP.

- For SNA connectivity VTAM for VSE/ESA V4.2
- For TCP/IP connectivity TCP/IP for VSE/ESA V1.3

Compilers supported for MQSeries for VSE/ESA applications

- Programs can be written using C, COBOL or PL/I
- C programs can use the C for VSE V1.1 compiler (5686-A01)
- COBOL programs can use the COBOL for VSE compiler V1.1 (5686-068)
- PL/I programs can use the PL/I for VSE compiler V1.1 (5696-069)

Delivery

MQSeries for VSE/ESA is available on:

- 3480 cartridge
- · 4mm DAT tape
- 9-track 6250 bpi tape

Appendix B. CICS control table definitions

This appendix contains various sample entries for the CICS control tables.

Sample file control table entries

```
* Licensed Materials - Property of IBM
* 5686-A06
* (C) Copyright IBM Corp. 1998
* US Government Users Restricted Rights - Use, duplication or
* disclosure restricted by GSA ADP Schedule Contract with IBM Corp. *
          Start of MQSeries VSAM cluster definitions
 For performance reasons entries may be modified to add LSRPOOL
  explicit specifications.
* system setup file
MQFSSET DFHFCT TYPE=DATASET, DATASET=MQFSSET,
               ACCMETH=VSAM,
               SERVREQ=(READ, BROWSE),
               LOG=NO,
               RSL=PUBLIC,
               STRNO=5,
               RECFORM=(FIXED, BLOCKED)
* configuration file
MQFCNFG DFHFCT TYPE=DATASET, DATASET=MQFCNFG,
               ACCMETH=VSAM,
               SERVREQ=(READ, UPDATE, ADD, BROWSE, DELETE),
               LOG=YES,
               RSL=PUBLIC,
               STRNO=20,
               RECFORM=(FIXED,BLOCKED)
*--reorganization file
MQFREOR DFHFCT TYPE=DATASET, DATASET=MQFREOR,
               ACCMETH=VSAM,
               SERVREQ=(READ, UPDATE, ADD, BROWSE, DELETE),
               RSL=PUBLIC,
               LOG=NO,
               STRNO=16,
               RECFORM=(VARIABLE, BLOCKED)
*--example of queues (input followed by output)
MQFI001 DFHFCT TYPE=DATASET, DATASET=MQFI001,
               ACCMETH=VSAM,
               SERVREQ=(READ, UPDATE, ADD, BROWSE, DELETE),
               RSL=PUBLIC,
               LOG=YES,
               STRN0=16,
               RECFORM=(VARIABLE, BLOCKED)
MQF0001 DFHFCT TYPE=DATASET, DATASET=MQF0001,
               ACCMETH=VSAM,
               SERVREQ=(READ, UPDATE, ADD, BROWSE, DELETE),
               LOG=YES,
               RSL=PUBLIC,
               STRNO=16,
```

© Copyright IBM Corp. 1995, 2000 **135**

```
RECFORM=(VARIABLE, BLOCKED)
MQFI002 DFHFCT TYPE=DATASET, DATASET=MQFI002,
                ACCMETH=VSAM,
                SERVREQ=(READ, UPDATE, ADD, BROWSE, DELETE),
                RSL=PUBLIC,
                LOG=YES.
                STRN0=16.
                RECFORM=(VARIABLE, BLOCKED)
MQF0002 DFHFCT TYPE=DATASET, DATASET=MQF0002,
                ACCMETH=VSAM,
                SERVREQ=(READ, UPDATE, ADD, BROWSE, DELETE),
                LOG=YES,
                RSL=PUBLIC,
                STRNO=16,
                RECFORM=(VARIABLE, BLOCKED)
MQFI003 DFHFCT TYPE=DATASET, DATASET=MQFI003,
                ACCMETH=VSAM,
                SERVREQ=(READ, UPDATE, ADD, BROWSE, DELETE),
                LOG=YES,
                RSL=PUBLIC,
                STRNO=16,
                RECFORM=(VARIABLE, BLOCKED)
MQF0003 DFHFCT TYPE=DATASET, DATASET=MQF0003,
                ACCMETH=VSAM,
                SERVREQ=(READ, UPDATE, ADD, BROWSE, DELETE),
                LOG=YES,
                RSL=PUBLIC,
                STRNO=16,
                RECFORM=(VARIABLE,BLOCKED)
*--SYSTEM DEFINITIONS
MQFLOG DFHFCT TYPE=DATASET, DATASET=MQFLOG,
                ACCMETH=VSAM,
                SERVREQ=(READ, UPDATE, ADD, BROWSE, DELETE),
                LOG=YES,
                RSL=PUBLIC,
                STRNO=16,
                RECFORM=(VARIABLE, BLOCKED)
MQFERR
         DFHFCT TYPE=DATASET, DATASET=MQFERR,
                ACCMETH=VSAM,
                SERVREQ=(READ, UPDATE, ADD, BROWSE, DELETE),
                LOG=YES,
                RSL=PUBLIC,
                STRNO=16,
                RECFORM=(VARIABLE, BLOCKED)
MQFMON
         DFHFCT TYPE=DATASET, DATASET=MQFMON,
                ACCMETH=VSAM,
                SERVREQ=(READ, UPDATE, ADD, BROWSE, DELETE),
                LOG=NO,
                RSL=PUBLIC,
                STRNO=16,
                RECFORM=(VARIABLE, BLOCKED)
               End of MQSeries VSAM cluster definitions
```

Sample destination control table entry

Note: Entry MQER is required in order for MQSeries System error messages to be logged to the SYSTEM.LOG queue.

```
* Licensed Materials - Property of IBM
* 5686-A06
* (C) Copyright IBM Corp. 1998
* US Government Users Restricted Rights - Use, duplication or
\star disclosure restricted by GSA ADP Schedule Contract with IBM Corp. \star
* START OF MQSERIES DCT ENTRIES
MQER DFHDCT TYPE=INTRA,
              RSL=PUBLIC,
              DESTID=MQER,
              DESTFAC=FILE,
              TRANSID=MQER,
              TRIGLEV=1
 END OF MOSERIES DCT ENTRIES
```

Sample JCL to process MQPUTIL

```
* ** JOB JNM=MQJUTILY, DISP=D, CLASS=A
* ** LST DISP=H,CLASS=Q,PRI=3
// JOB MQJUTILY - Execute VSE/ESA MQ/Series Batch Utility Program.
      IMPORTANT IMPORTANT IMPORTANT *
   Please change:
                 "* ** JOB" to "* $$ JOB"
                 "* ** LST" to "* $$ LST"
                 "* ** EOJ" to "* $$ EOJ"
   This job executes MQPUTIL to access the CONFIGURATION file
   This file is a sample and needs modification to suit the
   users environment.
* Licensed Materials - Property of IBM
* 5686-A06
* (C) Copyright IBM Corp. 1998
* US Government Users Restricted Rights - Use, duplication or
* disclosure restricted by GSA ADP Schedule Contract with IBM Corp. *
// DLBL CONFIG, 'MQSERIES.MQFCNFG',, VSAM, CAT=MQMCAT
// EXEC IDCAMS,SIZE=AUTO
/*
                                               */
/*
         VERIFY VSAM FILE
                                               */
/*
                                               */
         VERIFY FILE(CONFIG)
// LIBDEF PHASE, SEARCH=(PRD2.MQSERIES, PRD2.SCEEBASE)
// ASSGN SYS004,SYSIPT
```

```
// ASSGN SYS005, SYSLST
// EXEC MQPUTIL,SIZE=AUTO
*RESET MSN
             00000002
*RESET CHECKPOINT 00000002
*PRINT RESOLUTIONS
*PRINT CONFIG
*PRINT LOG
/*
/&
* ** E0J
```

Sample JCL file definition for CICS deck

```
* Licensed Materials - Property of IBM
* 5686-A06
* (C) Copyright IBM Corp. 1998
* US Government Users Restricted Rights - Use, duplication or
* disclosure restricted by GSA ADP Schedule Contract with IBM Corp. *
*-----*
   Sample JCL file definition for CICS deck
   The DLBL statements in this JCL correspond to entries in CICSFCT*
   therefore if there are any new file ids to be added in here, *
   it must also be added into the corresponding JCL
* Fields marked with ?volid? and ?cat-name? must be changed to
* suit customer own site specifications.
*-----*
// DLBL MQFSSET, 'MQSERIES.MQFSSET',0,VSAM,CAT=?cat-name?
// EXTENT ,?volid?
// DLBL MQFCNFG, 'MQSERIES.MQFCNFG', 0, VSAM, CAT=?cat-name?
// EXTENT ,?volid?
// DLBL MQFREOR, 'MQSERIES.MQFREOR', 0, VSAM, CAT=?cat-name?
// EXTENT ,?volid?
// DLBL MQFI001, 'MQSERIES.MQFI001',0,VSAM,CAT=?cat-name?
// EXTENT ,?volid?
// DLBL MQFI002, 'MQSERIES.MQFI002',0,VSAM,CAT=?cat-name?
// EXTENT ,?volid?
// DLBL MQFI003, 'MQSERIES.MQFI003',0,VSAM,CAT=?cat-name?
// EXTENT ,?volid?
// DLBL MQF0001, 'MQSERIES.MQF0001',0,VSAM,CAT=?cat-name?
// EXTENT ,?volid?
// DLBL MQF0002, 'MQSERIES.MQF0002',0,VSAM,CAT=?cat-name?
// EXTENT ,?volid?
// DLBL MQF0003,'MQSERIES.MQF0003',0,VSAM,CAT=?cat-name?
// EXTENT ,?volid?
// DLBL MQFERR, 'MQSERIES.MQFERR',0, VSAM, CAT=?cat-name?
// EXTENT ,?volid?
// DLBL MQFLOG, 'MQSERIES.MQFLOG',0, VSAM, CAT=?cat-name?
// EXTENT ,?volid?
// DLBL MQFMON, 'MQSERIES.MQFMON', 0, VSAM, CAT=?cat-name?
// EXTENT ,?volid?
* End of sample jcl file definition for cics deck
```

Sample JCL to create CICS CSD group

```
* ** JOB JNM=MQJCSD, CLASS=0, DISP=D
* ** LST DISP=H,CLASS=Q,PRI=3
// JOB MQJCSD DEFINE RESOURCES FOR MQ/SERIES FOR VSE/ESA TO CICS CSD.
   Please change :
                  "* ** JOB" to "* $$ JOB"
                  "* ** LST" to "* $$ LST"
                  "* ** EOJ" to "* $$ EOJ"
       Create CICS CSD group for MQ/Series VSE/ESA
   This file is a sample and may need modifications to suit the
   users environment (eg. Group name, or list name).
* Licensed Materials - Property of IBM
* 5686-A06
* (C) Copyright IBM Corp. 1998, 2000
* US Government Users Restricted Rights - Use, duplication or
\star disclosure restricted by GSA ADP Schedule Contract with IBM Corp. \star
// EXEC DFHCSDUP
          Definitions for MQ/Series VSE/ESA
DELETE GROUP (MQM)
                         Definitions of MQ/Series Programs
DEFINE PROGRAM(MQPSTBI ) GROUP(MQM) LANGUAGE(COBOL)
                                                           RSL(PUBLIC)
 DEFINE
        PROGRAM(MQPSPBI ) GROUP(MQM) LANGUAGE(COBOL)
                                                           RSL(PUBLIC)
 DEFINE
        PROGRAM(MQBICIRH) GROUP(MQM) LANGUAGE(COBOL)
                                                           RSL(PUBLIC)
 DEFINE PROGRAM(MQBICITK) GROUP(MQM) LANGUAGE(ASSEMBLER) RSL(PUBLIC)
         RESIDENT (YES)
 DEFINE
        PROGRAM(MQPMTP ) GROUP(MQM) LANGUAGE(COBOL)
                                                           RSL(PUBLIC)
        PROGRAM(MQPMCFG ) GROUP(MQM) LANGUAGE(COBOL)
 DEFINE
                                                           RSL(PUBLIC)
        PROGRAM(MQPMMON ) GROUP(MQM) LANGUAGE(COBOL)
                                                           RSL(PUBLIC)
 DEFINE
        PROGRAM(MQPMOPR ) GROUP(MQM) LANGUAGE(COBOL)
                                                           RSL(PUBLIC)
DEFINE
        PROGRAM(MQPDISP ) GROUP(MQM) LANGUAGE(COBOL)
                                                           RSL(PUBLIC)
DEFINE
DEFINE
        PROGRAM(MQPMSYS ) GROUP(MQM) LANGUAGE(COBOL)
                                                           RSL(PUBLIC)
 DEFINE
        PROGRAM(MQPMQUE ) GROUP(MQM) LANGUAGE(COBOL)
                                                           RSL(PUBLIC)
DEFINE
        PROGRAM(MQPMCHN ) GROUP(MQM) LANGUAGE(COBOL)
                                                           RSL(PUBLIC)
        PROGRAM(MQPMSS ) GROUP(MQM) LANGUAGE(COBOL)
PROGRAM(MQPMSC ) GROUP(MQM) LANGUAGE(COBOL)
 DEFINE
                                                           RSL(PUBLIC)
 DEFINE
                                                           RSL(PUBLIC)
 DEFINE
        PROGRAM(MQPMMSN ) GROUP(MQM) LANGUAGE(COBOL)
                                                           RSL(PUBLIC)
        PROGRAM(MQPMSI ) GROUP(MQM) LANGUAGE(COBOL)
 DEFINE
                                                           RSL(PUBLIC)
        PROGRAM(MQPMDEL ) GROUP(MQM) LANGUAGE(COBOL)
 DEFINE
                                                           RSL(PUBLIC)
DEFINE
        PROGRAM(MQPMMOQ ) GROUP(MQM) LANGUAGE(COBOL)
                                                           RSL(PUBLIC)
        PROGRAM(MQPMMOC ) GROUP(MQM) LANGUAGE(COBOL)
 DEFINE
                                                           RSL(PUBLIC)
DEFINE
        PROGRAM(MQPMCPG ) GROUP(MQM) LANGUAGE(COBOL)
                                                           RSL(PUBLIC)
DEFINE PROGRAM(MQPXQC ) GROUP(MQM) LANGUAGE(COBOL)
                                                           RSL(PUBLIC)
*-- NON-ADMINISTRATOR
DEFINE PROGRAM(MQPAIPO ) GROUP(MQM) LANGUAGE(COBOL)
                                                           RSL(PUBLIC)
        PROGRAM(MQPAIP1 ) GROUP(MQM) LANGUAGE(COBOL)
                                                           RSL(PUBLIC)
 DEFINE
DEFINE
        PROGRAM(MQPAIP2 ) GROUP(MQM) LANGUAGE(COBOL)
                                                           RSL(PUBLIC)
 DEFINE PROGRAM(MQPSEND ) GROUP(MQM) LANGUAGE(COBOL)
                                                           RSL(PUBLIC)
 DEFINE PROGRAM(MQPRECV ) GROUP(MQM) LANGUAGE(COBOL)
                                                           RSL(PUBLIC)
 DEFINE PROGRAM(MQPRPRT ) GROUP(MQM) LANGUAGE(COBOL)
                                                           RSL(PUBLIC)
DEFINE PROGRAM(MQPCCKPT) GROUP(MQM) LANGUAGE(COBOL)
                                                           RSL(PUBLIC)
 DEFINE PROGRAM(MQPQUE1 ) GROUP(MQM) LANGUAGE(COBOL)
                                                           RSL(PUBLIC)
```

```
RSL(PUBLIC)
 DEFINE
         PROGRAM(MOPQUE2 ) GROUP(MOM) LANGUAGE(COBOL)
 DEFINE
         PROGRAM(MQPECHO ) GROUP(MQM)
                                       LANGUAGE (COBOL)
                                                             RSL(PUBLIC)
 DEFINE
         PROGRAM(MQPINIT1) GROUP(MQM)
                                       LANGUAGE (COBOL)
                                                             RSL(PUBLIC)
 DEFINE
         PROGRAM(MQPINIT2) GROUP(MQM)
                                       LANGUAGE (COBOL)
                                                             RSL(PUBLIC)
 DEFINE
         PROGRAM(MQPSSQ ) GROUP(MQM)
                                       LANGUAGE (COBOL)
                                                             RSL(PUBLIC)
         PROGRAM(MQPSCHK) GROUP(MQM)
                                                             RSL(PUBLIC)
 DEFINE
                                       LANGUAGE (COBOL)
         PROGRAM(MOPERR ) GROUP(MOM) LANGUAGE(COBOL)
                                                             RSL(PUBLIC)
 DEFINE
 DEFINE
         PROGRAM(MOPEXT1 ) GROUP(MOM) LANGUAGE(COBOL)
                                                             RSL(PUBLIC)
         PROGRAM(MOPFINDO) GROUP(MOM) LANGUAGE(COBOL)
                                                             RSL(PUBLIC)
 DEFINE
         PROGRAM(MQPQDEL )
                            GROUP (MQM) LANGUAGE (COBOL)
                                                             RSL(PUBLIC)
 DEFINE
         PROGRAM(MQPSTOP ) GROUP(MQM) LANGUAGE(COBOL)
                                                             RSL(PUBLIC)
 DEFINE
 DEFINE
         PROGRAM(MQPSTART) GROUP(MQM) LANGUAGE(COBOL)
                                                             RSL(PUBLIC)
 DEFINE
         PROGRAM(MQPSREC )
                            GROUP (MQM) LANGUAGE (COBOL)
                                                             RSL(PUBLIC)
 DEFINE
         PROGRAM(MQPQREC ) GROUP(MQM) LANGUAGE(COBOL)
                                                             RSL(PUBLIC)
 DEFINE
         PROGRAM(MQPSMAP ) GROUP(MQM)
                                       LANGUAGE (COBOL)
                                                             RSL(PUBLIC)
 DEFINE
         PROGRAM(MQPSSET ) GROUP(MQM)
                                       LANGUAGE (COBOL)
                                                             RSL(PUBLIC)
 DEFINE
         PROGRAM(MQPSENV ) GROUP(MQM)
                                       LANGUAGE (COBOL)
                                                             RSL(PUBLIC)
 DEFINE
         PROGRAM (MQPCMD )
                            GROUP (MQM)
                                       LANGUAGE (COBOL)
                                                             RSL(PUBLIC)
 DEFINE
         PROGRAM(MQPVSAM ) GROUP(MQM)
                                       LANGUAGE (COBOL)
                                                             RSL(PUBLIC)
 DEFINE
         PROGRAM(MQPTCPLN) GROUP(MQM) LANGUAGE(C)
                                                             RSL(PUBLIC)
 DEFINE
         PROGRAM(MQPTCPSV) GROUP(MQM) LANGUAGE(C)
                                                             RSL(PUBLIC)
 DEFINE
         PROGRAM(MQPCABND) GROUP(MQM)
                                       LANGUAGE(C)
                                                             RSL(PUBLIC)
 DEFINE
         PROGRAM (MQPXO)
                            GROUP (MQM)
                                       LANGUAGE (ASSEMBLER)
                                                            RSL(PUBLIC)
                            GROUP (MQM)
 DEFINE
         PROGRAM (MQPX1)
                                       LANGUAGE(ASSEMBLER) RSL(PUBLIC)
         PROGRAM (MQPIDCMS) GROUP (MQM) LANGUAGE (ASSEMBLER)
 DEFINE
         PROGRAM(DCHFMT4) GROUP(MQM) LANGUAGE(C)
DEFINE
*-- MAPS
DEFINE MAPSET(MQMMTP ) GROUP(MQM) RSL(PUBLIC)
         MAPSET (MQMMCFG ) GROUP (MQM) RSL (PUBLIC)
 DEFINE
 DEFINE
         MAPSET (MQMMMON ) GROUP (MQM) RSL (PUBLIC)
         MAPSET (MQMMOPR ) GROUP (MQM) RSL (PUBLIC)
 DEFINE
         MAPSET (MQMDISP ) GROUP (MQM) RSL (PUBLIC)
 DEFINE
 DEFINE
         MAPSET (MQMMSYS ) GROUP (MQM) RSL (PUBLIC)
         MAPSET (MQMMQUE ) GROUP (MQM) RSL (PUBLIC)
 DEFINE
         MAPSET (MQMMCHN ) GROUP (MQM) RSL (PUBLIC)
 DEFINE
         MAPSET (MQMMSS ) GROUP (MQM) RSL (PUBLIC)
 DEFINE
         MAPSET (MQMMSC ) GROUP (MQM) RSL (PUBLIC)
 DEFINE
 DEFINE
         MAPSET (MQMMMSN ) GROUP (MQM) RSL (PUBLIC)
         MAPSET(MQMMSI ) GROUP(MQM) RSL(PUBLIC)
 DEFINE
         MAPSET (MQMMDEL ) GROUP (MQM) RSL (PUBLIC)
 DEFINE
         MAPSET (MQMMMOQ ) GROUP (MQM) RSL (PUBLIC)
 DEFINE
         MAPSET (MQMMMOC ) GROUP (MQM) RSL (PUBLIC)
 DEFINE
DEFINE
         MAPSET (MQMMCPG ) GROUP (MQM) RSL (PUBLIC)
*-- TEST PROGRAMS
 DEFINE
         PROGRAM(TTPTST1 ) GROUP(MQM) LANGUAGE(COBOL)
                                                             RSL(PUBLIC)
 DEFINE
         PROGRAM(TTPTST2 ) GROUP(MQM) LANGUAGE(COBOL)
                                                             RSL(PUBLIC)
 DEFINE
         PROGRAM(TTPTST3 ) GROUP(MQM) LANGUAGE(COBOL)
                                                             RSL(PUBLIC)
DEFINE
         MAPSET(TTMTST3 ) GROUP(MQM) RSL(PUBLIC)
                          Definitions of MQ/Series Transactions
 DEFINE TRANSACTION(MQBI)
                            GROUP (MQM) PROGRAM (MQBICITK)
 DEFINE TRANSACTION (MQBX)
                            GROUP (MQM) PROGRAM (MQBICIRH)
 DEFINE TRANSACTION (MQMT)
                            GROUP(MQM) PROGRAM(MQPMTP)
 DEFINE TRANSACTION (MQMC)
                            GROUP (MQM) PROGRAM (MQPMCFG)
 DEFINE TRANSACTION (MQMO)
                            GROUP (MQM) PROGRAM (MQPMOPR)
 DEFINE TRANSACTION (MQMM)
                            GROUP (MQM) PROGRAM (MQPMMON)
 DEFINE TRANSACTION (MQBQ)
                            GROUP(MQM) PROGRAM(MQPDISP)
 DEFINE TRANSACTION (MQMS)
                            GROUP(MQM) PROGRAM(MQPMSYS)
 DEFINE TRANSACTION (MQDS)
                            GROUP(MQM) PROGRAM(MQPMSYS)
 DEFINE TRANSACTION(MQMQ)
                            GROUP (MQM)
                                       PROGRAM(MQPMQUE)
 DEFINE TRANSACTION(MQDQ)
                            GROUP (MQM)
                                       PROGRAM(MQPMQUE)
 DEFINE TRANSACTION (MQMH)
                            GROUP (MQM) PROGRAM (MQPMCHN)
                            GROUP (MQM) PROGRAM (MQPMCHN)
 DEFINE TRANSACTION (MQDH)
```

```
DEFINE TRANSACTION (MQMA)
                            GROUP (MQM) PROGRAM (MQPMSS)
DEFINE TRANSACTION (MQMB)
                            GROUP (MQM) PROGRAM (MQPMSC)
                            GROUP (MQM) PROGRAM (MQPMMSN)
 DEFINE TRANSACTION (MQMR)
                            GROUP(MQM) PROGRAM(MQPMSI)
 DEFINE TRANSACTION (MQMI)
 DEFINE TRANSACTION (MQMD)
                            GROUP (MQM) PROGRAM (MQPMDEL)
                            GROUP (MQM) PROGRAM (MQPMMOQ)
 DEFINE TRANSACTION (MQQM)
 DEFINE TRANSACTION (MQCM)
                            GROUP (MOM) PROGRAM (MOPMMOC)
 DEFINE TRANSACTION (MQIT)
                            GROUP (MQM) PROGRAM (MQPINIT1)
 DEFINE TRANSACTION (MQ02)
                            GROUP(MQM) PROGRAM(MQPAIP2)
 DEFINE TRANSACTION (MQ01)
                            GROUP(MQM) PROGRAM(MQPRECV) TWASIZE(8)
 DEFINE TRANSACTION (MQ03)
                            GROUP (MQM) PROGRAM (MQPSEND)
 DEFINE TRANSACTION (MQSS)
                            GROUP (MQM) PROGRAM (MQPSSQ)
 DEFINE TRANSACTION (MQSM)
                            GROUP (MQM) PROGRAM (MQPSCHK)
 DEFINE TRANSACTION (MQER)
                            GROUP(MQM) PROGRAM(MQPERR)
 DEFINE TRANSACTION (MQQD)
                            GROUP (MQM) PROGRAM (MQPQDEL)
 DEFINE TRANSACTION (MQQA)
                            GROUP (MQM) PROGRAM (MQPQDEL)
 DEFINE TRANSACTION (MQST)
                            GROUP(MQM) PROGRAM(MQPSTOP)
 DEFINE TRANSACTION (MQSU)
                            GROUP(MQM) PROGRAM(MQPSSET)
 DEFINE TRANSACTION (MQSE)
                            GROUP(MQM) PROGRAM(MQPSENV)
 DEFINE TRANSACTION (MQSR)
                            GROUP(MQM) PROGRAM(MQPSREC)
                            GROUP (MQM) PROGRAM (MQPQREC)
 DEFINE TRANSACTION (MQSQ)
                            GROUP (MQM) PROGRAM (MQPTCPLN) TWASIZE (8)
 DEFINE TRANSACTION (MQTL)
 DEFINE TRANSACTION (MQRG)
                            GROUP (MQM)
                                        PROGRAM(MQPVSAM)
DEFINE TRANSACTION (MQMP)
                            GROUP (MQM) PROGRAM (MQPMCPG)
DEFINE TRANSACTION(MQDP)
                            GROUP (MQM) PROGRAM (MQPMCPG)
*-- Test Transactions
DEFINE TRANSACTION(TST1)
                            GROUP(MQM) PROGRAM(TTPTST1)
 DEFINE TRANSACTION(TST2)
                            GROUP(MQM) PROGRAM(TTPTST2)
                            GROUP(MQM) PROGRAM(TTPTST3)
 DEFINE TRANSACTION(TST3)
                            GROUP(MQM) PROGRAM(MQPCMD)
DEFINE TRANSACTION(MQCL)
*-- Add MQ/Series group to the standard VSE/ESA list.
ADD GROUP (MQM) LIST (VSELIST)
/*
/&
* ** E0J
```

CICS CSD JCL

Appendix C. Application Programming Reference

This appendix should be used in conjunction with the *MQSeries Application Programming Reference* manual.

Structure data types

The following structure data types are supported by MQSeries for VSE/ESA V2.1:

MQDLH Dead letter header
MQGMO Get message options
MQMD Message descriptor
MQOD Object descriptor
MQPMO Put message options
MQTM Trigger message 2

The declarations of these structures are as described in the *MQSeries Application Programming Reference*, with the following exceptions.

MQDLH – Dead-letter header

Fields

Version (MQLONG)

Structure version number.

The value must be:

MQDLH VERSION 1

Version number for dead-letter header structure.

Reason (MQLONG)

Reason message arrived on dead-letter (undelivered-message) queue.

This identifies the reason why the message was placed on the dead-letter queue instead of on the original destination queue. It should be one of the MQRC * values (for example, MQRC Q FULL).

The initial value of this field is MQRC_NONE.

PutApplType (MQLONG)

Type of application that put message on dead-letter (undelivered-message) queue.

This field has the same meaning as the *PutApplType* field in the message descriptor MQMD.

The value used by MQSeries for VSE/ESA is MQAT_CICS_VSE.

PutApplName (MQCHAR28)

Name of application that put message on dead-letter (undelivered-message) queue.

The format of the name is an eight character applid, followed by a four character tranid.

© Copyright IBM Corp. 1995, 2000 143

MQGMO – Get message options

The fields in the Version 1 structure only are supported.

Fields

Version (MQLONG)

Structure version number.

The value must be:

MQGMO_VERSION_1

Version-1 get-message options structure.

Options (MQLONG)

Options that control the action of MQGET.

The following options are supported:

MQGMO WAIT

MQGMO NO WAIT

MQGMO_SYNCPOINT

MQGMO_BROWSE_FIRST

MQGMO BROWSE NEXT

MQGMO_ACCEPT_TRUNCATED_MSG

MQGMO_MSG_UNDER_CURSOR

MQGMO_LOCK

MQGMO_UNLOCK

MQGMO_CONVERT

Signal1 (MQLONG)

Signal.

This is a reserved field; its value is not significant.

Signal2 (MQLONG)

Signal identifier.

This is a reserved field; its value is not significant.

MQMD – Message descriptor

The fields in the Version 1 structure only are supported.

Fields

Version (MQLONG)

Structure version number.

The value must be:

MQMD VERSION 1

Version-1 message descriptor structure.

Report (MQLONG)

Options for report messages.

This field identifies the required report options associated with the message.

The value must be one of the following: MQRO NONE No report options required. MQRO COA Confirm on arrival. MQRO_COA_WITH_DATA Confirm on arrival with 100 bytes of data. MQRO_COA_WITH_FULL_DATA Confirm on arrival with full message data. MQRO_COD Confirm on delivery. MQRO_COD_WITH_DATA Confirm on delivery with 100 bytes of data. MQRO COD WITH FULL DATA Confirm on delivery with full message data. MQRO_COPY_MSG_ID_TO_CORREL_ID Use MSG ID of message for CORREL ID of message. MQRO_NEW_MSG_ID Generate a new MSG ID for report message. MQRO_PASS_CORREL_ID Use CORREL ID of message for remort message. MQRO_PASS_MSG_ID Use MSG ID of message for report message. MsgType (MQLONG) Message type. This indicates the type of the message. The value must be one of the following: MQMT_DATAGRAM Message not requiring a reply. MQMT_REQUEST Message requiring a reply. MQMT REPLY Reply to an earlier request message. MQMT_REPORT Report message. There are no application-defined values. Expiry (MQLONG) Message lifetime. This is a reserved field. The value must be -1. Feedback (MQLONG)

Feedback or reason code.

Feedback codes are grouped as follows:

MQFB NONE

No feedback provided.

MQFB_SYSTEM_FIRST

Lowest value for system-generated feedback.

MQFB_SYSTEM_LAST

Highest value for system-generated feedback.

MQFB APPL FIRST

Lowest value for application-generated feedback.

MQFB_APPL_LAST

Highest value for application-generated feedback.

Applications that generate report messages should not use feedback codes in the system range (other than MQFB_QUIT), unless they wish to simulate report messages generated by the queue manager or message channel agent.

A special feedback code is:

MQFB_QUIT

Application should end.

CodedCharSetId (MQLONG)

Coded character set identifier.

The following value only is defined:

MQCCSI Q MGR

Queue manager's coded character set identifier.

Format (MQCHAR8)

Format name.

The queue manager built-in formats are:

MQFMT_NONE

No format name.

MQFMT ADMIN

Command server request/reply message.

MQFMT_CICS

CICS information header.

MQFMT_COMMAND_1

Type 1 command reply message.

MQFMT_COMMAND_2

Type 2 command reply message.

MQFMT_DEAD_LETTER_HEADER

Dead-letter header.

MQFMT_DIST_HEADER

Distribution-list header.

MQFMT_EVENT Event mesaage. MQFMT IMS IMS information header. MQFMT IMS VAR STRING IMS variable string. MQFMT_PCF User-defined message in programmable command format (PCF). MQFMT_REF_MSG_HEADER Reference message header. MQFMT RF HEADER Reference header. MQFMT_SAP SAP information header. MQFMT STRING String. MQFMT_TRIGGER Trigger. Priority (MQLONG) Message priority. There is no special value for this field. Persistence (MQLONG) Message persistence. For the MQPUT and MQPUT1 calls, the value must be one of the following: MQPER_PERSISTENT Message is persistent. MQPER_NOT_PERSISTENT Message is not persistent. CorrelId (MQBYTE24) Correlation identifier. The following special value may be used: MQCI_NONE No correlation identifier is specified. BackoutCount (MQLONG) Backout counter. This is a reserved field. UserIdentifier (MQCHAR12) User identifier.

This is a reserved field.

```
AccountingToken (MQBYTE32)
```

Accounting token.

This is a reserved field.

ApplIdentityData (MQCHAR32)

Application data relating to identity.

This is a reserved field.

PutApplType (MQLONG)

Type of application that put the message.

This is a reserved field.

PutApplName (MQCHAR28)

Name of application that put the message.

This is a reserved field.

PutDate (MQCHAR8)

Date when message was put.

This is a reserved field.

PutTime (MQCHAR8)

Time when message was put.

This is a reserved field.

ApplOriginData (MQCHAR4)

Application data relating to origin.

This is a reserved field.

MQOD - Object descriptor

The MQOD structure is used to specify a queue object. The fields in the Version 1 structure only are supported.

Fields

Version (MQLONG)

Structure version number.

The value must be:

MQOD_VERSION_1

Version-1 object descriptor structure.

ObjectType (MQLONG)

Object type.

Type of object being named in *ObjectName*. The value must be:

MQOT Q

Queue.

DynamicQName (MQCHAR48)

Dynamic queue name.

This is a reserved field.

AlternateUserId (MQCHAR12)

Alternate user identifier.

This is a reserved field.

MQPMO – Put message options

The fields in the Version 1 structure only are supported.

Fields

Version (MQLONG)

Structure version number.

The value must be:

MQPMO_VERSION_1

Version-1 put-message options structure.

Options (MQLONG)

Options that control the action of MQPUT and MQPUT1.

The following option only is supported:

MQPMO SYNCPOINT

Context (MQHOBJ)

Object handle of input queue.

This is a reserved field.

KnownDestCount (MQLONG)

Number of messages sent successfully to local queues.

This is a reserved field.

UnknownDestCount (MQLONG)

Number of messages sent successfully to remote queues.

This is a reserved field.

InvalidDestCount (MQLONG)

Number of messages that could not be sent.

This is a reserved field.

ResolvedQName (MQCHAR48)

Resolved name of destination queue.

This is a reserved field.

MQTM - Trigger message

On the MQSeries for VSE/ESA platform, triggers are invoked by the queue manager using either the transaction ID code, or program ID code, in the queue definition.

The transaction ID, or program ID, determines if the trigger is invoked using an EXEC CICS START, or EXEC CICS LINK, program respectively.

Trigger programs using the START mechanism can use the EXEC CICS RETRIEVE program to retrieve the trigger data structure. Programs invoked by the LINK mechanism can retrieve the MQTM structure in the DFHCOMMAREA.

Fields

Version (MQLONG)

Structure version number.

The value must be:

MQTM_VERSION_1

Version number for trigger message structure.

ProcessName (MQCHAR48)

Name of process object.

This is a reserved field.

TriggerData (MQCHAR64)

Trigger data.

On MQSeries for VSE/ESA this is a 13-byte field, consisting of:

4-byte transaction ID code

8-byte program ID code

1-byte trigger-event flag

ApplType (MQLONG)

Application type.

On MQSeries for VSE/ESA *Appl Type* has the following standard value:

MQAT_CICS_VSE

MQSeries for VSE/ESA application.

The initial value of this field is 0.

ApplId (MQCHAR256)

Application identifier.

On MQSeries for VSE/ESA Appl Id is:

• A CICS transaction ID (for MQAT_CICS_VSE applications).

EnvData (MQCHAR128)

Environment data.

This is a reserved field.

UserData (MQCHAR128)

User data.

Contains user-defined data configured in the queue definition of the queue that initiates the trigger instance.

MQI calls

This section identifies the MQI calls supported by MQSeries for VSE/ESA, which are:

MQCLOSE Close object

MQCONN Connect queue manager
MQDISC Disconnect queue manager

MQGET Get message

MQINQ Inquire about object attributes

MQOPEN Open object
MQPUT Put message
MQPUT1 Put one message
MQSET Set object attributes

These calls work as described in the *MQSeries Application Programming Reference* manual, except as described in the remainder of this section.

MQCLOSE - Close object

Parameters

Options (MQLONG) - input

Options that control the action of MQCLOSE.

The Options parameter controls how the object is closed.

The following option only is supported, and must be specified:

MQCO_NONE

No optional close processing required.

Reason (MQLONG) - output

Reason code qualifying CompCode.

If CompCode is MQCC_FAILED:

MQRC CONNECTION BROKEN

(2009, X'7D9') Connection to gueue manager lost.

MQRC_HCONN_ERROR

(2018, X'7E2') Connection handle not valid.

MQRC_HOBJ_ERROR

(2019, X'7E3') Object handle not valid.

MQRC_OPTIONS_ERROR

(2046, X'7FE') Options not valid or not consistent.

MQRC_STORAGE_NOT_AVAILABLE

(2071, X'817') Insufficient storage available.

MQCONN - Connect queue manager

The name specified must be the name of a local queue manager. No substitution through an alias queue manager can be used.

Parameters

QMgrName (MQCHAR48) - input

Name of queue manager.

The name specified must be the name of a local queue manager. In MQSeries for VSE/ESA there is only one queue manager in a CICS partition.

Reason (MQLONG) - output

Reason code qualifying CompCode.

If CompCode is MQCC FAILED:

MQRC_MAX_CONNS_LIMIT_REACHED

(2025, X'7E9') Maximum number of connections reached.

MQRC Q MGR NAME ERROR

(2058, X'80A') Queue manager name not valid or not known.

MQRC_Q_MGR_NOT_AVAILABLE

(2059, X'80B') Queue manager not available for connection.

MQRC_STORAGE_NOT_AVAILABLE

(2071, X'817') Insufficient storage available.

MQRC_UNEXPECTED_ERROR

(2195, X'893') Unexpected error occurred.

MQDISC – Disconnect queue manager

Parameters

CompCode (MQLONG) - output

Completion code.

It is one of the following:

MQCC OK

Successful completion.

MQCC FAILED

Call failed.

Reason (MQLONG) - output

Reason code qualifying CompCode.

If CompCode is MQCC_FAILED:

MQRC_ADAPTER_DISC_LOAD_ERROR

(2138, X'85A') Unable to load adapter disconnection module.

MQRC_CONNECTION_BROKEN

(2009, X'7D9') Connection to queue manager lost.

MQRC HCONN ERROR

(2018, X'7E2') Connection handle not valid.

MQRC_STORAGE_NOT_AVAILABLE

(2071, X'817') Insufficient storage available.

MQRC UNEXPECTED ERROR

(2195, X'893') Unexpected error occurred.

MQGET – Get message

Parameters

Hobj (MQHOBJ) - input Object handle.

> The queue must have been opened with one or more of the following options:

MQOO_INPUT_SHARED MQOO_INPUT_EXCLUSIVE MQOO BROWSE

Reason (MQLONG) - output

Reason code qualifying CompCode.

The reason codes listed below are the ones that the queue manager can return for the Reason parameter.

If CompCode is MQCC WARNING:

MQRC_TRUNCATED_MSG_ACCEPTED

(2079, X'81F') Truncated message returned (processing completed).

MQRC TRUNCATED MSG FAILED

(2080, X'820') Truncated message returned (processing not completed).

If CompCode is MQCC_FAILED:

MQRC BUFFER LENGTH ERROR

(2005, X'7D5') Buffer length parameter not valid.

MQRC CONNECTION BROKEN

(2009, X'7D9') Connection to gueue manager lost.

MQRC_CONVERTED_MSG_TOO_BIG

(2120, X'848') Converted data too big for buffer.

MQRC DBCS ERROR

(2150, X'866') DBCS string not valid.

MQRC_FILE_SYSTEM_ERROR

(2216, X'8A8') Queuer received file error.

MQRC FORMAT ERROR

(2110, X'83E') Format field not valid.

MQRC_GET_INHIBITED

(2016, X'7E0') Gets inhibited for the queue.

MQRC GMO ERROR

(2186, X'88A') Get-message options structure not valid.

MQRC_HCONN_ERROR

(2018, X'7E2') Connection handle not valid.

MQRC HOBJ ERROR

(2019, X'7E3') Object handle not valid.

MQRC MD ERROR

(2026, X'7EA') Message descriptor not valid.

MQRC_NO_MSG_AVAILABLE

(2033, X'7F1') No message available.

MQRC NO MSG UNDER CURSOR

(2034, X'7F2') Browse cursor not positioned on message.

153

	MODO NOT CONVERTED
!	MQRC_NOT_CONVERTED
I	(2119, X'847') Application message data not converted.
	MQRC_NOT_OPEN_FOR_BROWSE
	(2036, X'7F4') Queue not open for browse.
	MQRC_NOT_OPEN_FOR_INPUT
	(2037, X'7F5') Queue not open for input.
	MQRC_OPTIONS_ERROR
	(2046, X'7FE') Options not valid or not consistent.
1	MQRC_SOURCE_CCSID_ERROR
1	(2111, X'83F') Source coded character set identifier not valid.
1	MQRC_SOURCE_DECIMAL_ENC_ERROR
1	(2113, X'841') Packed-decimal encoding in message not
1	recognized.
1	MQRC_SOURCE_FLOAT_ENC_ERROR
1	(2114, X'842') Floating-point encoding in message not recognized.
I	MQRC_SOURCE_INTEGER_ENC_ERROR
1	(2112, X'840') Source integer encoding not recognized.
I	MQRC_SOURCE_LENGTH_ERROR
1	(2143, X'85F') Source length parameter not valid.
	MQRC_STORAGE_NOT_AVAILABLE
	(2071, X'817') Insufficient storage available.
1	MQRC_TARGET_CCSID_ERROR
I	(2115, X'843') Target coded character set identifier not valid.
I	MQRC_TARGET_DECIMAL_ENC_ERROR
1	(2117, X'845') Packed-decimal encoding specified by receiver not
I	recognized.
I	MQRC_TARGET_FLOAT_ENC_ERROR
I	(2118, X'846') Floating-point encoding specified by receiver not
1	recognized.
1	MQRC_TARGET_INTEGER_ENC_ERROR
1	(2116, X'844') Target integer encoding not recognized.
I	MQRC_TARGET_LENGTH_ERROR
I	(2144, X'860') Target length parameter not valid.
	MQRC_WAIT_INTERVAL_ERROR
	(2090, X'82A') Wait interval in MQGMO not valid.
MQINQ – Inquire about object attributes	
Parameters	
	ors (MQLONG×SelectorCount) — input
	Array of attribute selectors.
	,
	MQSeries for VSE/ESA supports only the following selectors:
1	Selectors for queue managers

Selectors for queue managers
MQCA_Q_MGR_NAME
Local queue manager name.
MQCA_DEAD_LETTER_Q_NAME
Local dead letter queue name.
MQCA_Q_MGR_DESC
Local queue manager description.
MQIA CODED CHAR SET ID

Local code page for queue manager.

MQIA MAX HANDLES

Maximum number of concurrent connections.

MQIA_MAX_MSG_LENGTH

Default message length for queue definitions.

MQIA MAX UNCOMMITTED MSGS

System checkpoint threshold.

Selectors for all types of queue

MQIA DEF PERSISTENCE

Default message persistence.

MQIA_INHIBIT_PUT

Whether put operations are allowed.

MQIA Q DESC

Queue description.

MQIA_Q_NAME

Queue name.

MQIA Q TYPE

Queue type.

Selectors for local queues

MQCA CREATION DATE

Queue creation date (MQ_CREATION_DATE_LENGTH).

MQCA_CREATION_TIME

Queue creation time (MQ_CREATION_TIME_LENGTH).

MQCA_INITIATION_Q_NAME

Initiation queue name (MQ_Q_NAME_LENGTH).

MQIA_CURRENT_Q_DEPTH

Number of messages on queue.

MQIA DEFINITION TYPE

Queue definition type.

MQIA_INHIBIT_GET

Whether get operations are allowed.

MQIA_MAX_MSG_LENGTH

Maximum message length.

MQIA MAX Q DEPTH

Maximum number of messages allowed on queue.

MQIA_OPEN_INPUT_COUNT

Number of MQOPEN calls that have the queue open for input.

MQIA OPEN OUTPUT COUNT

Number of MQOPEN calls that have the queue open for output.

MQIA_TRIGGER_CONTROL

Trigger control.

MQIA_TRIGGER_TYPE

Trigger type.

MQIA_USAGE

Usage.

Selectors for local definitions of remote queues

MQCA_REMOTE_Q_MGR_NAME

Name of remote queue manager

(MQ_Q_MGR_NAME_LENGTH).

MQCA_REMOTE_Q_NAME

Name of remote queue as known on remote queue manager (MQ_Q_NAME_LENGTH).

MQCA XMIT Q NAME

Name of local transmission queue.

Selectors for alias queues

MQCA_BASE_Q_NAME

Name of queue that alias resolves to

(MQ_Q_NAME_LENGTH).

MQIA_INHIBIT_GET

Whether get operations are allowed.

Reason (MQLONG) - output

Reason code qualifying *CompCode*.

If CompCode is MQCC_FAILED:

MQRC_CHAR_ATTR_LENGTH_ERROR

(2006, X'7D6') Length of character attributes not valid.

MQRC_CHAR_ATTRS_ERROR

(2007, X'7D7') Character attributes string not valid.

MQRC_CONNECTION_BROKEN

(2009, X'7D9') Connection to queue manager lost.

MQRC_HCONN_ERROR

(2018, X'7E2') Connection handle not valid.

MQRC_HOBJ_ERROR

(2019, X'7E3') Object handle not valid.

MQRC INT ATTR COUNT ERROR

(2021, X'7E5') Count of integer attributes not valid.

MQRC_INT_ATTRS_ARRAY_ERROR

(2023, X'7E7') Integer attributes array not valid.

MQRC NOT OPEN FOR INQUIRE

(2038, X'7F6') Queue not open for inquire.

MQRC_SELECTOR_COUNT_ERROR

(2065, X'811') Count of selectors not valid.

MQRC_SELECTOR_ERROR

(2067, X'813') Attribute selector not valid.

MQRC_SELECTOR_LIMIT_EXCEEDED

(2066, X'812') Count of selectors too big.

MQRC_STORAGE_NOT_AVAILABLE

(2071, X'817') Insufficient storage available.

MQRC UNEXPECTED ERROR

(2195, X'893') Unexpected error occurred.

MQOPEN - Open object

The MQOPEN call establishes access to an object. The following types of object are valid:

- Queue
- Queue manager

Parameters

Options (MQLONG) - input

Options that control the action of MQOPEN.

The following options apply and you must specify at least one of these. However, you cannot specify the two input options together.

MQOO BROWSE

MQOO_INPUT_SHARED

MQOO_INPUT_EXCLUSIVE

MQOO INQUIRE

MQOO OUTPUT

The options are valid for alias, local, and remote queues, as described in the *MQSeries Application Programming Reference* manual.

CompCode (MQLONG) - output

Completion code.

It is one of the following:

MQCC OK

Successful completion.

MQCC_FAILED

Call failed.

Reason (MQLONG) - output

Reason code qualifying CompCode.

If CompCode is MQCC_FAILED:

MQRC_ALIAS_BASE_Q_TYPE_ERROR

(2001, X'7D1') Alias base queue not a valid type.

MQRC CONNECTION BROKEN

(2009, X'7D9') Connection to queue manager lost.

MQRC_HANDLE_NOT_AVAILABLE

(2017, X'7E1') No more handles available.

MQRC_HCONN_ERROR

(2018, X'7E2') Connection handle not valid.

MQRC_OBJECT_IN_USE

(2042, X'7FA') Object already open with conflicting options.

MQRC OBJECT TYPE ERROR

(2043, X'7FB') Object type not valid.

MQRC_OD_ERROR

(2044, X'7FC') Object descriptor structure not valid.

MQRC_OPTION_NOT_VALID_FOR_TYPE

(2045, X'7FD') Option not valid for object type.

MQRC OPTIONS ERROR

(2046, X'7FE') Options not valid or not consistent.

MQRC_STORAGE_NOT_AVAILABLE

(2071, X'817') Insufficient storage available.

MQRC_UNEXPECTED_ERROR

(2195, X'893') Unexpected error occurred.

MQRC_UNKNOWN_ALIAS_BASE_Q

(2082, X'822') Unknown alias base queue.

MQRC UNKNOWN OBJECT NAME

(2085, X'825') Unknown object name.

MQRC UNKNOWN OBJECT Q MGR

(2086, X'826') Unknown object queue manager.

MQRC_UNKNOWN_REMOTE_Q_MGR

(2087, X'827') Unknown remote queue manager.

MQPUT – Put message

Parameters

Reason (MQLONG) - output

Reason code qualifying CompCode.

If CompCode is MQCC WARNING:

MQRC_PRIORITY_EXCEEDS_MAXIMUM

(2049, X'801') Message Priority exceeds maximum value supported.

If CompCode is MQCC_FAILED:

MQRC_BUFFER_LENGTH_ERROR

(2005, X'7D5') Buffer length parameter not valid.

MQRC_CONNECTION_BROKEN

(2009, X'7D9') Connection to gueue manager lost.

MQRC_CONVERTED_MSG_TOO_BIG

(2120, X'848') Converted data too big for buffer.

MQRC DBCS ERROR

(2150, X'866') DBCS string not valid.

MQRC_EXPIRY_ERROR

(2013, X'7DD') Expiry time not valid.

MQRC FEEDBACK ERROR

(2014, X'7DE') Feedback code not valid.

MQRC_FORMAT_ERROR

(2110, X'83E') Format field not valid.

MQRC HCONN ERROR

(2018, X'7E2') Connection handle not valid.

MQRC_HOBJ_ERROR

(2019, X'7E3') Object handle not valid.

MQRC MD ERROR

(2026, X'7EA') Message descriptor not valid.

MQRC_MISSING_REPLY_TO_Q

(2027, X'7EB') Missing reply-to queue.

MQRC_MSG_TOO_BIG_FOR_Q

(2030, X'7EE') Message length greater than maximum for queue.

MQRC MSG TYPE ERROR

(2029, X'7ED') Message type in message descriptor not valid.

MQRC_NOT_CONVERTED

(2119, X'847') Application message data not converted.

MQRC NOT OPEN FOR OUTPUT

(2039, X'7F7') Queue not open for output.

MQRC_OPTIONS_ERROR

(2046, X'7FE') Options not valid or not consistent.

MQRC PERSISTENCE ERROR

(2047, X'7FF') Persistence not valid.

MQRC_PMO_ERROR

(2173, X'87D') Put-message options structure not valid.

(2053, X'805') Queue already contains maximum number of messages. MQRC_Q_SPACE_NOT_AVAILABLE (2056, X'808') No space available on disk for queue. MQRC_REPORT_OPTIONS_ERROR (2061, X'80D') Report options in message descriptor not valid. MQRC SOURCE CCSID ERROR (2111, X'83F') Source coded character set identifier not valid. MQRC_SOURCE_DECIMAL_ENC_ERROR (2113, X'841') Packed-decimal encoding in message not recognized. MQRC_SOURCE_FLOAT_ENC_ERROR (2114, X'842') Floating-point encoding in message not recognized. MQRC SOURCE INTEGER ENC ERROR (2112, X'840') Source integer encoding not recognized. MQRC_SOURCE_LENGTH_ERROR (2143, X'85F') Source length parameter not valid. MQRC STORAGE NOT AVAILABLE (2071, X'817') Insufficient storage available. MQRC_TARGET_CCSID_ERROR (2115, X'843') Target coded character set identifier not valid. MQRC_TARGET_DECIMAL_ENC_ERROR (2117, X'845') Packed-decimal encoding specified by receiver not recognized. MQRC TARGET FLOAT ENC ERROR (2118, X'846') Floating-point encoding specified by receiver not recognized. MQRC_TARGET_INTEGER_ENC_ERROR (2116, X'844') Target integer encoding not recognized. MQRC_TARGET_LENGTH_ERROR (2144, X'860') Target length parameter not valid. MQRC UNEXPECTED ERROR (2195, X'893') Unexpected error occurred. MQRC UNKNOWN CCSID (2115, X'843') Unknown CCSID.

MQRC PRIORITY ERROR

MQRC PUT INHIBITED

MQRC Q FULL

(2050, X'802') Message priority not valid.

(2051, X'803') Put calls inhibited for the queue.

MQPUT1 – Put one message

Parameters

Reason (MQLONG) – output

Reason code qualifying CompCode.

If CompCode is MQCC WARNING:

MQRC_PRIORITY_EXCEEDS_MAXIMUM

(2049, X'801') Message Priority exceeds maximum value supported.

```
If CompCode is MQCC FAILED:
MQRC_ALIAS_BASE_Q_TYPE_ERROR
     (2001, X'7D1') Alias base queue not a valid type.
MQRC BUFFER LENGTH ERROR
     (2005, X'7D5') Buffer length parameter not valid.
MQRC_CONNECTION_BROKEN
     (2009, X'7D9') Connection to gueue manager lost.
MQRC_CONVERTED_MSG_TOO_BIG
     (2120, X'848') Converted data too big for buffer.
MQRC_DBCS_ERROR
     (2150, X'866') DBCS string not valid.
MQRC_EXPIRY_ERROR
     (2013, X'7DD') Expiry time not valid.
MQRC_FEEDBACK_ERROR
     (2014, X'7DE') Feedback code not valid.
MQRC FORMAT ERROR
     (2110, X'83E') Format field not valid.
MQRC_HANDLE_NOT_AVAILABLE
     (2017, X'7E1') No more handles available.
MQRC_HCONN_ERROR
     (2018, X'7E2') Connection handle not valid.
MQRC_MD_ERROR
     (2026, X'7EA') Message descriptor not valid.
MQRC_MISSING_REPLY_TO_Q
     (2027, X'7EB') Missing reply-to queue.
MQRC MSG TOO BIG FOR Q
     (2030, X'7EE') Message length greater than maximum for gueue.
MQRC_MSG_TYPE_ERROR
     (2029, X'7ED') Message type in message descriptor not valid.
MQRC NOT CONVERTED
     (2119, X'847') Application message data not converted.
MQRC_OBJECT_TYPE_ERROR
     (2043, X'7FB') Object type not valid.
MQRC OD ERROR
     (2044, X'7FC') Object descriptor structure not valid.
MQRC OPTIONS ERROR
     (2046, X'7FE') Options not valid or not consistent.
MQRC PERSISTENCE ERROR
     (2047, X'7FF') Persistence not valid.
MQRC PMO ERROR
     (2173, X'87D') Put-message options structure not valid.
MQRC_PRIORITY_ERROR
     (2050, X'802') Message priority not valid.
MQRC PUT INHIBITED
     (2051, X'803') Put calls inhibited for the queue.
MQRC_Q_FULL
     (2053, X'805') Queue already contains maximum number of
     messages.
MQRC_Q_SPACE_NOT_AVAILABLE
     (2056, X'808') No space available on disk for queue.
MQRC REPORT OPTIONS ERROR
```

(2061, X'80D') Report options in message descriptor not valid.

MQRC SOURCE CCSID ERROR (2111, X'83F') Source coded character set identifier not valid. MQRC_SOURCE_DECIMAL_ENC_ERROR (2113, X'841') Packed-decimal encoding in message not recognized. MQRC_SOURCE_FLOAT_ENC_ERROR (2114, X'842') Floating-point encoding in message not recognized. MQRC_SOURCE_INTEGER_ENC_ERROR (2112, X'840') Source integer encoding not recognized. MQRC_SOURCE_LENGTH_ERROR (2143, X'85F') Source length parameter not valid. MQRC STORAGE NOT AVAILABLE (2071, X'817') Insufficient storage available. MQRC_TARGET_CCSID_ERROR (2115, X'843') Target coded character set identifier not valid. MQRC TARGET DECIMAL ENC ERROR (2117, X'845') Packed-decimal encoding specified by receiver not recognized. MQRC TARGET FLOAT ENC ERROR (2118, X'846') Floating-point encoding specified by receiver not recognized. : MQRC_TARGET_INTEGER_ENC_ERROR (2116, X'844') Target integer encoding not recognized. MQRC_TARGET_LENGTH_ERROR (2144, X'860') Target length parameter not valid. MQRC UNEXPECTED ERROR (2195, X'893') Unexpected error occurred. MQRC_UNKNOWN_ALIAS_BASE_Q (2082, X'822') Unknown alias base queue. MQRC UNKNOWN OBJECT NAME (2085, X'825') Unknown object name. MQRC_UNKNOWN_OBJECT_Q_MGR (2086, X'826') Unknown object queue manager. MQRC UNKNOWN REMOTE Q MGR (2087, X'827') Unknown remote queue manager. MQRC_UNKNOWN_CCSID

MQSET - Set object attributes

Parameters

Hconn (MQHCONN) - input

Connection handle.

The value of *Hconn* was returned by a previous MQCONN call.

Selectors (MQLONG×SelectorCount) - input

Array of attribute selectors.

MQSeries for VSE/ESA supports only the following selectors.

Selectors for all types of queue

(2115, X'843') Unknown CCSID.

MQIA_INHIBIT_PUT

Whether put operations are allowed.

Selectors for local queues

MQIA_INHIBIT_GET

Whether get operations are allowed.

Selectors for alias queues

MQIA INHIBIT GET

Whether get operations are allowed.

Reason (MQLONG) – output

Reason code qualifying CompCode.

If CompCode is MQCC FAILED:

MQRC_CHAR_ATTR_LENGTH_ERROR

(2006, X'7D6') Length of character attributes not valid.

MQRC CHAR ATTRS ERROR

(2007, X'7D7') Character attributes string not valid.

MQRC_CICS_WAIT_FAILED

(2140, X'85C') Wait request rejected by CICS.

MQRC CONNECTION BROKEN

(2009, X'7D9') Connection to queue manager lost.

MQRC_HCONN_ERROR

(2018, X'7E2') Connection handle not valid.

MQRC HOBJ ERROR

(2019, X'7E3') Object handle not valid.

MQRC_INHIBIT_VALUE_ERROR

(2020, X'7E4') Value for inhibit-get or inhibit-put queue attribute not valid.

MQRC_INT_ATTR_COUNT_ERROR

(2021, X'7E5') Count of integer attributes not valid.

MQRC_INT_ATTRS_ARRAY_ERROR

(2023, X'7E7') Integer attributes array not valid.

MQRC_NOT_OPEN_FOR_SET

(2040, X'7F8') Queue not open for set.

MQRC_OBJECT_CHANGED

(2041, X'7F9') Object definition changed since opened.

MQRC Q MGR NAME ERROR

(2058, X'80A') Queue manager name not valid or not known.

MQRC_Q_MGR_NOT_AVAILABLE

(2059, X'80B') Queue manager not available for connection.

MQRC_SELECTOR_COUNT_ERROR

(2065, X'811') Count of selectors not valid.

MQRC_SELECTOR_ERROR

(2067, X'813') Attribute selector not valid.

MQRC_SELECTOR_LIMIT_EXCEEDED

(2066, X'812') Count of selectors too big.

MQRC_STORAGE_NOT_AVAILABLE

(2071, X'817') Insufficient storage available.

MQRC UNEXPECTED ERROR

(2195, X'893') Unexpected error occurred.

Attributes of MQSeries objects

In MQSeries for VSE/ESA, the attributes of all objects are as described in the *MQSeries Application Programming Reference* manual, with the following exception:

· Attributes of process definitions do not apply

The platform constant MQAT_CICS_VSE applies, value 10L.

Reason codes

In MQSeries for VSE/ESA, reason codes (MQRC_) are as described in the MQSeries Application Programming Reference manual.

Reason codes

Appendix D. Application Programming Guidance

This appendix describes:

- · Application program support
- Samples
- Syncpointing
- Triggers

Supporting application programs that use the MQI

MQSeries application programs need specific objects before they can run successfully. For example, Figure 45 shows an application that removes messages from a queue, processes them, and then sends some results to another queue on the same queue manager.

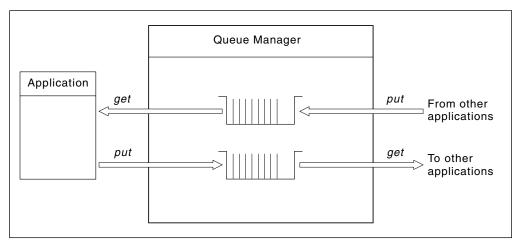


Figure 45. Queues, messages, and applications

Whereas applications can put (using MQPUT) messages on local or remote queues, they can only get (using MQGET) messages directly from local queues.

Before this application can run, these conditions must be satisfied:

- The queue manager must exist and be running.
- The first application queue, from which the messages are to be removed, must be defined.
- The second queue, on which the application puts the messages, must also be defined.
- The application must be able to connect to the queue manager. To do this the queue manager must be linked to the product code.
- The applications that put the messages on the first queue must also connect to a queue manager. If they are remote, they must also be set up with transmission queues and channels. This part of the system is not shown in Figure 45.

© Copyright IBM Corp. 1995, 2000 **165**

Sample source code provided

One COBOL-language sample trigger program, MQPECHO is provided with MQSeries for VSE/ESA. The source code for this program is shown in "Sample program MQPECHO.Z" on page 198, or it can be listed directly from the distribution files. Within the source code for MQPECHO, you can find examples that illustrate the use of the MQI calls in a trigger program.

In addition there are three sample programs, TTPTST1, TTPTST2, and TTPTST3. COBOL language copybook files are provided with the distribution file in the PRD2.MQSERIES library. These files provide examples of all of the MQI calls.

Compiling your application program

The MQI calls are provided in the library PRD2.MQSERIES.

Compilation

Ensure that you include the PRD2.MQSERIES library as part of the application phase step.

Developing applications in the C and PL/I programming languages

For CICS, COBOL is the language in which the MQSeries interface is written. Applications written in COBOL for VSE have been thoroughly tested with MQSeries. Sample programs and copybooks are provided in COBOL for VSE.

However, for a variety of reasons, you may need to write in another programming language. In these cases, you must meet the requirements of the COBOL language interface.

There are no sample programs provided in any other language, however, there are equivalents to the COBOL copybooks to enable applications to be built in other languages.

For the PL/I programming language, there are two include files:

CMQEPP.P Declares the MQI calls and structures CMQP.P Declares the MQI constants

For the C programming language, there is the one include file CMQC.H, which declares everything required.

Application design guidelines

One of the key benefits provided by MQSeries is the ability for a distributed application to be developed that is totally independent of the underlying network. This network independence means that there is no need for an application to be aware of:

- The lower levels of the communication protocols, or
- The physical location of other applications on the network.

In order to take full advantage of this network independence, you must choose the queue names used by the application with care.

In particular, you are recommended to use a single logical name only, in your application programs, to refer to each MQSeries queue. For the MQSeries calls, this means only the Queue_Name field is used to identify queues. The use of the queue's fully qualified name (which includes both the Queue_Name field and the Queue_Manager_Name field) is not recommended.

The same is true when addressing MQSeries queues. As the Queue_Manager_Name is typically associated with a particular system, its use implies knowledge of the physical network.

Note: You are strongly recommended to use the Queue_Name field as the only logical queue name. This usage maximizes application flexibility and network independence. The mapping of the queue name in this form to the proper network destination then becomes a configuration issue to be handled by the MQSeries system administrator.

Syncpoints and triggers

This section describes syncpoints and triggers.

- Syncpoints allow an application to perform a series of changes, where the changes are treated as though they were a single change. They are described in "Syncpoint considerations."
- Triggers allow applications to be started automatically when messages arrive. They are described in "Triggers" on page 169.

Syncpoint considerations

Most applications need to access resources of one form or another, and a common requirement is to be able to make a coordinated set of changes to two or more resources.

"Coordinated" means that either all of the changes made to the resources take effect, or none of the changes takes effect. For some applications, queues need to be coordinated. Applications need to be able to get and put messages (and possibly update other resources, for example, databases), and know that either all of the operations take effect, or that none of the operations takes effect.

This set of coordinated operations is called a unit of work. An example of a unit of work is a debit and credit for a funds transfer in a financial application. Both operations must complete, or neither operation must complete, for a valid financial transaction to be completed.

Units of work: A unit of work starts when the first recoverable resource is affected. For message queuing, a unit of works starts when a message get or put occurs under syncpoint control.

The unit of work ends when either the application ends, or when the application declares a syncpoint.

If the unit of work is ended by an application ending, another unit of work can start. One instance of an application can be involved with several sequential units of work.

Design guidelines

When a syncpoint is declared, any party (applications and the queue manager) that has interest in the unit of work can vote "yes" to commit the work, or "no", to back out of the unit of work.

Applications declare syncpoints, and register their votes, by issuing an environment-dependent call. It is advisable that an application should process CICS SYNCPOINT prior to invoking an MQCLOSE call.

Participation of the MQGET, MQPUT, and MQPUT1 calls in the current unit of work is determined by the environment.

Distributed units of work (involving more than one queue manager) are not supported. A unit of work can contain queuing operations at only one instance of the queue manager.

If a message is put to a remote queue (that is, one on another queuing system), the action of the put request can be within the unit of work on the the system that puts the message but the arrival of the message on the target (remote) queue is outside its scope.

The get request for the message on the remote gueue can be within the scope of work on that system, but the two units of work are not related by the queue manager.

Putting messages within a unit of work: If an MQPUT or MQPUT1 call participates in the current unit of work, the message is not available for retrieval from the target queue, between the completion of the MQPUT call and the successful completion of the unit of work. The only exception to this rule is if the target queue is within the same unit of work as the one within which it was put.

Only when, and if, the unit of work is committed successfully does the message become generally available.

Any errors detected by the queue manager when the message is put are returned to the application immediately, by means of the completion code and reason code parameters. Errors that can be detected in this way include:

- Message too large for queue
- Queue full
- · Put requests inhibited for queue

Failure to put the message does not affect the status of the unit of work, because that message is not part of the unit of work. The application can still commit or backout of the unit of work as required.

However, should an application fail after a message was put successfully within a unit of work, the transaction is backed out.

Getting messages within a unit of work: If an MQGET call participates in the current unit of work, between the completion of the MQGET call and the successful completion of the unit of work, the message remains on the queue but becomes invisible.

Neither the application that retrieved the message, nor any other application serving the queue, can see or obtain the message again. If the unit of work is committed

successfully, the message is deleted from the queue. However, if the unit of work is backed out, the message is reinstated in the queue in its original position, and becomes available to the same or another application to retrieve.

Syncpoint and persistence: Only persistent messaging is supported. Persistent messages do not get deleted if the queue manager is restarted. Therefore, they are fully recovered when the queue manager is restarted. Syncpointing by the application causes these records to be in a logical unit of work. Any records that were syncpointed are still recovered if the queue manager is shutdown and restarted.

Syncpoint Rollback

If your application wants to undo what has been done since the beginning of the current logical unit of work, it has to issue the following command:

```
EXEC CICS SYNCPOINT ROLLBACK
```

This can have the following, non-desired, results:

- Monitoring shows incorrect queue depth values, because the queue manager is not aware of rollbacks. This value is correctly reset when stopping and restarting the queue manager.
- The queue depth and the last sequence number are not the same anymore.
 Even if a message has been rolled back, its message sequence number (MSN) is never used again. This is because other applications may have also put messages into the same queue. For example:

Transaction A writes Message number	5
Transaction B	6
Transaction A	7
Transaction C	8

At this point the queue depth is 8. Assume Transaction A rolls back, in which case messages 5 and 7 will be never retrieved. Note that this is not an error. The queue depth is now 6, and the next MSN will be 9.

From an application point of view this has no impact at all, but can be surprising when using the MQMT dialogs.

Note: To be able to use SYNCPOINT ROLLBACK, you MUST use a CICS System LOG file, that is, define a CICS JCT.

Triggers

Some applications run continuously, and are always available to read a message when it arrives on the application's input queue. However, keeping the application active consumes system resources, even when the application is waiting for a message to arrive. This additional load on the system is not desirable. Instead of the application running continuously, the application is designed to run only when there are messages to be processed. The queue manager's triggering facility is used to help make this happen.

Overview of triggering

A local queue definition can have a trigger event associated with it when it is defined. This event is defined to activate the MQ trigger API Handler, that is, the MQ02 CICS Transaction.

The trigger API handler does either a CICS LINK to the application program or a CICS START to the application transaction. This is based on whether you defined a program name or a transaction name in the gueue definition.

When an application program is entered, an information area is available. This area can be mapped by using the structure defined in the member CMQTMV.C:

1. If the trigger facility specified a program name, this area is passed using the COMMAREA.

To return to the API handler, you should issue an EXEC CICS RETURN.

2. If the trigger facility specified a transaction name, this information area can be accessed by issuing an EXEC CICS RETRIEVE command.

Before exiting from the program, you must issue an MQCLOSE command.

Note: In order to perform this function, this transaction ID must be unique in respect to any MQSeries system local queue. Essentially, the MQSeries system queue manager recognizes this transaction ID as a local queue being opened. When this queue is closed fully, this trigger event will be closed, allowing another trigger for this queue to be activated.

Trigger conditions

The queue manager activates a trigger event based on the event type defined for the current queue, against which the MQPUT operation has been requested.

Note: If a non-empty queue is stopped and restarted, the trigger condition suffices, regardless of the trigger event type.

The trigger API handler waits until this MQPUT request has been completed. This implies that the MQPUT request can be successful or unsuccessful, that is, rolled back. The activated trigger application program should perform an MQGET call.

If the result of this MQGET call is an empty condition, that is, MQRC_NO_MSG_AVAILABLE, the original application current logical unit-of-work has been rolled back. It is up to the application trigger program to determine whether to continue to wait or just end.

A trigger event type of "FIRST" generates a trigger event after the queue goes from an empty status to a non-empty one. Therefore, any application triggered in this manner must process the queue until the queue is empty.

A trigger event type of "EVERY" generates a trigger event after every MQPUT call has been completed, up to the maximum number of trigger events specified on the Extended Local Queue Configuration screen. See "Local queue extended definition screen" on page 55 for further information.

Defining a sender channel component

A sender channel component causes the channel to start if there are messages on the transmission queue to be sent to the remote node.

In contrast, a server channel component will not start unless started by a remote requester component, or by manual intervention, even when there are messages to be sent.

On the transmission queue for the sender channel, code the fields as follows:

- Usage Mode T
- Trigger Enable Y
- Trigger Type E
- Max Trigger Starts 1
- Transaction ID <blanks>
- Program ID MQPSEND
- Remote CID <the name of the channel>

Note: MQSeries for VSE/ESA does not support requester channels.

Defining a program to be triggered

This technique is used when an application program is to receive messages from the MQSeries system queue manager in the manner described in "Overview of triggering" on page 170 for a CICS LINK.

- Usage Mode N
- Trigger Enable Y
- Trigger Type E or F
- Max Trigger Starts 1
- Transaction ID <blanks>
- Program ID <application program name>
- Remote CID <blanks>

Defining a transaction to be triggered

"Overview of triggering" on page 170, for CICS START, provides details of how to trigger a program based on its transaction ID. Note, that the transaction should not be invoked outside the trigger mechanism. However, by defining a different transaction name with the same program name, the program can be invoked outside the trigger environment.

Code as follows in the queue definition:

- Usage Mode N
- Trigger Enable Y
- Trigger Type E or F
- Max Trigger Starts 1
- Transaction ID <user Transaction>
- Program ID <blanks>
- Remote CID <blanks>

Design guidelines

Appendix E. Sample programs

This appendix lists the COBOL-language sample programs that are supplied with MQSeries for VSE/ESA V2.1.1.

This program is a test facility for sending and receiving messages. It must be invoked by terminal input format as:

TST2 func nn queue-name

where:

TST1

Is the transaction ID.

func

Is any of the following functions:

BOTH Put and get messages.

GET Get messages.

GETD Get and delete messages.

INQ Invoke MQINQ to inquire about the attributes of queues.

PUT Put messages.

PUTR Put messages and send reply.

PUT1 Put and delete messages.

nn

Is the number of messages to be processed, from 01 through 99.

queue name

Is the name of the local or transmission queue to be processed.

For example, TST2 PUT 99 QUE1 puts 99 messages into a local queue named QUE1. All the messages read THIS IS A MESSAGE TEXT. Typing TST2 without parameters causes help instructions to be displayed.

```
IDENTIFICATION DIVISION.
PROGRAM-ID.
             TTPTST2.
AUTHOR.
             IBM.
DATE-COMPILED.
               TTPTST2
   Program:
   Description: Sample program to illustrate the use of the
               MQ Message Queue Interface (MQI).
ENVIRONMENT DIVISION.
CONFIGURATION SECTION.
DATA DIVISION.
WORKING-STORAGE SECTION.
*-----*
01 WS-WORK-FIELDS.
                             PIC S9(4) COMP VALUE ZERO.
    05 WS-IDX
    05 WS-COUNT
                              PIC S9(4) COMP VALUE ZERO.
    05 WS-PROCESS-TIMES
                             PIC 9(4)
                                        VALUE ZERO.
       WS-DURATION-SECS
                              PIC X(8)
                                            VALUE SPACES.
```

```
05 WS-PASS-MSG-LENGTH
                             PIC S9(4) COMP
                                              VALUE ZERO.
   WS-APPL-MSG-LENGTH
                             PIC S9(8) COMP
                                              VALUE ZERO.
05 WS-ABSTIME
                             PIC S9(15) COMP-3 VALUE ZERO.
   WS-ABSTIME2
                             PIC S9(15) COMP-3 VALUE ZERO.
05 WS-DATE.
   10 WS-DATE-CC
                             PIC 99 VALUE ZERO.
  10 WS-DATE-YYMMDD.
                             PIC 99 VALUE 7FRO.
    12 WS-DATE-YY
    12 WS-DATE-MM
                             PIC 99 VALUE 7FRO.
    12 WS-DATE-DD
                             PIC 99 VALUE ZERO.
05 WS-TIME-9
                             PIC 9(7) VALUE ZERO.
05 WS-TIME REDEFINES WS-TIME-9.
   10 FILLER
                             PIC 9.
   10 WS-TIME-HHMMSS.
    12 WS-TIME-HH
                             PIC 99.
    12 WS-TIME-MM
                             PIC 99.
    12 WS-TIME-SS
                             PIC 99.
05 WS-FORMATTED-TIME.
   10 WS-FORMAT-TIME-HH
                            PIC X(02) VALUE SPACES.
   10 FILLER
                            PIC X(01) VALUE ':'.
   10 WS-FORMAT-TIME-MM
                            PIC X(02) VALUE SPACES.
   10 FILLER
                            PIC
                                X(01) VALUE ':'
   10 WS-FORMAT-TIME-SS
                            PIC X(02) VALUE SPACES.
05 WS-FORMATTED-DATE.
   10 WS-FORMAT-DATE-MM
                            PIC X(02) VALUE SPACES.
                            PIC X(01) VALUE '/'.
   10 FILLER
```

173

```
10 WS-FORMAT-DATE-DD
                                 PIC X(02) VALUE SPACES.
       10 FILLER
                                 PIC X(01) VALUE '/'.
                                                                          COPY TTITST2.
       10 WS-FORMAT-DATE-YY
                                 PIC X(02) VALUE SPACES.
                                                                       EJECT
   05 WS-QM-Q-NAME.
                                  PIC X(48) VALUE 'QM1 '.
     10 WS-QM-NAME
                                                                      01 WS-NEED-REPLY.
     10 WS-Q-NAME
                                  PIC X(48) VALUE 'QUEUE'.
                                                                          05 FILLER
                                                                                                     PIC X(80) VALUE
                                                                           'Please enter REPLY QUEUE name with trailing blanks or ErsEOF
                                                                           ' (eg. Ctrl - Del)'.
   05 WS-RFPLY-0
                                  PIC X(48) VALUE 'OUF1'.
                                                                       EJECT
   05 WS-ERR-MSG-FLAG
                                  PIC X
                                             VALUE SPACES.
                                                                     *-----*
    88 WS-ERR-MSG
                                             VALUE 'Y'.
                                                                      01 WS-HELP.
                                                                          05 FILLER
                                                                                                      PIC X(80) VALUE
                                                                          ^{\prime} TST2 is a test facility for SENDING ^{\prime} RECEIVING messages ^{\prime} .
   05 WS-STARTED-FLAG
                                  PIC X
                                             VALUE SPACES.
    88 WS-STARTED
                                             VALUE 'Y'.
                                                                                                     PIC X(80) VALUE
                                                                          05 FILLER
                                                                          \mbox{\footnotemat} The format of command is as follows: \mbox{\footnotemat} .
   05 WS-TIMESTAMP
                                  PIC X
                                             VALUE SPACES.
                                                                          05 FILLER
                                                                                                      PIC X(80) VALUE
    88 WS-PUT-TIMESTAMP
                                             VALUE 'Y'.
                                                                           '00'.
   05 WS-TIMESTAMP-VALUE.
                                                                          05 FILLER
                                                                                                      PIC X(80) VALUE SPACES.
      10 WS-TIMESTAMP-DATE
                                  PIC X(6) VALUE SPACES.
                                                                          05 FILLER
                                                                                                      PIC X(80) VALUE
       10 WS-TIMESTAMP-TIME
                                  PIC X(6) VALUE SPACES.
                                                                          '(NOTE a single space or comma separates the params)'.
      10 WS-TIMESTAMP-COUNT
                                  PIC 999 VALUE ZERO.
                                                                          05 FILLER
                                                                                                      PIC X(80) VALUE
                                                                          ' XXXX 4-character function code, pad with trailing blank'.
   05 WS-STARTCODE
                                   PIC XX VALUE SPACE.
                                                                                                     PIC X(80) VALUE
                                                                          05 FILLER
     88 START-WITH-DATA
                                  VALUE 'SD'.
                                                                                                 HELP - DISPLAY THIS HELP TEXT'.
                                  VALUE 'S '.
                                                                                                 PIC X(80) VALUE
PUT - MQPUT MESSAGES'.
      88 START-WITH-NO-DATA
                                                                          05 FILLER
                                                                                                      PIC X(80) VALUE
   05 WS-END-OF-MESSAGES-FLAG
                                  PIC X VALUE SPACES.
                                                                          05 FILLER
     88 WS-END-OF-MESSAGES
                                          VALUE 'Y'.
                                                                                                 PUT1 - MQPUT1 MESSAGES'.
                                                                                                 PIC X(80) VALUE
PUTR - MQPUT W/ REPLY MESSAGE'.
                                                                          05 FILLER
   05 WS-TRUNCATED-MESSAGES-E
                                  PIC X VALUE SPACES.
                                          VALUE 'Y'.
     88 WS-TRUNCATED-MESSAGES
                                                                          05 FILLER
                                                                                                      PIC X(80) VALUE
                                                                                                    - MQGET MESSAGES'.
                                                                                                      PIC X(80) VALUE
                                                                          05 FILLER
                                                                                                 GETD - MQGET W/ BROWSE & DELETE'.
                                  PIC S9(8) COMP VALUE ZERO.
                                                                                                      PIC X(80) VALUE
77 WS-DATA-FLENGTH
                                                                          05 FILLER
                                  PIC S9(4) COMP VALUE ZERO.
                                                                                                 BOTH - MQPUT FOLLOWED BY MQGET'.
   WS-DATA-LENGTH
                                                                                                 PIC X(80) VALUE
INQ - INQ ABOUT QUEUE (no count NN)'.
   WS-DATA-ALL.
                                                                          05 FILLER
   05 WS-DATA-WITH-QUEUE.
     10 WS-DATA-WITH-TIMES.
                                                                          05 FILLER
                                                                                                      PIC X(80) VALUE
        12 WS-DATA-WITH-FUNCTION.
                                                                          ^{\prime} NN 2-digit number with leading zero (01 TO 99) ^{\prime}.
          15 WS-TRANSID PIC X(5) VALUE 'TST2 '.
15 WS-DATA-FUNCTION PIC XXXX.
                                                                          05 FILLER
                                                                                                      PIC X(80) VALUE
                                                                          ^{\prime} QQQQ A 48-character field giving the name of a queue.'.
                                            VALUE 'PUT'
          88 VALID-DATA-FUNCTION
                                                                          05 FILLER
                                                                                                      PIC X(80) VALUE
                                                  'GET'
                                                                          ' An additional prompt will ask for the name of the reply qu
                                                  'BOTH'
                                                                          'eue for PUTR option.'.
                                                  'PUT1'
                                                                      01 WS-HELP-RED REDEFINES WS-HELP.
                                                                          05 WS-HELP-LINE OCCURS 17 TIMES
                                                  'INO'
                                                  'PUTR'
                                                                                                     PIC X(80).
                                                  'GETD'
                                                                     *-----
                                                  'HELP'
                                                                      EJECT
                                                  '?'.
                                            VALUE 'HELP' '?'.
VALUE 'PUT'.
          88 WS-HELP-FUN
                                                                      01 WS-ALL-MSG.
          88 WS-PUT
                                                                          05 WS-OK-MSG.
                                            VALUE 'GET'.
          88 WS-GET
                                                                              10 FILLER
                                                                                                          PIC X(80) VALUE
                                            VALUE 'BOTH'.
          88 WS-BOTH
                                                                               ' FULL CYCLE HAS BEEN PERFORMED SUCCESSFULLY'
          88 WS-PUT1
                                            VALUE 'PUT1'.
                                                                              10 WS-OK-MSG-1
                                                                                                          PIC X(80) VALUE SPACES.
          88 WS-PUT-WITH-REPLY
                                            VALUE 'PUTR'.
                                                                              10 WS-OK-MSG-2
                                                                                                          PIC X(80) VALUE SPACES.
                                            VALUE 'GETD'.
          88 WS-GET-WITH-DELETE
                                                                              10 WS-OK-MSG-3
                                                                                                          PIC X(80) VALUE SPACES.
          88 WS-INQ
                                            VALUE 'INQ'.
                                                                                                          PIC X(80) VALUE SPACES.
                                                                              10 WS-0K-MSG-4
                                                                              10 WS-0K-MSG-5
                                                                                                          PIC X(80) VALUE SPACES.
                                 PIC X
                                            VALUE ' '.
       12 FILLER
                                                                              10 WS-0K-MSG-6
                                                                                                          PIC X(80) VALUE SPACES.
       12 WS-DATA-TIMES
                                 PIC 99
                                           VALUE 01.
VALUE ''.
                                                                              10 WS-0K-MSG-7
                                                                                                          PIC
                                                                                                              X(80) VALUE SPACES.
     10 WS-DATA-SYNC-FLAG
                                 PTC X
                                                                              10 WS-OK-MSG-8
                                                                                                          PIC X(80) VALUE SPACES.
                                 PIC X(48) VALUE SPACES.
     10 WS-DATA-OUEUE
                                                                              10 WS-OK-MSG-9
                                                                                                          PIC
                                                                                                              X(80) VALUE SPACES.
                                                                              10 WS-OK-MSG-10
                                                                                                          PIC X(80) VALUE SPACES.
01 MQI-SELECTOR-COUNT.
                                                                              10 WS-OK-MSG-11
                                                                                                          PIC
                                                                                                               X(80) VALUE SPACES.
   05 WS-SELECTOR-COUNT
                                 PIC S9(8) COMP VALUE ZERO.
                                                                              10 WS-OK-MSG-12
                                                                                                          PIC
                                                                                                              X(80) VALUE SPACES.
                                                                          05 WS-ERR-LINES.
01 MOI-SELECTOR.
                                                                              10 FILLER
                                                                                                          PIC X(400) VALUE SPACES.
  05 MQI-SELECTOR-ENTRY OCCURS 40 TIMES
                              PIC S9(8) COMP.
                                                                      01 WS-OK-STATS-LINE-1.
                                                                                                      PIC X(20) VALUE
                                                                          05 FILLER
01 MOI-IN-ATTR-COUNT.
                                                                                  QUEUE USED -'.
                              PIC S9(8) COMP VALUE +40.
   05 WS-IN-ATTR-COUNT
                                                                          05 WS-OK-QUEUE
                                                                                                      PIC X(48).
01 MQI-IN-ATTR.
                                                                      01 WS-OK-STATS-LINE-2.
                                                                          05 FILLER
' REPLY Q-'.
   05 MQI-IN-ATTR-ENTRY
                         OCCURS 40 TIMES
                                                                                                      PIC X(20) VALUE
                              PIC S9(8) COMP.
                                                                          05 WS-OK-QUEUE-REPLY
                                                                                                      PIC X(48).
```

01 WS-PASSED-INFO.

```
01 WS-OK-STATS-LINE-3.
    05 FILLER PIC X(40) '
' NUMBER OF MESSAGES PROCESSED -'.
                               PIC X(40) VALUE
                                                                   ** Structure Identifier
                                                                    10 MQGMO-STRUC-ID PIC X(4) VALUE 'GMO '.
    05 WS-OK-MESSAGES
                               PIC Z99.
                                                                   ** Structure Version Number
 01 WS-OK-STATS-LINE-4.
                                                                    10 MQGMO-VERSION-1 PIC S9(9) BINARY VALUE 1.
    05 FILLER
                               PIC X(40) VALUE
           ** Get-Message Options
    05 WS-OK-TIME
                                                                    10 MQGMO-WAIT
                                                                                                    PIC S9(9) BINARY VALUE 1.
 01 WS-INQ-DETS.
                                                                     10 MQGMO-NO-WAIT
                                                                                                    PIC S9(9) BINARY VALUE 0.
    05 FILLER
                               PIC X(6)
                                                                     10 MQGMO-BROWSE-FIRST
                                                                                                    PIC S9(9) BINARY VALUE 16.
       VALUE 'TYPE: '.
                                                                     10 MQGMO-BROWSE-NEXT
                                                                                                    PIC S9(9) BINARY VALUE 32.
    05 WS-I-TYPE
                               PIC 99.
                                                                     10 MQGMO-ACCEPT-TRUNCATED-MSG
                                                                                                    PIC S9(9) BINARY
                                                                                                                     VALUE 64.
    05 FILLER VALUE ' INHIBIT: '.
                                                                     10 MQGMO-SET-SIGNAL
                               PIC X(10)
                                                                                                    PIC S9(9) BINARY VALUE 8.
                                                                     10 MQGMO-SYNCPOINT
                                                                                                    PIC S9(9) BINARY VALUE 2.
    05 WS-I-INHIBIT
                               PIC 99.
                                                                     10 MQGMO-NO-SYNCPOINT
                                                                                                    PIC S9(9) BINARY VALUE 4.
    05 FILLER
                               PIC X(7)
                                                                     10 MQGMO-MSG-UNDER-CURSOR
                                                                                                    PIC S9(9) BINARY VALUE 256.
      VALUE ' MAXL: '.
                                                                     10 MOGMO-LOCK
                                                                                                    PIC S9(9) BINARY VALUE 512.
    05 WS-I-MAXL
                               PIC 999999.
                                                                     10 MOGMO-UNLOCK
                                                                                                    PIC S9(9) BINARY VALUE 1024.
                                                                     10 MQGMO-CONVERT
                                                                                                    PIC S9(9) BINARY VALUE 16384.
                                                                   ** Wait Interval
                                                                    10 MQWI-UNLIMITED PIC S9(9) BINARY VALUE -1.
 01 WS-ERROR-MESSAGES.
    05 WS-ERR-DATA.
                                 PIC X(13) VALUE
      10 FILLER
      ' DATA ERROR:'.
                                                                   ** Values Related to MQMD Structure
      10 FILLER
                                 PIC X(9) VALUE
      ' LENGTH='.
                                 PIC 9(8) VALUE ZERO.
PIC X(9) VALUE
      10 WS-ERR-DATA-LENGTH
                                                                   ** Structure Identifier
      10 FILLER
                                                                    10 MQMD-STRUC-ID PIC X(4) VALUE 'MD '.
       '. DATA ='.
      10 WS-ERR-DATA-AREA
                                 PIC X(200) VALUE SPACES.
                                                                   ** Structure Version Number
      10 FILLER
                                 PIC X(4) VALUE
                                                                   10 MQMD-VERSION-1 PIC S9(9) BINARY VALUE 1.
      '****<sup>'</sup>.
                                                                   ** Report Options
    05 WS-ERR-DISPLAY.
                                                                    10 MQRO-NONE PIC S9(9) BINARY VALUE 0.
      10 FILLER
                                 PIC X(13) VALUE
      ' MO ERROR:'.
                                                                       Message Types
                                                                    10 MQMT-REQUEST PIC S9(9) BINARY VALUE 1.
10 MQMT-REPLY PIC S9(9) BINARY VALUE 2.
      10 FILLER
                                 PIC X(9) VALUE
      ' LEVEL ='.
                                 PIC X(8) VALUE SPACES.
      10 WS-LEVEL
                                                                    10 MQMT-DATAGRAM PIC S9(9) BINARY VALUE 8.
      10 FILLER
                                 PIC X(9) VALUE
                                                                     10 MQMT-REPORT PIC S9(9) BINARY VALUE 4.
       '. FUNC ='
      10 WS-FUNCTION
                                 PIC X(8) VALUE SPACES.
                                                                  ** Expiry Value
      10 FILLER
                                 PIC X(9) VALUE
                                                                    10 MQEI-UNLIMITED PIC S9(9) BINARY VALUE -1.
      10 WS-ERR-DISPLAY-CCODE
                                 PIC 9(4) VALUE ZERO.
                                                                   ** Feedback Values
                                 PIC X(9) VALUE
                                                                    10 MQFB-NONE
                                                                                        PIC S9(9) BINARY VALUE 0.
      '. RC
                                                                                        PIC S9(9) BINARY VALUE 256.
                                                                     10 MOFB-OUIT
      10 WS-ERR-DISPLAY-RCODE
                                 PIC 9(4) VALUE ZERO.
                                                                     10 MQFB-SYSTEM-FIRST PIC S9(9) BINARY VALUE 1.
                                 PIC X(4) VALUE
                                                                     10 MQFB-SYSTEM-LAST PIC S9(9) BINARY
      10 FILLER
                                                                                                         VALUE 65535.
                                                                     10 MQFB-APPL-FIRST PIC S9(9) BINARY VALUE 65536.
 EJECT
                                                                     10 MQFB-APPL-LAST PIC S9(9) BINARY VALUE 999999999.
01 FILLER.
                                                                   * format
**********************
                                                                     10 MQFMT-NONE
                                                                                                 PIC X(8) VALUE SPACES.
                                                                     10 MQFMT-DEAD-LETTER-Q-HEADER PIC X(8) VALUE 'MQDLQH'.
** FILE NAME:
                                                                     10 MQFMT-TRIGGER
                                                                                                 PIC X(8) VALUE 'MQTRIG'.
                                                                                                 PIC X(8) VALUE 'MOXMIT'.
                                                                     10 MQFMT-XMIT-Q-HEADER
** DESCRIPTIVE NAME: COBOL copy file for MQI constants
                                                                     10 MQFMT-STRING
                                                                                                 PIC X(8) VALUE 'MQSTR'.
                                                                     10 MQFMT-ADMIN
                                                                                                 PIC X(8) VALUE 'MQADMIN
** VERSION 2.1.0
                                                                     10 MQFMT-CICS
                                                                                                 PIC X(8) VALUE 'MQCICS
                                                                     10 MQFMT-COMMAND-1
                                                                    10 MQFMT-COMMAND-2
10 MQFMT-DIST-HEADER
10 MQFMT-DFAD 1777
                                                                                                 PIC X(8) VALUE 'MQCMD1
** FUNCTION:
                    This file declares the constants
                                                                                                 PIC X(8) VALUE 'MQCMD2
                    which form part of the IBM Message
                                                                                                 PIC X(8) VALUE 'MQHDIST
                                                                     10 MQFMT-DEAD-LETTER-HEADER
**
                    Queue Interface (MQI).
                                                                                                 PIC X(8) VALUE 'MQDEAD '
                                                                     10 MQFMT-EVENT
                                                                                                 PIC X(8) VALUE 'MQEVENT
******************
                                                                     10 MQFMT-IMS
                                                                                                 PIC X(8) VALUE 'MQIMS
                                                                     10 MQFMT-IMS-VAR-STRING
                                                                                                 PIC X(8) VALUE 'MQIMSVS
**********************
                                                                     10 MQFMT-PCF
                                                                                                 PIC X(8) VALUE 'MQPCF
** Values Related to MQDLH Structure
                                                                     10 MQFMT-REF-MSG-HEADER
                                                                                                 PIC X(8) VALUE 'MQHREF
                                                                     10 MQFMT-RF-HEADER
*****************
                                                                                                 PIC X(8) VALUE 'MQHRF
** Structure Identifier
                                                                                                 PIC X(8) VALUE 'MQHSAP
                                                                     10 MOFMT-SAP
 10 MQDLH-STRUC-ID PIC X(4) VALUE 'DLH '.
                                                                     10 MQFMT-WORK-INFO-HEADER
                                                                                                 PIC X(8) VALUE 'MQHWIH
** Structure Version Number
                                                                   ** Encoding Value
 10 MQDLH-VERSION-1 PIC S9(9) BINARY VALUE 1.
                                                                     10 MQENC-NATIVE PIC S9(9) BINARY VALUE 785.
                                                                    10 MQENC-INTEGER-MASK PIC S9(9) BINARY VALUE 15.
** Values Related to MOGMO Structure
                                                                     10 MQENC-DECIMAL-MASK PIC S9(9) BINARY VALUE 240.
```

```
10 MQENC-FLOAT-MASK PIC S9(9) BINARY VALUE 3840.
   10 MQENC-RESERVED-MASK PIC S9(9) BINARY VALUE -4096.
                                                                                                                   ** Character-Attribute Selectors
                                                                                                                     10 MQCA-BASE-Q-NAME PIC S9(9) BINARY VALUE 2002.
** Encodings for Binary Integers
                                                                                                                      10 MQCA-CREATION-DATE
                                                                                                                                                              PIC S9(9) BINARY VALUE 2004.
                                                                                                                     10 MQCA-CREATION-DATE PIC S9(9) BINARY VALUE 2004.
10 MQCA-CREATION-TIME PIC S9(9) BINARY VALUE 2005.
10 MQCA-FIRST PIC S9(9) BINARY VALUE 2001.
10 MQCA-INITIATION-Q-NAME PIC S9(9) BINARY VALUE 2008.
   10 MQENC-INTEGER-UNDEFINED PIC S9(9) BINARY VALUE 0.
10 MQENC-INTEGER-NORMAL PIC S9(9) BINARY VALUE 1.
   10 MQENC-INTEGER-REVERSED PIC S9(9) BINARY VALUE 2.
                                                                                                                     10 MQCA-LAST PIC S9(9) BINARY VALUE 4000.
10 MQCA-PROCESS-NAME PIC S9(9) BINARY VALUE 2012.
** Encodings for Packed-Decimal Integers
   10 MQENC-DECIMAL-UNDEFINED PIC S9(9) BINARY VALUE 0.
10 MQENC-DECIMAL-NORMAL PIC S9(9) BINARY VALUE 16.
                                                                                                                     10 MQCA-Q-DESC PIC S9(9) BINARY VALUE 2013.
10 MQCA-Q-NAME PIC S9(9) BINARY VALUE 2016.
   10 MQENC-DECIMAL-REVERSED PIC S9(9) BINARY VALUE 32.
                                                                                                                     10 MQCA-REMOTE-Q-MGR-NAME PIC S9(9) BINARY VALUE 2017.
                                                                                                                      10 MQCA-REMOTE-Q-NAME
                                                                                                                                                             PIC S9(9) BINARY VALUE 2018.
** Encodings for Floating-Point Numbers
   10 MQENC-FLOAT-UNDEFINED PIC S9(9) BINARY VALUE 0.
10 MQENC-FLOAT-IEEE-NORMAL PIC S9(9) BINARY VALUE 256.
                                                                                                                   ** Integer-Attribute Selectors
                                                                                                                  10 MQIA-CURRENT-Q-DEPTH PIC S9(9) BINARY VALUE 3.
                                                                                                                     10 MQIA-CURRENI-Q-DEPIH PIC $9(9) BINARY VALUE 3.
10 MQIA-DEFINITION-TYPE PIC $9(9) BINARY VALUE 5.
10 MQIA-FIRST PIC $9(9) BINARY VALUE 7.
10 MQIA-INHIBIT-GET PIC $9(9) BINARY VALUE 1.
10 MQIA-LAST PIC $9(9) BINARY VALUE 10.
10 MQIA-LAST PIC $9(9) BINARY VALUE 2000.
   10 MQENC-FLOAT-IEEE-REVERSED PIC S9(9) BINARY VALUE 512.
10 MQENC-FLOAT-S390 PIC S9(9) BINARY VALUE 768.
** Coded Character-Set Identifier
  10 MQCCSI-Q-MGR PIC S9(9) BINARY VALUE 0.
                                                                                                                     10 MQIA-LAST PIC S9(9) BINARY VALUE 2006
10 MQIA-MAX-MSG-LENGTH PIC S9(9) BINARY VALUE 13.
10 MQIA-MAX-Q-DEPTH PIC S9(9) BINARY VALUE 15.
10 MQIA-OPEN-INPUT-COUNT PIC S9(9) BINARY VALUE 17.
** Persistence Values
  10 MQPER-PERSISTENT PIC S9(9) BINARY VALUE 1.
   10 MQPER-PERSISTENCE-AS-Q-DEF PIC S9(9) BINARY VALUE 2.
                                                                                                                      10 MQIA-OPEN-OUTPUT-COUNT PIC S9(9) BINARY VALUE 18.
                                                                                                                      TO MQIA-GARREBILITY

10 MQIA-SHAREABILITY

10 MQIA-STARREBILITY

10 MQIA-STARREBILITY

11 MQIA-TRACE

12 MQIA-TRACE

13 MQIA-TRACE

14 MQIA-TRACE

15 MQIA-TRACE

16 MQIA-TRACE

17 MQIA-TRACE

18 MQIA-TRACE

19 MQIA-TRACE

10 MQIA-TRACE

10 MQIA-TRACE

10 MQIA-TRACE

11 MQIA-TRACE

11 MQIA-TRACE

12 MQIA-TRACE

13 MQIA-TRACE

14 MQIA-TRACE

15 MQIA-TRACE

16 MQIA-TRACE

17 MQIA-TRACE

18 MQIA-TRACE

19 MQIA-TRACE

19 MQIA-TRACE

10 MQIA-T
** Message Id Value
  10 MQMI-NONE PIC X(24) VALUE LOW-VALUES.
                                                                                                                      10 MQIA-TRIGGER-CONTROL PIC S9(9) BINARY VALUE 24.
                                                                                                                      10 MQIA-TRIGGER-TYPE PIC S9(9) BINARY VALUE 28.
10 MQIA-USAGE PIC S9(9) BINARY VALUE 12.
** Correllation Id Value
  10 MQCI-NONE PIC X(24) VALUE LOW-VALUES.
                                                                                                                      10 MQIA-USAGE
                                                                                                                   ** Integer Attribute Value Denoting 'Not Applicable'
                                                                                                                      10 MQIAV-NOT-APPLICABLE PIC S9(9) BINARY VALUE -1.
********************
** Values Related to MQOD Structure
** Structure Identifier
                                                                                                                   ** Values Related to MQOPEN Call
  10 MQOD-STRUC-ID PIC X(4) VALUE 'OD '.
                                                                                                                   *********************
** Structure Version Number
                                                                                                                   ** Open Options
  10 MQOD-VERSION-1 PIC S9(9) BINARY VALUE 1.
                                                                                                                      10 MQ00-INPUT-SHARED PIC S9(9) BINARY VALUE 2.
                                                                                                                      10 MQ00-INPUT-EXCLUSIVE PIC S9(9) BINARY VALUE 4.
** Object Types

      10 MQ00-BROWSE
      PIC S9(9) BINARY VALUE 8.

      10 MQ00-OUTPUT
      PIC S9(9) BINARY VALUE 16.

      10 MQ00-INQUIRE
      PIC S9(9) BINARY VALUE 32.

  10 MQOT-Q PIC S9(9) BINARY VALUE 1.
 ** Values Related to MQPMO Structure
                                                                                                                   ******************
                                                                                                                   ** Values Related to All Calls
                                                                                                                   ******************
** Structure Identifier
  10 MQPMO-STRUC-ID PIC X(4) VALUE 'PMO '.
                                                                                                                         String Lengths
                                                                                                                     10 MQ-CREATION-DATE-LENGTH PIC S9(9) BINARY VALUE 12.
10 MQ-CREATION-TIME-LENGTH PIC S9(9) BINARY VALUE 8.
10 MQ-PROCESS-APPL-ID-LENGTH PIC S9(9) BINARY VALUE 256.
10 MQ-PROCESS-DESC-LENGTH PIC S9(9) BINARY VALUE 64.
** Structure Version Number
  10 MQPMO-VERSION-1 PIC S9(9) BINARY VALUE 1.
                                                                                                                      10 MQ-PROCESS-ENV-DATA-LENGTH PIC S9(9) BINARY VALUE 128.
** Put-Message Options
   10 MQPMO-SYNCPOINT PIC S9(9) BINARY VALUE 2.
10 MQPMO-NO-SYNCPOINT PIC S9(9) BINARY VALUE 4.
                                                                                                                      10 MQ-PROCESS-NAME-LENGTH PIC S9(9) BINARY VALUE 48.
                                                                                                                      10 MQ-PROCESS-USER-DATA-LENGTH PIC S9(9) BINARY VALUE 128.
                                                                                                                     ***********************
** Values Related to MQTM Structure
*******************
                                                                                                                      10 MQ-TRIGGER-DATA-LENGTH PIC S9(9) BINARY VALUE 64.
** Structure Identifier
  10 MQTM-STRUC-ID PIC X(4) VALUE 'TM '.
                                                                                                                   ** Completion Codes
                                                                                                                      10 MQCC-OK PIC S9(9) BINARY VALUE 0.
** Structure Version Number
                                                                                                                      10 MQCC-WARNING PIC S9(9) BINARY VALUE 1.
  10 MQTM-VERSION-1 PIC S9(9) BINARY VALUE 1.
                                                                                                                      10 MQCC-FAILED PIC S9(9) BINARY VALUE 2.
                                                                                                                   ** Reason Codes
                                                                                                                     10 MORC-NONE
                                                                                                                                                                           PIC S9(9) BINARY VALUE 0.
                                                                                                                      10 MQRC-ACCESS-RESTRICTED PIC S9(9) BINARY VALUE 2000.
10 MQRC-ALIAS-BASE-Q-TYPE-ERROR PIC S9(9) BINARY VALUE 2001.
** Values Related to MQCLOSE Call
******************
                                                                                                                      10 MQRC-ALREADY-CONNECTED
                                                                                                                                                                           PIC S9(9) BINARY VALUE 2002.
** Close Options
                                                                                                                      10 MQRC-BUFFER-ERROR
                                                                                                                                                                            PIC S9(9) BINARY VALUE 2004.
  10 MQCO-NONE PIC S9(9) BINARY VALUE 0.
                                                                                                                      10 MQRC-BUFFER-LENGTH-ERROR
                                                                                                                                                                            PIC S9(9) BINARY VALUE 2005.
                                                                                                                      10 MQRC-CHAR-ATTR-LENGTH-ERROR
                                                                                                                                                                           PIC S9(9) BINARY VALUE 2006.
                                                                                                                      10 MQRC-CHAR-ATTRS-ERROR
10 MQRC-CHAR-ATTRS-T00-SHORT
                                                                                                                                                                           PIC S9(9) BINARY VALUE 2007.
                                                                                                                                                                            PIC S9(9) BINARY VALUE 2008.
 ** Values Related to MQINQ Call
                                                                                                                      10 MQRC-CONNECTION-BROKEN
                                                                                                                                                                            PIC S9(9) BINARY VALUE 2009.
```

```
10 MQRC-DATA-LENGTH-ERROR
                                PIC S9(9) BINARY VALUE 2010.
10 MQRC-EXPIRY-ERROR
                                PIC S9(9) BINARY VALUE 2013.
10 MQRC-FEEDBACK-ERROR
                                 PIC S9(9) BINARY VALUE 2014.
                                                                    ** Values Related to Oueue Attributes
10 MQRC-GET-INHIBITED
                                 PIC S9(9) BINARY
                                                 VALUE 2016.
10 MQRC-HANDLE-NOT-AVAILABLE
                                 PIC S9(9) BINARY VALUE 2017.
                                 PIC S9(9) BINARY VALUE 2018.
10 MORC-HCONN-ERROR
                                                                        Queue Types
10 MQRC-HOBJ-ERROR
                                 PIC S9(9) BINARY VALUE 2019.
                                                                     10 MQQT-LOCAL PIC S9(9) BINARY VALUE 1.
10 MQRC-INT-ATTR-COUNT-ERROR
                                 PIC S9(9) BINARY VALUE 2021.
                                                                      10 MQQT-ALIAS PIC S9(9) BINARY VALUE 3.
10 MORC-INT-ATTR-COUNT-TOO-SMALL PIC S9(9) BINARY VALUE 2022.
                                                                      10 MQQT-REMOTE PIC S9(9) BINARY VALUE 6.
10 MORC-INT-ATTRS-ARRAY-ERROR
                                PIC S9(9) BINARY
                                                  VALUE 2023.
10 MQRC-MAX-CONNS-LIMIT-REACHED
                                PIC S9(9) BINARY
                                                 VALUE 2025.
                                                                    ** Queue Definition Types
10 MQRC-MD-ERROR
                                 PIC S9(9) BINARY
                                                  VALUE 2026.
                                                                      10 MQQDT-PREDEFINED PIC S9(9) BINARY VALUE 1.
10 MQRC-MISSING-REPLY-TO-Q
                                 PIC S9(9) BINARY
                                                 VALUE 2027.
10 MQRC-MSG-TYPE-ERROR
                                 PIC S9(9) BINARY
                                                  VALUE 2029.
10 MQRC-MSG-T00-BIG-FOR-Q
                                PIC S9(9) BINARY
                                                  VALUE 2030.
                                                                     10 MQQA-GET-INHIBITED PIC S9(9) BINARY VALUE 1.
                                 PIC S9(9) BINARY
10 MQRC-NO-MSG-AVAILABLE
                                                  VALUE 2033.
                                                                      10 MQQA-GET-ALLOWED PIC S9(9) BINARY VALUE 0.
10 MQRC-NO-MSG-UNDER-CURSOR
                                 PIC S9(9) BINARY
                                                  VALUE 2034.
10 MQRC-NOT-AUTHORIZED
                                 PIC S9(9) BINARY VALUE 2035.
                                                                        Inhibit Put
10 MQRC-NOT-OPEN-FOR-BROWSE
                                 PIC S9(9) BINARY
                                                  VALUE 2036.
                                                                     10 MOOA-PUT-INHIBITED PIC S9(9) BINARY VALUE 1.
10 MQRC-NOT-OPEN-FOR-INPUT
                                 PIC S9(9) BINARY
                                                  VALUE 2037.
                                                                      10 MQQA-PUT-ALLOWED PIC S9(9) BINARY VALUE 0.
                                 PIC S9(9) BINARY
10 MORC-NOT-OPEN-FOR-INQUIRE
                                                  VALUE 2038.
                                                                     * Queue Shareability
10 MQQA-SHAREABLE PIC S9(9) BINARY VALUE 1.
10 MORC-NOT-OPEN-FOR-OUTPUT
                                 PIC S9(9) BINARY
                                                  VALUE 2039.
10 MQRC-OBJECT-CHANGED
                                 PIC S9(9) BINARY
                                                  VALUE 2041.
10 MORC-OBJECT-IN-USE
                                PIC S9(9) BINARY
                                                 VALUE 2042.
                                                                      10 MQQA-NOT-SHAREABLE PIC S9(9) BINARY VALUE 0.
10 MQRC-OBJECT-TYPE-ERROR
                                 PIC S9(9) BINARY
                                                  VALUE 2043.
                                PIC S9(9) BINARY
                                                  VALUE 2044.
10 MORC-OD-ERROR
                                                                        Message Delivery Sequence
10 MQRC-OPTION-NOT-VALID-FOR-TYPE PIC S9(9) BINARY
                                                  VALUE 2045.
                                                                     10 MOMDS-FIFO PIC S9(9) BINARY VALUE 1.
10 MQRC-OPTIONS-ERROR
                                PIC S9(9) BINARY
                                                  VALUE 2046.
10 MQRC-PERSISTENCE-ERROR
                                PIC S9(9) BINARY
                                                  VALUE 2047.
                                                                        Trigger Control
10 MQRC-PRIORITY-EXCEEDS-MAXIMUM PIC S9(9) BINARY
                                                  VALUE 2049.
                                                                      10 MQTC-OFF PIC S9(9) BINARY VALUE 0.
10 MQRC-PRIORITY-ERROR
                                PIC S9(9) BINARY
                                                  VALUE 2050.
                                                                      10 MQTC-ON PIC S9(9) BINARY VALUE 1.
10 MORC-PUT-INHIBITED
                                PIC S9(9) BINARY
                                                  VALUE 2051.
10 MORC-O-FULL
                                PIC S9(9) BINARY VALUE 2053.
                                                                        Trigger Types
10 MORC-O-SPACE-NOT-AVAILABLE
                                PIC S9(9) BINARY
                                                  VALUE 2056.
                                                                      10 MQTT-NONE PIC S9(9) BINARY VALUE 0.
10 MQRC-Q-MGR-NAME-ERROR
                                PIC S9(9) BINARY VALUE 2058.
                                                                      10 MQTT-FIRST PIC S9(9) BINARY VALUE 1.
10 MQRC-Q-MGR-NOT-AVAILABLE
                                 PIC S9(9) BINARY VALUE 2059.
                                                                      10 MQTT-EVERY PIC S9(9) BINARY VALUE 2.
10 MQRC-REPORT-OPTIONS-ERROR
                                 PIC S9(9) BINARY
                                                  VALUE 2061.
10 MQRC-SECURITY-ERROR
                                 PIC S9(9) BINARY
                                                                        Oueue Usage
10 MQRC-SELECTOR-COUNT-ERROR
                                 PIC S9(9) BINARY
                                                  VALUE 2065.
                                                                      10 MQUS-NORMAL
                                                                                          PIC S9(9) BINARY VALUE 0.
                                                                      10 MQUS-TRANSMISSION PIC S9(9) BINARY VALUE 1.
10 MQRC-SELECTOR-LIMIT-EXCEEDED
                                PIC S9(9) BINARY VALUE 2066.
10 MORC-SELECTOR-ERROR
                                 PIC S9(9) BINARY
                                                  VALUE 2067.
10 MORC-SELECTOR-NOT-FOR-TYPE
                                PIC S9(9) BINARY VALUE 2068.
10 MORC-SIGNAL-OUTSTANDING
                                 PIC S9(9) BINARY
                                                  VALUE 2069.
                                                                    *******************
10 MQRC-SIGNAL-REQUEST-ACCEPTED
                                PIC S9(9) BINARY VALUE 2070.
                                                                    ** Values Related to Process-Definition Attributes
10 MQRC-STORAGE-NOT-AVAILABLE
                                 PIC S9(9) BINARY VALUE 2071.
10 MQRC-SYNCPOINT-NOT-AVAILABLE
                                PIC S9(9) BINARY
                                                  VALUE 2072.
10 MQRC-TRUNCATED-MSG-ACCEPTED
                                 PIC S9(9) BINARY
                                                  VALUE 2079.
                                                                    ** Application Type
10 MQRC-TRUNCATED-MSG-FAILED
                                 PIC S9(9) BINARY
                                                  VALUE 2080.
                                                                      10 MQAT-USER-FIRST PIC S9(9) BINARY VALUE 65536.
                                PIC S9(9) BINARY VALUE 2081.
                                                                      10 MQAT-USER-LAST PIC S9(9) BINARY VALUE 999999999.
10 MORC-UNEXPECTED-CONNECT-ERROR
10 MQRC-UNKNOWN-ALIAS-BASE-Q
                                 PIC S9(9) BINARY
                                                  VALUE 2082.
10 MQRC-UNKNOWN-OBJECT-NAME
                                 PIC S9(9) BINARY VALUE 2085.
10 MORC-UNKNOWN-OBJECT-Q-MGR
                                 PIC S9(9) BINARY
                                                  VALUE 2086.
10 MORC-UNKNOWN-REMOTE-Q-MGR
                                 PIC S9(9) BINARY VALUE 2087.
                                                                     10 MOAT-0S2
                                                                                        PIC S9(9) BINARY VALUE 4.
                                 PIC S9(9) BINARY
                                                                                        PIC S9(9) BINARY VALUE 5.
10 MQRC-WAIT-INTERVAL-ERROR
                                                  VALUE 2090.
                                                                      10 MOAT-DOS
10 MORC-XMIT-O-TYPE-ERROR
                                 PIC S9(9) BINARY
                                                 VALUE 2091
                                                                      10 MQAT-AIX
                                                                                        PIC S9(9) BINARY VALUE 6.
10 MQRC-XMIT-Q-USAGE-ERROR
                                 PIC S9(9) BINARY
                                                  VALUE 2092.
                                                                      10 MQAT-0S400
                                                                                        PIC S9(9) BINARY VALUE 8.
                                                                      10 MQAT-WINDOWS
                                                                                        PIC S9(9) BINARY VALUE 9.
10 MQRC-FORMAT-ERROR
                                 PIC S9(9) BINARY
                                                  VALUE 2110.
                                                                                        PIC S9(9) BINARY VALUE 10.
                                                                      10 MQAT-CICS-VSE
10 MQRC-SOURCE-CCSID-ERROR
                                 PIC S9(9) BINARY
                                                  VALUE 2111.
                                                                      10 MQAT-VMS
                                                                                        PIC S9(9) BINARY VALUE 12.
10 MQRC-SOURCE-INTEGER-ENC-ERROR PIC S9(9) BINARY VALUE 2112.
                                                                      10 MQAT-GUARDIAN
                                                                                       PIC S9(9) BINARY VALUE 13.
10 MQRC-SOURCE-DECIMAL-ENC-ERROR
                                PIC S9(9) BINARY
                                                  VALUE 2113.
                                                                      10 MOAT-VOS
                                                                                        PIC S9(9) BINARY VALUE 14.
10 MQRC-SOURCE-FLOAT-ENC-ERROR
                                 PIC S9(9) BINARY VALUE 2114.
10 MORC-TARGET-CCSID-ERROR
                                 PIC S9(9) BINARY
                                                  VALUE 2115.
10 MQRC-TARGET-INTEGER-ENC-ERROR PIC S9(9) BINARY
                                                  VALUE 2116.
                                                                    ********************
10 MORC-TARGET-DECIMAL-ENC-ERROR PIC S9(9) BINARY
                                                  VALUE 2117.
                                                                    ** Values Related to Queue-Manager Attributes
10 MQRC-TARGET-FLOAT-ENC-ERROR
                                PIC S9(9) BINARY VALUE 2118.
                                                                    *******************
10 MORC-NOT-CONVERTED
                                 PIC S9(9) BINARY VALUE 2119.
10 MQRC-CONVERTED-MSG-T00-BIG
                                 PIC S9(9) BINARY VALUE 2120.
                                                                        Syncpoint Availability
10 MQRC-SOURCE-LENGTH-ERROR
                                 PIC S9(9) BINARY
                                                  VALUE 2143.
                                                                     10 MQSP-AVAILABLE PIC S9(9) BINARY VALUE 1.
10 MQRC-TARGET-LENGTH-ERROR
                                 PIC S9(9) BINARY
                                                  VALUE 2144.
10 MORC-DBCS-ERROR
                                 PIC S9(9) BINARY VALUE 2150.
10 MQRC-CONVERTED-STRING-TOO-BIG PIC S9(9) BINARY
                                                  VALUE 2190.
                                                                    * COMMON PARMS
10 MQRC-PMO-ERROR
                                 PIC S9(9) BINARY VALUE 2173.
                                                                                       PIC X(8) VALUE 'PARMS:--'.
                                                                     01 FILLER
10 MORC-GMO-ERROR
                                 PIC S9(9) BINARY VALUE 2186.
                                                                     01 WS-HCONN-ADDR-AREA.
                                                                        05 WS-HCONN-VALUE
                                                                                                      USAGE POINTER.
10 MORC-UNEXPECTED-ERROR
                                 PIC S9(9) BINARY VALUE 2195.
10 MQRC-MSG-ID-ERROR
                                 PIC S9(9) BINARY VALUE 2206.
                                                                     01 WS-HOBJ-ADDR-AREA.
10 MQRC-CORREL-ID-ERROR
                                 PIC S9(9) BINARY VALUE 2207.
                                                                         05 WS-HOBJ-VALUE
                                                                                                       USAGE POINTER.
10 MQRC-FILE-SYSTEM-ERROR
                                 PIC S9(9) BINARY VALUE 2208.
                                                                     01 WS-HOBJ-ADDR-AREA-REPLY.
10 MQRC-NO-MSG-LOCKED
                                 PIC S9(9) BINARY VALUE 2209.
                                                                         05 WS-HOBJ-VALUE-REPLY
                                                                                                      USAGE POINTER.
```

	15 MQMD-VERSION PIC S9(9) BINARY VALUE 1.
01 WS-CCODE-ADDR-AREA. 05 WS-CCODE-VALUE PIC S9(8) COMP.	** Reserved 15 MOMD-REPORT PIC S9(9) BINARY VALUE 0.
00 NO 0000E THESE 170 05(0) 00111.	** Message type
01 WS-RCODE-ADDR-AREA. 05 WS-RCODE-VALUE PIC S9(8) COMP.	15 MQMD-MSGTYPE PIC S9(9) BINARY VALUE 8. ** Reserved
05 WS-RCODE-VALUE PIC S9(8) COMP.	15 MQMD-EXPIRY PIC S9(9) BINARY VALUE -1.
*	
*CONNECT PARM 01 WS-QM-NAME-AREA.	15 MQMD-FEEDBACK PIC S9(9) BINARY VALUE 0. ** Data encoding
05 WS-QM-NAME-CONNECT PIC X(48).	15 MQMD-ENCODING PIC S9(9) BINARY VALUE 785.
. ODEN DADM	** Coded character set identifier 15 MQMD-CODEDCHARSETID PIC S9(9) BINARY VALUE 0.
*OPEN PARM 01 WS-O-NAME-AREA.	** Format name
*****************	1 (1)
** ** FILE NAME: CMQODV	** ** Reserved ** 15 MQMD-PRIORITY PIC S9(9) BINARY VALUE 0.
** FILE NAME: CMQODY	** ** Message persistence
** DESCRIPTIVE NAME: COBOL copy file for MQOD structure	** 15 MQMD-PERSISTENCE PIC S9(9) BINARY VALUE 2.
** ** VERSION 2.1.0	** ** Message identifier ** 15 MQMD-MSGID PIC X(24) VALUE LOW-VALUES.
**	** ** Correlation identifier
** FUNCTION: This file declares the MQOD structure,	** 15 MQMD-CORRELID PIC X(24) VALUE LOW-VALUES.
<pre>** which forms part of the IBM Message ** Queue Interface (MQI).</pre>	** ** Reserved ** 15 MQMD-BACKOUTCOUNT PIC S9(9) BINARY VALUE 0.
** Quede Interrace (NQI).	** ** Name of reply queue
******************	, , ,
** MQOD structure	** Name of reply queue manager 15 MQMD-REPLYTOQMGR PIC X(48) VALUE SPACES.
10 MQOD.	** Reserved
** Structure identifier	15 MQMD-USERIDENTIFIER PIC X(12) VALUE SPACES. ** Reserved
15 MQOD-STRUCID PIC X(4) VALUE 'OD '. ** Structure version number	15 MQMD-ACCOUNTINGTOKEN PIC X(32) VALUE LOW-VALUES.
15 MQOD-VERSION PIC S9(9) BINARY VALUE 1.	** Reserved
** Object type 15 MQOD-OBJECTTYPE PIC S9(9) BINARY VALUE 1.	15 MQMD-APPLIDENTITYDATA PIC X(32) VALUE SPACES. ** Reserved
** Object name	15 MQMD-PUTAPPLTYPE PIC S9(9) BINARY VALUE 0.
15 MQOD-OBJECTNAME PIC X(48) VALUE SPACES.	** Reserved
** Object queue manager name 15 MQOD-OBJECTQMGRNAME PIC X(48) VALUE SPACES.	15 MQMD-PUTAPPLNAME PIC X(28) VALUE SPACES. ** Reserved
** Dynamic queue name	15 MQMD-PUTDATE PIC X(8) VALUE SPACES.
15 MQOD-DYNAMICQNAME PIC X(48) VALUE '*'.	** Reserved
** Alternate user identifier 15 MQOD-ALTERNATEUSERID PIC X(12) VALUE SPACES.	15 MQMD-PUTTIME PIC X(8) VALUE SPACES. ** Reserved
	15 MQMD-APPLORIGINDATA PIC X(4) VALUE SPACES.
01 WS-Q-OPEN-OPTIONS. 05 WS-Q-OPEN-OPTIONS-VALUE PIC S9(8) COMP.	
EJECT	01 WS-PUT-OPTIONS.
. TNO	**************************************
*INQ	** ** FILE NAME: CMQPMOV **
01 MQI-CHAR-ATTR-LENGTH.	** **
05 WS-CHAR-ATTR-LENGTH PIC S9(8) COMP. 01 MQI-CHAR-ATTR.	** DESCRIPTIVE NAME: COBOL copy file for MQPMO structure **
05 WS-CHAR-ATTR PIC X(500) VALUE SPACES.	** VERSION 2.1.0 **
01 WS-D-FILLER REDEFINES MQI-CHAR-ATTR.	**
05 WS-A-DESC PIC X(64). 05 WS-A-Q-N PIC X(64).	** FUNCTION: This file declares the MQPMO structure, ** ** which forms part of the IBM Message **
	** Queue Interface (MQI). **
	** ***********************************
*PUT/GET PARM	
01 WS-MSG-DESCRIPTOR.	** MQPMO structure
**************************************	*** 10 MQPMO. ** ** Structure identifier
** FILE NAME: CMQMDV	** 15 MQPMO-STRUCID PIC X(4) VALUE 'PMO '.
**	** ** Structure version number
** DESCRIPTIVE NAME: COBOL copy file for MQMD structure **	** 15 MQPMO-VERSION PIC S9(9) BINARY VALUE 1. ** ** Reserved
** VERSION 2.1.0	** 15 MQPMO-OPTIONS PIC S9(9) BINARY VALUE 0.
** ** FUNCTION: This file declares the MOMD structure,	** ** Reserved ** 15 MQPMO-TIMEOUT PIC S9(9) BINARY VALUE -1.
** FUNCTION: This file declares the MQMD structure, ** Which forms part of the IBM Message	**
** Queue Interface (MQI).	** 15 MQPMO-CONTEXT PIC S9(9) BINARY VALUE 0.
** ***********************************	** ** Reserved *** 15 MQPMO-KNOWNDESTCOUNT PIC S9(9) BINARY VALUE 0.
	** Reserved
** MQMD structure	4 - 10 - 10 - 10 - 10 - 10 - 10 - 10 - 1
161 00 100 1	15 MQPMO-UNKNOWNDESTCOUNT PIC S9(9) BINARY VALUE 0.
10 MQMD. ** Structure identifier	** Reserved
·	

```
Resolved name of destination queue manager
                                                                      *--GET QUEUE RECORDS
  15 MQPMO-RESOLVEDQMGRNAME PIC X(48) VALUE SPACES.
                                                                                IF WS-GET OR WS-BOTH
                                                                                     PERFORM 3000-GET-MESSAGES
 01 WS-GET-OPTIONS.
                                                                                        THRU 3000-EXIT
                                                                                 END-IF
                                                                                 IF WS-PUT1
** FILE NAME:
                     CMOGMOV
                                                               **
                                                                                 THEN
** DESCRIPTIVE NAME: COBOL copy file for MQGMO structure
                                                                                     PERFORM 4000-PUT1-MESSAGES
                                                                                        THRU 4000-EXIT
** VERSION 2.1.0
                                                                                 END-IF
**
** FUNCTION:
                     This file declares the MQGMO structure,
                                                                                 IF WS-GET-WITH-DELETE
                     which forms part of the IBM Message
                     Queue Interface (MQI).
                                                                                     PERFORM 5000-GETD-MESSAGES
                                                                                        THRU 5000-EXIT
                                                                                 IF WS-PUT-WITH-REPLY
    MQGMO structure
 10 MQGMO.
                                                                                 THEN
     Structure identifier
                                                                                     PERFORM 6000-PUT-WITH-REPLY
  15 MQGMO-STRUCID
                          PIC X(4) VALUE 'GMO '.
                                                                                        THRU 6000-EXIT
     Structure version number
                                                                                 END-IF
  15 MQGMO-VERSION
                          PIC S9(9) BINARY VALUE 1.
                                                                                 IF WS-INQ
     Options
  15 MQGMO-OPTIONS
                          PIC S9(9) BINARY
                                                                                     PERFORM 6500-INQ-MESSAGES
                                             VALUE 0.
                                                                                        THRU 6500-EXIT
     Wait interval
  15 MQGMO-WAITINTERVAL PIC S9(9) BINARY
                                             VALUE 0.
                                                                                END-IF
     Signal
  15 MQGMO-SIGNAL1
                          PIC S9(9) BINARY
                                            VALUE 0.
                                                                           FND-PFRFORM.
     Reserved
  15 MQGMO-SIGNAL2
                          PIC S9(9) BINARY VALUE 0.
     Resolved name of destination queue
                                                                        0000-SEND-TOTALS.
  15 MQGMO-RESOLVEDQNAME PIC X(48) VALUE SPACES.
                                                                           IF NOT WS-STARTED
                                                                            THEN
                                                                                   PERFORM 7000-SEND-TOTALS.
 01 WS-DATA-L-AREA.
     05 WS-DATA-LENGTH-USER
                                   PIC S9(8) COMP VALUE +200.
 01 WS-BUFFER-L-AREA.
                                                                        0000-RETURN.
     05 WS-BUFFER-LENGTH
                                   PIC S9(8) COMP VALUE +200.
                                                                           EXEC CICS RETURN
                                                                                END-EXEC.
                                   PIC S9(8) COMP VALUE +200.
 77 WS-MSG-LENGTH
                                   PIC X(1024) VALUE SPACE.
 01 WS-RECEIVE-BUFFER
                                                                           GOBACK.
 01
    WS-REMAINDER
                                   PIC X(1024) VALUE SPACES.
    WS-POINTER
                                   PIC 9(4).
    WS-MSG-AREA.
                                                                        1000-INITIALIZE.
     05 FILLER
                                   PIC X(500) VALUE
     'THIS IS A MESSAGE TEXT'.
                                                                       * PURPOSE: SETUP DATA AREAS
 01 WS-BUFFER-AREA.
                                                                       *--GET STARTED CICS CODE
     05 WS-BUFFER-TS
                                   PIC X(16) VALUE SPACES.
                                                                            EXEC CICS ASSIGN
                                   PIC X(500) VALUE SPACES.
                                                                                      STARTCODE (WS-STARTCODE)
     05 WS-BUFFER-TEXT
                                                                                 END-EXEC.
  COPY MOWEOWS.
                                                                       *--SET TIME/DATE
 LINKAGE SECTION.
                                                                            EXEC CICS ASKTIME
                                                                                      ABSTIME(WS-ABSTIME)
                                                                                  END-EXEC.
 01 LK-DATA.
                                  PIC X.
                                                                            EXEC CICS FORMATTIME
    05 FILLER
 EJECT
                                                                                      ABSTIME(WS-ABSTIME)
                                                                                      YYMMDD (WS-DATE-YYMMDD)
PROCEDURE DIVISION.
                                                                                  END-EXEC.
                                                                            TE WS-DATE-YY > 50
 0000-MAIN-LINE.
                                                                            THEN
                                                                                   MOVE 19
                                                                                                             TO WS-DATE-CC
*--INITIALIZE
                                                                             ELSE
    MOVE 'INIT ' TO WS-LEVEL.
                                                                                   MOVE 20
                                                                                                             TO WS-DATE-CC.
     PERFORM 1000-INITIALIZE
                                                                            MOVE EIBTIME TO WS-TIME-9.
        THRU 1000-EXIT.
                                                                            EXEC CICS FORMATTIME
                                                                                     ABSTIME (WS-ABSTIME)
    PERFORM 1 TIMES
                                                                                     MMDDYY (WS-FORMATTED-DATE)
                                                                                     DATESEP ('/')
TIME (WS-FORMATTED-TIME)
*--SEND QUEUE RECORDS
         IF WS-PUT OR WS-BOTH
                                                                                     TIMESEP (':')
                                                                                END-EXEC.
              PERFORM 2000-PUT-MESSAGES
                 THRU 2000-EXIT
                                                                       *--GET INPUT INFO...
          END-IF
```

IF START-WITH-DATA	WITH POINTER WS-POINTER
THEN PERFORM 1100-PASSED-INFO	END-UNSTRING ELSE
ELSE PERFORM 1200-SETUP-INPUT.	UNSTRING WS-RECEIVE-BUFFER DELIMITED BY ALL SPACES INTO WS-DATA-QUEUE WITH POINTER WS-POINTER
** 1000-EXIT. EXIT.	END-UNSTRING END-IF *CHECK WHAT WE'RE DOING ***-COMMAND IS "TST2" CET OI OUTUFNAME"
EJECT	*COMMAND IS "TST2 GET 01 QUEUENAME" *
** 1100-PASSED-INFO. **	MOVE WS-DATA-TIMES TO WS-PROCESS-TIMES. IF WS-PROCESS-TIMES EQUAL ZERO THEN
* PURPOSE: SETUP PASSED DATA AREAS	MOVE 100 TO WS-PROCESS-TIMES.
*GET PASSED DATA MOVE LENGTH OF WS-PASSED-INFO TO WS-PASS-MSG-LENGTH. EXEC CICS RETRIEVE	* *IF REPLYSEND AND GET IF NOT WS-PUT-WITH-REPLY THEN
INTO (WS-PASSED-INFO) LENGTH (WS-PASS-MSG-LENGTH)	GO TO 1000-EXIT.
END-EXEC.	*IF REPLYSEND AND GET
IF WS-PASS-MSG-LENGTH < LENGTH OF WS-PASSED-INFO THEN	EXEC CICS SEND FROM (WS-NEED-REPLY) LENGTH (LENGTH OF WS-NEED-REPLY)
GO TO 0000-RETURN.	ERASE END-EXEC.
SET WS-STARTED TO TRUE.	
MOVE TST2-FUNCTION TO WS-DATA-FUNCTION. MOVE TST2-PUT-NUM-MSG TO WS-PROCESS-TIMES.	EXEC CICS RECEIVE SET (ADDRESS OF LK-DATA)
MOVE TST2-PUT-QUEUE-NAME TO WS-DATA-QUEUE.	LENGTH (WS-DATA-LENGTH)
MOVE TST2-PUT-MSG-SIZE TO WS-MSG-LENGTH. MOVE TST2-PUT-MSG TO WS-MSG-AREA.	END-EXEC.
MOVE TST2-PUT-MSG-TIMESTAMP TO WS-TIMESTAMP.	IF WS-DATA-LENGTH > 48 THEN
** EJECT	MOVE +48 TO WS-DATA-LENGTH.
*	MOVE WS-DATA-LENGTH TO WS-DATA-FLENGTH
1100-SEND-HELP. **	MOVE LK-DATA(1:WS-DATA-FLENGTH) TO WS-REPLY-Q(1:WS-DATA-FLENGTH)
*SEND HELPLIST EXEC CICS SEND	
FROM (WS-HELP)	*
LENGTH (LENGTH OF WS-HELP) ERASE	EJECT *
END-EXEC.	2000-PUT-MESSAGES. *
**	* PURPOSE: CONNECT , OPEN
EJECT **	* PUT * CLOSE, DISCONNECT
1200-SETUP-INPUT. **	*
*GET DATA MOVE LENGTH OF WS-RECEIVE-BUFFER TO WS-DATA-LENGTH EXEC CICS RECEIVE INTO(WS-RECEIVE-BUFFER) LENGTH(WS-DATA-LENGTH) END-EXEC * Handle variable number of parameters. MOVE +1 TO WS-POINTER UNSTRING WS-RECEIVE-BUFFER DELIMITED BY ALL SPACES INTO WS-TRANSID	*MQCONNECT TO QM MOVE 'CONNECT' TO WS-FUNCTION. MOVE SPACES TO WS-QM-NAME-CONNECT. MOVE MQCC-OK TO WS-CCODE-VALUE. MOVE MQRC-NONE TO WS-RCODE-VALUE. SET WS-HCONN-VALUE TO NULL. CALL 'MQCONN' USING WS-QM-NAME-AREA WS-HCONN-ADDR-AREA WS-CCODE-ADDR-AREA WS-RCODE-ADDR-AREA.
WS-DATA-FUNCTION WITH POINTER WS-POINTER	* IF WS-CCODE-VALUE NOT EQUAL ZERO
END-UNSTRING	THEN
* Handle mixed case. INSPECT WS-DATA-FUNCTION CONVERTING	GO TO 9900-ERR-DISPLAY.
'abcdefghijk1mnopqrstuvwxyz' TO 'ABCDEFGHIJKLMNOPQRSTUVWXYZ'	*MQOPEN QUEUE TO QM MOVE 'OPEN' TO WS-FUNCTION. MOVE MQOO-OUTPUT TO WS-Q-OPEN-OPTIONS-VALUE.
* Check for invalid function codes. IF (NOT VALID-DATA-FUNCTION) OR WS-HELP-FUN THEN THEN THEN	MOVE SPACES TO MQOD-OBJECTQMGRNAME. MOVE WS-DATA-QUEUE TO MQOD-OBJECTNAME. MOVE MQCC-OK TO WS-CCODE-VALUE.
PERFORM 1100-SEND-HELP GO TO 0000-RETURN END-IF	MOVE MQRC-NONE TO WS-RCODE-VALUE. SET WS-HOBJ-VALUE TO NULL. CALL 'MQOPEN' USING WS-HCONN-ADDR-AREA
*Extract the remaining options according to the function code. IF NOT WS-INQ THEN UNSTRING WS-RECEIVE-BUFFER DELIMITED BY ALL SPACES INTO WS-DATA-TIMES WS-DATA-QUEUE WS-TIMESTAMP	WS-Q-NAME-AREA WS-Q-OPEN-OPTIONS WS-HOBJ-ADDR-AREA WS-CCODE-ADDR-AREA WS-RCODE-ADDR-AREA. *

```
IF WS-CCODE-VALUE NOT EQUAL ZERO
                                                                          EXIT.
      THEN
                                                                       EJECT
               GO TO 9900-ERR-DISPLAY.
     PERFORM WS-PROCESS-TIMES TIMES
                                                                      * PURPOSE: CONNECT , OPEN
                                                                                GFT
*--CHECK IF MUST PUT TIME STAMP ON MESSAGE
                                                                               CLOSE. DISCONNECT
       IF WS-PUT-TIMESTAMP
                                                                      *-----
       THEN
                                                                     *--MQCONNECT TO QM

MOVE 'CONNECT' TO WS-FUNCTION.

MOVE SPACES TO WS-QM-NAME.
            PERFORM 8000-GET-TIME-STAMP
            MOVE WS-COUNT TO WS-TIMESTAMP-COUNT
            MOVE WS-TIMESTAMP-VALUE TO WS-BUFFER-TS
            MOVE LENGTH OF WS-BUFFER-TS
                                                                          MOVE MQCC-OK
                                                                                         T0
                                                                                              WS-CCODE-VALUE.
                                 TO WS-BUFFER-LENGTH
                                                                          MOVE MQRC-NONE TO
                                                                                              WS-RCODE-VALUE.
            ADD WS-MSG-LENGTH
                                TO WS-BUFFER-LENGTH
                                                                          SET WS-HCONN-VALUE TO NULL.
                                                                          CALL 'MQCONN' USING WS-QM-NAME-AREA
            MOVE WS-MSG-AREA
                                    TO WS-BUFFER-TEXT
                                                                                                WS-HCONN-ADDR-AREA
            MOVE WS-MSG-LENGTH
                                    TO WS-BUFFER-LENGTH
                                                                                                WS-CCODE-ADDR-AREA
                                    TO WS-BUFFER-AREA
                                                                                                WS-RCODE-ADDR-AREA.
            MOVE WS-MSG-AREA
      END-IF
                                                                          IF WS-CCODE-VALUE NOT EQUAL ZERO
*--MQPUT TO QUEUE TO QM
MOVE 'PUT' T
                                                                           THEN
                     TO WS-FUNCTION
                                                                                     GO TO 9900-ERR-DISPLAY.
      MOVE MQCC-OK TO
                          WS-CCODE-VALUE
       MOVE MQRC-NONE TO
                          WS-RCODE-VALUE
                                                                      *--MQOPEN
                                                                                 QUEUE TO QM
       CALL 'MQPUT' USING WS-HCONN-ADDR-AREA
                                                                          MOVE 'OPEN' TO
                                                                                             WS-FUNCTION.
                            WS-HOBJ-ADDR-AREA
                                                                          MOVE MQOO-INPUT-SHARED TO WS-Q-OPEN-OPTIONS-VALUE.
                            WS-MSG-DESCRIPTOR
                                                                                               TO MQOD-OBJECTQMGRNAME.
                                                                          MOVE SPACES
                            WS-PUT-OPTIONS
                                                                          MOVE WS-DATA-QUEUE
                                                                                                TO MOOD-OBJECTNAME.
                            WS-BUFFER-L-AREA
                                                                          MOVE MQCC-OK
                                                                                                TO WS-CCODE-VALUE.
                            WS-BUFFFR-ARFA
                                                                          MOVE MORC-NONE
                                                                                                TO WS-RCODE-VALUE.
                                                                          SET WS-HOBJ-VALUE TO NULL.
                            WS-CCODE-ADDR-AREA
                                                                          CALL 'MQOPEN' USING WS-HCONN-ADDR-AREA
                            WS-RCODE-ADDR-AREA
                                                                                                WS-Q-NAME-AREA
       IF WS-CCODE-VALUE NOT EQUAL ZERO
                                                                                                WS-Q-OPEN-OPTIONS
                                                                                                WS-HOBJ-ADDR-AREA
       THEN
               GO TO 9900-ERR-DISPLAY
                                                                                                WS-CCODE-ADDR-AREA
                                                                                                WS-RCODE-ADDR-AREA.
       END-IF
      ADD +1
                      TO WS-COUNT
                                                                          IF WS-CCODE-VALUE NOT EQUAL ZERO
                                                                           THFN
*--SYNPOINT PUT SO ECHO CAN GET IT
                                                                                     GO TO 9900-FRR-DISPLAY.
*-- --CHECK IF "NEGATIVE " PROCESSING OPTION SPECIFIED
       IF WS-DATA-SYNC-FLAG NOT EQUAL '-'
       THEN
            EXEC CICS SYNCPOINT
                                                                          PERFORM WS-PROCESS-TIMES TIMES
                  END-EXEC
      END-IF
                                                                      *--MQGET TO QUEUE TO QM
                                                                            MOVE 'GET'
                                                                                           TO WS-FUNCTION
                                                                            MOVE MQCC-OK
                                                                                         TO WS-CCODE-VALUE
    END-PERFORM.
                                                                            MOVE MORC-NONE TO WS-RCODE-VALUE
                                                                            MOVE 500 TO WS-BUFFER-LENGTH
*--MQCLOSE QUEUE TO QM MOVE 'CLOSE' TO
                                                                            MOVE MQGMO-ACCEPT-TRUNCATED-MSG
                  TO WS-FUNCTION.
                                                                                     TO MQGMO-OPTIONS
                                                                            MOVE LOW-VALUES TO MQMD-MSGID
    MOVE ZERO
                    TO WS-Q-OPEN-OPTIONS-VALUE.
    MOVE MQCC-OK
                    TO WS-CCODE-VALUE.
                                                                                               MQMD-CORRELID
    MOVE MORC-NONE TO WS-RCODE-VALUE.
     CALL 'MQCLOSE' USING WS-HCONN-ADDR-AREA
                                                                            CALL 'MQGET' USING WS-HCONN-ADDR-AREA
                          WS-HOBJ-ADDR-AREA
                                                                                                 WS-HOBJ-ADDR-AREA
                          WS-Q-OPEN-OPTIONS
                                                                                                 WS-MSG-DESCRIPTOR
                          WS-CCODE-ADDR-AREA
                                                                                                 WS-GET-OPTIONS
                          WS-RCODE-ADDR-AREA.
                                                                                                 WS-BUFFER-L-AREA
                                                                                                 WS-BUFFER-AREA
     IF WS-CCODE-VALUE NOT EQUAL ZERO
                                                                                                 WS-DATA-L-AREA
                                                                                                 WS-CCODE-ADDR-AREA
     THEN
               GO TO 9900-ERR-DISPLAY.
                                                                                                 WS-RCODE-ADDR-AREA
*--MQDISC FROM QM
                                                                            IF (WS-CCODE-VALUE NOT EQUAL ZERO)
    MOVE 'DISCONN' TO
                         WS-FUNCTION.
                         WS-CCODE-VALUE.
     MOVE MQCC-OK TO
                                                                                  IF WS-RCODE-VALUE EQUAL 2079
     MOVE MQRC-NONE TO
                        WS-RCODE-VALUE.
                                                                                   THEN
     CALL 'MODISC' USING
                                                                                        SET WS-TRUNCATED-MESSAGES TO TRUE
                          WS-HCONN-ADDR-AREA
                                                                                   ELSE
                                                                                  IF WS-RCODE-VALUE EQUAL 2033
                          WS-CCODE-ADDR-AREA
                          WS-RCODE-ADDR-AREA.
                                                                                   THEN
                                                                                        SET WS-END-OF-MESSAGES TO TRUE
     IF WS-CCODE-VALUE NOT EQUAL ZERO
                                                                                       GO TO
                                                                                                 3000-GET-E0F
                                                                                   ELSE
               GO TO 9900-ERR-DISPLAY.
                                                                                       GO TO 9900-ERR-DISPLAY
                                                                                  END-IF
                                                                                  END-IF
```

2000-EXIT.

```
MOVE WS-MSG-AREA
                                                                                                        TO WS-BUFFER-AREA
      END-IF
                                                                             END-IF
*-- -- CHECK IF "NEGATIVE " PROCESSING OPTION SPECIFIED
      IF WS-DATA-SYNC-FLAG NOT EQUAL '-'
                                                                      *--MQPUT1 QUEUE TO QM
                                                                             MOVE 'PUT1' TO WS-FUNCTION
                                                                             MOVE MQOO-OUTPUT TO MQPMO-OPTIONS
MOVE SPACES TO MQOD-OBJECTQMGRNAME
            EXEC CICS SYNCPOINT
                  FND-FXFC
      END-IF
                                                                             MOVE WS-DATA-QUEUE TO MQOD-OBJECTNAME
                                                                             MOVE MQCC-OK
                     TO WS-COUNT
                                                                                                TO WS-CCODE-VALUE
      ADD +1
                                                                             MOVE MORC-NONE
                                                                                                TO WS-RCODE-VALUE
                                                                             CALL 'MQPUT1' USING WS-HCONN-ADDR-AREA
    END-PERFORM.
                                                                                                  WS-Q-NAME-AREA
                                                                                                  WS-MSG-DESCRIPTOR
3000-GET-EOF.
                                                                                                  WS-PUT-OPTIONS
*--MQCLOSE QUEUE TO QM
                                                                                                  WS-BUFFER-L-AREA
    MOVE 'CLOSE' TO WS-FUNCTION.
                                                                                                  WS-BUFFER-AREA
                    TO WS-Q-OPEN-OPTIONS-VALUE.
    MOVE ZERO
                                                                                                  WS-CCODE-ADDR-AREA
    MOVE MQCC-OK TO WS-CCODE-VALUE.
                                                                                                  WS-RCODE-ADDR-AREA
    MOVE MORC-NONE TO WS-RCODE-VALUE.
    CALL 'MQCLOSE' USING WS-HCONN-ADDR-AREA
                                                                             IF WS-CCODE-VALUE NOT EQUAL ZERO
                          WS-HOBJ-ADDR-AREA
                                                                             THEN
                          WS-O-OPEN-OPTIONS
                                                                                       GO TO 9900-FRR-DISPLAY
                          WS-CCODE-ADDR-AREA
                                                                             FND-TF
                          WS-RCODE-ADDR-AREA.
                                                                           END-PERFORM.
    IF WS-CCODE-VALUE NOT EQUAL ZERO
                                                                      *--MQDISC FROM QM
               GO TO 9900-ERR-DISPLAY.
                                                                           MOVE 'DISCONN' TO WS-FUNCTION.
                                                                           MOVE MQCC-OK TO
                                                                                               WS-CCODE-VALUE.
                                                                           MOVE MORC-NONE TO WS-RCODE-VALUE.
*--MQDISC FROM QM
    MOVE 'DISCONN' TO WS-FUNCTION.
                                                                           CALL 'MQDISC' USING
    MOVE MQCC-OK TO WS-CCODE-VALUE.
MOVE MQRC-NONE TO WS-RCODE-VALUE.
                                                                                                WS-HCONN-ADDR-AREA
                                                                                                WS-CCODE-ADDR-AREA
    CALL 'MODISC' USING
                                                                                                WS-RCODE-ADDR-AREA.
                          WS-HCONN-ADDR-AREA
                          WS-CCODE-ADDR-AREA
                                                                           IF WS-CCODE-VALUE NOT EQUAL ZERO
                          WS-RCODE-ADDR-AREA.
                                                                                     GO TO 9900-ERR-DISPLAY.
    IF WS-CCODE-VALUE NOT EQUAL ZERO
               GO TO 9900-ERR-DISPLAY.
                                                                       4000-EXIT.
                                                                          FXIT.
                                                                        FJECT
3000-EXIT.
    EXIT.
                                                                       5000-GETD-MESSAGES.
 EJECT
                                                                      *----
                                                                      * PURPOSE: CONNECT , OPEN
4000-PUT1-MESSAGES.
                                                                                GET
                                                                               CLOSE, DISCONNECT
* PURPOSE: CONNECT, OPEN
      PUT
         CLOSE, DISCONNECT
                                                                      *--MQCONNECT TO QM
                                                                           MOVE 'CONNECT' TO WS-FUNCTION.
*-----
                                                                          MOVE SPACES TO WS-QM-NAME.
MOVE MQCC-OK TO WS-CCODE-VA
*--MQCONNECT TO QM

MOVE 'CONNECT' TO WS-FUNCTION.

MOVE SPACES TO WS-QM-NAME-CONNECT.

TO
                                                                                               WS-CCODE-VALUE.
                                                                           MOVE MORC-NONE TO WS-RCODE-VALUE.
                                                                           SET WS-HCONN-VALUE TO NULL.
                              TO WS-CCODE-VALUE.
    MOVE MQCC-OK
                                                                           CALL 'MQCONN' USING WS-QM-NAME-AREA
    MOVE MQRC-NONE
                                       TO WS-RCODE-VALUE.
                                                                                                WS-HCONN-ADDR-AREA
    SET WS-HCONN-VALUE TO NULL.
                                                                                                WS-CCODE-ADDR-AREA
     CALL 'MQCONN' USING WS-QM-NAME-AREA
                                                                                                WS-RCODE-ADDR-AREA.
                          WS-HCONN-ADDR-AREA
                          WS-CCODE-ADDR-AREA
                                                                           IF WS-CCODE-VALUE NOT EQUAL ZERO
                          WS-RCODE-ADDR-AREA.
                                                                           THEN
                                                                                     GO TO 9900-ERR-DISPLAY.
    IF WS-CCODE-VALUE NOT EQUAL ZERO
                                                                      *--MQOPEN QUEUE TO QM
MOVE 'OPEN' TO
     THFN
               GO TO 9900-ERR-DISPLAY.
                                                                                               WS-FUNCTION.
                                                                           MOVE MQOO-BROWSE
                                                                                                TO WS-Q-OPEN-OPTIONS-VALUE.
                                                                           MOVE SPACES
                                                                                                 T0
                                                                                                      MQOD-OBJECTQMGRNAME.
    PERFORM WS-PROCESS-TIMES TIMES
                                                                           MOVE WS-DATA-QUEUE
                                                                                                 TO MQOD-OBJECTNAME.
                                                                                                 TO WS-CCODE-VALUE.
TO WS-RCODE-VALUE.
                                                                           MOVE MQCC-OK
                                                                           MOVE MORC-NONE
*--CHECK IF MUST PUT TIME STAMP ON MESSAGE
                                                                           SET WS-HOBJ-VALUE TO NULL.
      IF WS-PUT-TIMESTAMP
                                                                           CALL 'MOOPEN' USING WS-HCONN-ADDR-AREA
       THEN
            PERFORM 8000-GET-TIME-STAMP
                                                                                                WS-O-NAME-AREA
            MOVE WS-TIMESTAMP-VALUE TO WS-BUFFER-TS
                                                                                                WS-Q-OPEN-OPTIONS
            MOVE LENGTH OF WS-BUFFER-TS
                                                                                                WS-HOBJ-ADDR-AREA
                                 TO WS-BUFFER-LENGTH
                                                                                                WS-CCODE-ADDR-AREA
            ADD WS-MSG-LENGTH
                                 TO WS-BUFFER-LENGTH
                                                                                                WS-RCODE-ADDR-AREA.
            MOVE WS-MSG-AREA
                                 TO WS-BUFFER-TEXT
       FLSE
                                                                           IF WS-CCODE-VALUE NOT EQUAL ZERO
            MOVE WS-MSG-LENGTH
                                    TO WS-BUFFER-LENGTH
```

```
THEN
                                                                                              END-EXEC
                GO TO 9900-ERR-DISPLAY.
                                                                                  END-IF
                                                                                  ADD +1
                                                                                                  TO WS-COUNT
                                                                               END-PERFORM.
     PERFORM WS-PROCESS-TIMES TIMES
                                                                           5000-GET-EOF.
*--MQGET TO QUEUE TO QM
                                                                          *--MOCLOSE OUFUE TO OM
      MOVE 'GET' TO WS-FUNCTION
MOVE MQCC-OK TO WS-CCODE-VALUE
MOVE MQRC-NONE TO WS-RCODE-VALUE
                                                                               MOVE 'CLOSE'
MOVE ZERO
                                                                                                     WS-FUNCTION.
                                                                                              T0
                                                                                                     WS-Q-OPEN-OPTIONS-VALUE.
                                                                                                T0
                                                                               MOVE MQCC-OK TO WS-CCODE-VALUE.

MOVE MQRC-NONE TO WS-RCODE-VALUE.

CALL 'MQCLOSE' USING WS-HCONN-ADDR-AREA
       MOVE 500 TO WS-BUFFER-LENGTH
       MOVE MQGMO-BROWSE-FIRST TO MQGMO-OPTIONS
       ADD MQGMO-ACCEPT-TRUNCATED-MSG
                                                                                                       WS-HOBJ-ADDR-AREA
                               TO MQGMO-OPTIONS
                                                                                                       WS-Q-OPEN-OPTIONS
       MOVE LOW-VALUES TO MOMD-MSGID
                                                                                                       WS-CCODE-ADDR-AREA
                           MQMD-CORRELID
                                                                                                       WS-RCODE-ADDR-AREA.
       CALL 'MQGET' USING WS-HCONN-ADDR-AREA
                                                                               IF WS-CCODE-VALUE NOT EQUAL ZERO
                              WS-HOBJ-ADDR-AREA
                                                                                THEN
                                                                                           GO TO 9900-ERR-DISPLAY.
                              WS-MSG-DESCRIPTOR
                              WS-GET-OPTIONS
                              WS-BUFFER-L-AREA
                                                                           *--MQDISC FROM QM
                              WS-BUFFER-AREA
                                                                                MOVE 'DISCONN' TO
                                                                                                     WS-FUNCTION.
                                                                               MOVE MQCC-OK TO
MOVE MQRC-NONE TO
                                                                                                     WS-CCODE-VALUE.
                              WS-DATA-L-AREA
                              WS-CCODE-ADDR-AREA
                                                                                                     WS-RCODE-VALUE.
                              WS-RCODE-ADDR-AREA
                                                                                CALL 'MQDISC' USING
                                                                                                       WS-HCONN-ADDR-AREA
*-- --CHECK RC
                                                                                                       WS-CCODE-ADDR-AREA
      IF (WS-CCODE-VALUE NOT EQUAL ZERO)
                                                                                                       WS-RCODE-ADDR-AREA.
        THEN
             IF WS-RCODE-VALUE EQUAL 2079
                                                                                IF WS-CCODE-VALUE NOT EQUAL ZERO
              THEN
                   SET WS-TRUNCATED-MESSAGES TO TRUE
                                                                                           GO TO 9900-ERR-DISPLAY.
              ELSE
             IF WS-RCODE-VALUE EQUAL 2033
              THEN
                   SET WS-END-OF-MESSAGES TO TRUE
                   GO TO 5000-GET-EOF
                                                                            EJECT
              ELSE
                  GO TO 9900-ERR-DISPLAY
                                                                           6000-PUT-WITH-REPLY.
             FND-TF
                                                                           * PURPOSE: CONNECT , OPEN
             END-IF
       END-IF
                                                                                     PHT
                                                                                     CLOSE, DISCONNECT
       MOVE ZERO TO MQMD-REPORT
*--MQGET TO QUEUE TO QM W/ DELETE UNDER CURSOR
                                                                           *--MQCONNECT TO QM
      MOVE 'GET' TO WS-FUNCTION
MOVE MQCC-OK TO WS-CCODE-VALUE
                                                                               MOVE 'CONNECT' TO WS-FUNCTION.
MOVE SPACES TO WS-QM-NAME-CONNECT.
                                                                                                                    TO WS-CCODE-VALUE.
TO WS-RCODE-VALUE.
       MOVE MORC-NONE TO WS-RCODE-VALUE
                                                                                MOVE MQCC-OK
       MOVE MQGMO-MSG-UNDER-CURSOR TO MQGMO-OPTIONS
                                                                                MOVE MORC-NONE
       MOVE 500 TO WS-BUFFER-LENGTH
                                                                                SET WS-HCONN-VALUE TO NULL.
                                                                                CALL 'MQCONN' USING WS-QM-NAME-AREA
       MOVE LOW-VALUES TO MQMD-MSGID
                                                                                                       WS-HCONN-ADDR-AREA
                           MQMD-CORRELID
                                                                                                       WS-CCODE-ADDR-AREA
       CALL 'MQGET' USING WS-HCONN-ADDR-AREA
                                                                                                       WS-RCODE-ADDR-AREA.
                              WS-HOBJ-ADDR-AREA
                              WS-MSG-DESCRIPTOR
                                                                                IF WS-CCODE-VALUE NOT EQUAL ZERO
                              WS-GET-OPTIONS
                              WS-BUFFER-L-AREA
                                                                                           GO TO 9900-ERR-DISPLAY.
                              WS-BUFFER-AREA
                              WS-DATA-L-AREA
                              WS-CCODE-ADDR-AREA
                                                                          *--MQOPEN QUEUE FOR REPLY QUEUE
                                                                               MOVE 'OPEN' TO WS-FUNCTION.
                              WS-RCODE-ADDR-AREA
                                                                                MOVE MQ00-INPUT-SHARED TO WS-Q-OPEN-OPTIONS-VALUE.
       IF (WS-CCODE-VALUE NOT EQUAL ZERO)
                                                                               MOVE MQMT-REQUEST TO MQMD-MSGTYPE.
                                                                                MOVE SPACES TO MQMD-REPLYTOQMGR.
             IF WS-RCODE-VALUE EQUAL 2079
                                                                                MOVE SPACES
                                                                                                   TO MQMD-REPLYTOQ.
                   SET WS-TRUNCATED-MESSAGES TO TRUE
                                                                                MOVE SPACES
                                                                                                       TO MQOD-OBJECTQMGRNAME.
                                                                                MOVE WS-REPLY-Q
                                                                                                       TO.
                                                                                                            MQOD-OBJECTNAME.
                  GO TO 9900-ERR-DISPLAY
                                                                                MOVE MQCC-OK
                                                                                                            WS-CCODE-VALUE.
                                                                                                       T0
             END-IF
                                                                               MOVE MORC-NONE
                                                                                                       TO WS-RCODE-VALUE.
       FND-TF
                                                                                SET WS-HOBJ-VALUE-REPLY TO NULL.
                                                                                CALL 'MQOPEN' USING WS-HCONN-ADDR-AREA
                                                                                                      WS-Q-NAME-AREA
*--ADDED 4/ 5/93
                                                                                                       WS-Q-OPEN-OPTIONS
*-- --CHECK IF "NEGATIVE " PROCESSING OPTION SPECIFIED
                                                                                                       WS-HOBJ-ADDR-AREA-REPLY
       IF WS-DATA-SYNC-FLAG NOT EQUAL '-'
                                                                                                       WS-CCODE-ADDR-AREA
                                                                                                       WS-RCODE-ADDR-AREA.
```

EXEC CICS SYNCPOINT

*	THEN
IF WS-CCODE-VALUE NOT EQUAL ZERO	IF WS-RCODE-VALUE EQUAL 2079
THEN	THEN
GO TO 9900-ERR-DISPLAY.	SET WS-TRUNCATED-MESSAGES TO TRUE ELSE
	IF WS-RCODE-VALUE EQUAL 2033
**	THEN
PERFORM WS-PROCESS-TIMES TIMES	SET WS-END-OF-MESSAGES TO TRUE
*CHECK IF MUST PUT TIME STAMP ON MESSAGE IF WS-PUT-TIMESTAMP	GO TO 6000-PUT-WITH-EOF ELSE
THEN	GO TO 9900-ERR-DISPLAY
PERFORM 8000-GET-TIME-STAMP	END-IF
MOVE WS-TIMESTAMP-VALUE TO WS-BUFFER-TS	END-IF
ADD WS-MSG-LENGTH LENGTH OF WS-BUFFER-TS GIVING WS-BUFFER-LENGTH	END-IF
MOVE WS-MSG-AREA TO WS-BUFFER-TEXT	ADD +1 TO WS-COUNT
ELSE	
MOVE WS-MSG-LENGTH TO WS-BUFFER-LENGTH MOVE WS-MSG-AREA TO WS-BUFFER-AREA	*SYNPOINT PUT SO ECHO CAN GET IT EXEC CICS SYNCPOINT
END-IF	END-EXEC
*	
*MQPUT1 QUEUE TO QM	THE DEDUCEM
MOVE 'PUT1' TO WS-FUNCTION MOVE MOMT-REPLY TO MOMD-MSGTYPE	END-PERFORM.
MOVE SPACES TO MQMD-REPLYTOQMGR	6000-PUT-WITH-EOF.
MOVE WS-REPLY-Q TO MQMD-REPLYTOQ	
MOVE MQOO-OUTPUT TO MQPMO-OPTIONS	*MQCLOSE QUEUE TO QM MOVE 'CLOSE' TO WS-FUNCTION.
MOVE MQOO-OUTPUT TO MQPMO-OPTIONS MOVE SPACES TO MQOD-OBJECTOMGRNAME	MOVE 'CLOSE' TO WS-FUNCTION. MOVE ZERO TO WS-Q-OPEN-OPTIONS-VALUE.
MOVE WS-DATA-QUEUE TO MQOD-OBJECTNAME	MOVE MQCC-OK TO WS-CCODE-VALUE.
MOVE MQCC-OK TO WS-CCODE-VALUE	MOVE MQRC-NONE TO WS-RCODE-VALUE.
MOVE MQRC-NONE TO WS-RCODE-VALUE CALL 'MOPUT1' USING WS-HCONN-ADDR-AREA	CALL 'MQCLOSE' USING WS-HCONN-ADDR-AREA WS-HOBJ-ADDR-AREA-REPLY
WS-Q-NAME-AREA	WS-Q-OPEN-OPTIONS
WS-MSG-DESCRIPTOR	WS-CCODE-ADDR-AREA
WS-PUT-OPTIONS	WS-RCODE-ADDR-AREA.
WS-BUFFER-L-AREA WS-BUFFER-AREA	* IF WS-CCODE-VALUE NOT EQUAL ZERO
WS-CCODE-ADDR-AREA	THEN
WS-RCODE-ADDR-AREA	GO TO 9900-ERR-DISPLAY.
* IF HS CCORE VALUE NOT FOUND 7FDO	
IF WS-CCODE-VALUE NOT EQUAL ZERO THEN	*MQDISC FROM QM
GO TO 9900-ERR-DISPLAY	MOVE 'DISCONN' TO WS-FUNCTION.
END-IF	MOVE MQCC-OK TO WS-CCODE-VALUE.
*SYNPOINT PUT SO ECHO CAN GET IT	MOVE MQRC-NONE TO WS-RCODE-VALUE. CALL 'MQDISC' USING
EXEC CICS SYNCPOINT	WS-HCONN-ADDR-AREA
END-EXEC	WS-CCODE-ADDR-AREA
*MQGET TO QUEUE TO QM	WS-RCODE-ADDR-AREA. *
MOVE 'GET' TO WS-FUNCTION	IF WS-CCODE-VALUE NOT EQUAL ZERO
MOVE MQMT-REQUEST TO MQMD-MSGTYPE	THEN
MOVE LOW-VALUES TO MQMD-MSGID	GO TO 9900-ERR-DISPLAY.
MQMD-CORRELID MOVE SPACES TO MQMD-REPLYTOQMGR	*
	6000-EXIT.
MOVE SPACES TO MQMD-REPLYTOQ	EXIT.
MOVE MQCC-OK TO WS-CCODE-VALUE	EJECT **
MOVE MQRC-NONE TO WS-CCODE-VALUE	* INQ function added.
MOVE 500 TO WS-BUFFER-LENGTH	6500-INQ-MESSAGES.
MOVE MQGMO-ACCEPT-TRUNCATED-MSG	*
TO MQGMO-OPTIONS ADD MQGMO-WAIT	* PURPOSE: CONNECT , OPEN * INO
TO MQGMO-OPTIONS	* CLOSE, DISCONNECT
	*
MOVE LOW-VALUES TO MQMD-MSGID MQMD-CORRELID	* *MQCONNECT TO QM
*WAIT 30 SECONDS (IE, 30,000 MILL-SECONDS)	MOVE 'CONNECT' TO WS-FUNCTION.
MOVE +30000 TO MQGMO-WAITINTERVAL	MOVE SPACES TO WS-QM-NAME-CONNECT.
* CALL IMOCET! LISTING HIS LICONN ADDD ADDA	MOVE MQCC-OK TO WS-CCODE-VALUE.
CALL 'MQGET' USING WS-HCONN-ADDR-AREA WS-HOBJ-ADDR-AREA-REPLY	MOVE MQRC-NONE TO WS-RCODE-VALUE. SET WS-HCONN-VALUE TO NULL.
WS-MSG-DESCRIPTOR	CALL 'MQCONN' USING WS-QM-NAME-AREA
WS-GET-OPTIONS	WS-HCONN-ADDR-AREA
WS-BUFFER-L-AREA WS-BUFFER-AREA	WS-CCODE-ADDR-AREA WS-RCODE-ADDR-AREA.
WS-DATA-L-AREA	**************************************
WS-CCODE-ADDR-AREA	IF WS-CCODE-VALUE NOT EQUAL ZERO
WS-RCODE-ADDR-AREA *	THEN GO TO 9900-ERR-DISPLAY.
IF (WS-CCODE-VALUE NOT EQUAL ZERO)	40 10 3300-FW-DI31 FVI.

```
WS-CCODE-ADDR-AREA
*--MQOPEN QUEUE TO QM
                                                                                                       WS-RCODE-ADDR-AREA.
      MOVE 'OPEN'
                     TO WS-FUNCTION.
      MOVE MQOO-INQUIRE
                          T0
                                WS-Q-OPEN-OPTIONS-VALUE.
                                                                                 IF WS-CCODE-VALUE NOT EQUAL ZERO
      MOVE SPACES
                           T0
                                MQOD-OBJECTQMGRNAME.
      MOVE WS-DATA-QUEUE TO
                                MQOD-OBJECTNAME.
                                                                                           GO TO 9900-ERR-DISPLAY.
      MOVE MQCC-OK
                           T0
                                WS-CCODE-VALUE.
      MOVE MORC-NONE
                           T0
                                WS-RCODE-VALUE.
      SET WS-HOBJ-VALUE
                                NULL.
                          T0
                                                                            6500-FXIT.
      CALL 'MQOPEN' USING WS-HCONN-ADDR-AREA
                           WS-Q-NAME-AREA
                           WS-Q-OPEN-OPTIONS
                                                                            7000-SEND-TOTALS.
                           WS-HOBJ-ADDR-AREA
                           WS-CCODE-ADDR-AREA
                                                                           *--GET DURACTION TIME
                           WS-RCODE-ADDR-AREA.
                                                                                EXEC CICS ASKTIME
                                                                                          ABSTIME(WS-ABSTIME2)
      IF WS-CCODE-VALUE NOT EQUAL ZERO
                GO TO 9900-ERR-DISPLAY.
                                                                                SUBTRACT WS-ABSTIME FROM WS-ABSTIME2.
                                                                                EXEC CICS FORMATTIME
                                                                                          ABSTIME (WS-ABSTIME2)
*--SETUP INQ PARMS
      MOVE MQCA-Q-DESC TO MQI-SELECTOR-ENTRY (1).
                                                                                          TIME (WS-DURATION-SECS)
      MOVE MQCA-Q-DLSC TO MQI-SELECTOR-ENTRY (2).
MOVE MQCA-Q-NAME TO MQI-SELECTOR-ENTRY (2).
MOVE MQIA-INHIBIT-PUT TO MQI-SELECTOR-ENTRY (3).
                                                                                          TIMESEP(':')
                                                                                     END-EXEC.
      MOVE MQIA-Q-TYPE TO MQI-SELECTOR-ENTRY (4).
      MOVE MQIA-MAX-MSG-LENGTH TO MQI-SELECTOR-ENTRY (5).
MOVE +5 TO WS-SELECTOR-COUNT.
                                                                                MOVE WS-COUNT
                                                                                                              WS-OK-MESSAGES.
      MOVE LENGTH OF WS-CHAR-ATTR TO
                                                                                MOVE WS-DURATION-SECS TO
                                                                                                              WS-OK-TIME.
                             WS-CHAR-ATTR-LENGTH
                                                                                MOVE WS-DATA-QUEUE
                                                                                                        T0
                                                                                                              WS-OK-QUEUE.
                                                                                IF WS-PUT-WITH-REPLY
*--MQPUT TO QUEUE TO QM
                                                                                 THEN
                           WS-FUNCTION.
      MOVE 'INO'
                      TO
                                                                                    MOVE WS-REPLY-0
                                                                                                             TO WS-OK-OUFUE-REPLY
      MOVE MQCC-OK
                                                                                    MOVE WS-OK-STATS-LINE-2 TO WS-OK-MSG-2.
                     T0
                           WS-CCODE-VALUE.
      MOVE MORC-NONE TO
                           WS-RCODE-VALUE.
      CALL 'MQINQ'
                    USING
                               WS-HCONN-ADDR-AREA
                                                                           *-- -- MOVE REST
                               WS-HOBJ-ADDR-AREA
                                                                                MOVE WS-OK-STATS-LINE-1 TO WS-OK-MSG-1.
                               WS-SELECTOR-COUNT
                                                                                MOVE WS-OK-STATS-LINE-3 TO WS-OK-MSG-3.
                               MQI-SELECTOR
                                                                                MOVE WS-OK-STATS-LINE-4 TO WS-OK-MSG-4.
                               MQI-IN-ATTR-COUNT
                                                                           *-- -- CHECK IF ANY ERRORS
                                                                                IF WS-END-OF-MESSAGES
                               MQI-IN-ATTR
                               MQI-CHAR-ATTR-LENGTH
                                                                                 THEN
                               MOI-CHAR-ATTR
                                                                                        MOVE 'NO MORE MESSAGES'
                                                                                                                    TO WS-OK-MSG-5.
                               WS-CCODE-ADDR-AREA
                               WS-RCODE-ADDR-AREA.
                                                                                IF WS-TRUNCATED-MESSAGES
                                                                                 THEN
      IF WS-CCODE-VALUE NOT EQUAL ZERO
                                                                                        MOVE 'TRUNCATED MESSAGES' TO WS-OK-MSG-6.
              GO TO 9900-ERR-DISPLAY
                                                                                IF WS-ERR-MSG
         STRING 'NAME: ' WS-A-Q-N DELIMITED BY SIZE
                                                                                   EXEC CICS SEND
           INTO WS-OK-MSG-7
                                                                                             FROM
                                                                                                    (WS-ALL-MSG)
         END-STRING
                                                                                              LENGTH (LENGTH OF WS-ALL-MSG)
         STRING 'DESC: ' WS-A-DESC DELIMITED BY SIZE
                                                                                             ERASE
           INTO WS-OK-MSG-8
                                                                                   END-EXEC
         END-STRING
                                                                                 ELSE
         MOVE MQI-IN-ATTR-ENTRY(1) TO WS-I-INHIBIT MOVE MQI-IN-ATTR-ENTRY(2) TO WS-I-TYPE
                                                                                   EXEC CICS SEND
                                                                                             FROM
                                                                                                     (WS-OK-MSG)
         MOVE MQI-IN-ATTR-ENTRY(3) TO WS-I-MAXL
                                                                                              LENGTH (LENGTH OF WS-OK-MSG)
         MOVE WS-INQ-DETS TO WS-OK-MSG-9
                                                                                             ERASE
                                                                                   END-EXEC.
      END-IF
*--MQCLOSE QUEUE TO QM
                           WS-FUNCTION.
            'CLOSE'
      MOVE
                     T0
      MOVE ZERO
                           WS-Q-OPEN-OPTIONS-VALUE.
                                                                           8000-GFT-TIME-STAMP.
                      TO
                           WS-CCODE-VALUE.
      MOVE MOCC-OK
                      TO
      MOVE MORC-NONE TO
                           WS-RCODE-VALUE.
                                                                                EXEC CICS ASKTIME
      CALL 'MQCLOSE' USING WS-HCONN-ADDR-AREA
                                                                                           ABSTIME (WS-ABSTIME)
                            WS-HOBJ-ADDR-AREA
                                                                                       END-EXEC.
                            WS-Q-OPEN-OPTIONS
                                                                                EXEC CICS FORMATTIME
                            WS-CCODE-ADDR-AREA
                            WS-RCODE-ADDR-AREA.
                                                                                           ABSTIME (WS-ABSTIME)
                                                                                           YYMMDD (WS-DATE-YYMMDD)
      IF WS-CCODE-VALUE NOT EQUAL ZERO
                                                                                       END-EXEC.
        THEN
                GO TO 9900-ERR-DISPLAY.
                                                                                MOVE EIBTIME TO WS-TIME-9.
*--MQDISC FROM QM
MOVE 'DISCONN' TO
                           WS-FUNCTION.
                                                                                MOVE WS-DATE-YYMMDD TO WS-TIMESTAMP-DATE.
      MOVE MQCC-OK TO
                           WS-CCODE-VALUE.
                                                                                MOVE WS-TIME-HHMMSS TO WS-TIMESTAMP-TIME.
      MOVE MQRC-NONE TO
                           WS-RCODE-VALUE.
      CALL 'MQDISC' USING
```

WS-HCONN-ADDR-AREA

Sample program TTPTST3.Z

This program is a test facility for putting and getting messages, by starting the sample transaction TST2 (program ID TTPTST2). It can be invoked:

- By passing data, using a CICS "START" command.
- By the terminal input "TST3", which produces the screen requesting more input shown in Figure 46.

```
07/10/2000
                                                                  MQBDTS
                   IBM MQSeries for VSE/ESA Version 2.1.1
15:50:37
                   Test System Programs 3 - STARTS
                                                                  CIC1
                                                                  A001
                  Async TASK Information
       Number of tasks....:
                  Message Processing Information
       Number of messages.:
       Function....:
                                   P=PUT, or G=GET
       PUT QUEUE name....:
       PUT message size...:
       PUT message ....:
                            Y=Yes, N=No
       PUT TimeStamp....:
ENTER START VALUES.
                               PF3 = Quit
   ENTER = Process
```

Figure 46. Test System Programs 3 - start

On this screen the fields are:

Number of tasks The number of asynchronous tasks (TST2 transactions). Number of messages The number of messages to be sent and received. **Function** Specify "P" to put message, "G" to get message. PUT queue name The queue name to be PUT or GET. PUT message size For the PUT function only, to specify the size of the message. If the PUT timestamp option is selected, the message is 16 characters larger than the PUT message size. **PUT** message The content of the message. **PUT TimeStamp** For the PUT function only, to put a time stamp in the message in the format YYMMDDHHMMSS. If you specify this option, the actual message size is 16 characters larger than the size specified in the PUT message size.

IDENTIFICATION DIVISION. PROGRAM-ID. TTPTST3.	05 WS-NUM4	PIC 9(4) VALUE ZERO.
DATE-COMPILED.	05 WS-APPLID	PIC X(8) VALUE SPACES.
*	05 WS-SYSID 05 WS-STARTCD	PIC X(4) VALUE SPACES. PIC XX VALUE SPACES.
SUMMARY CHANGES: TRACE POINT CODE: 109	88 WS-STARTED	VALUE 'SD'.
CHANGE DATE PGM COMMENT	05 WS-ABSTIME 05 WS-DATE-CCYYMMDD.	PIC S9(15) COMP-3.
	10 WS-DATE-CC 10 WS-DATE-YYMMDD.	PIC 99 VALUE ZERO.
*	12 WS-DATE-YY 12 WS-DATE-MM	
* TFST PROGRAMS TO START ASYNC TASKS *	12 WS-DATE-DD	PIC 99 VALUE ZERO.
*	12 FILLER	PIC XX VALUE ZERO.
IBM MQI SYSTEM *	05 WS-UNPACK-TIME-X REDE	
PURPOSE: START ASYNC TASK DEFINITION *	10 FILLER 10 WS-TIME-HHMMSS.	. 10 X(01).
*	12 WS-TIME-HH 12 WS-TIME-MM	PIC X(02). PIC X(02).
COPYBOOKS: TTMTST3 - COBOL MAP SYMBOLIC * MQIMTP - MASTER TERMINAL COMMAREA * TTITST2 - TTPTST2 COMMAREA FOR STARTS * MQIERRWS - ERROR VALUES * MQIERRCD - ERROR CODE * TTETST3 - ERROR MESSAGES * MQIENV - ENVIRONMENT * DFHAID - 3270 AID DEFINITION * DFHBMSCA - 3270 BMS CONTROL CHARACTERS *	12 WS-TIME-SS 05 WS-FORMATTED-TIME.	PIC X(02).
TTITST2 - TTPTST2 COMMAREA FOR STARTS *	10 WS-FORMAT-TIME-HH	. ,
MQIERRWS - ERROR VALUES *	10 FILLER 10 WS-FORMAT-TIME-MM	TIC A(OI) VALUE
MQIERRCD - ERROR CODE * TTETST3 - ERROR MESSAGES *	10 WS-FORMAT-TIME-MIN 10 FILLER	PIC X(02) VALUE SPACES. PIC X(01) VALUE ':'.
MQIENV - ENVIRONMENT *	10 WS-FORMAT-TIME-SS	
DFHAID - 3270 AID DEFINITION * DFHBMSCA - 3270 BMS CONTROL CHARACTERS *	05 WS-FORMATTED-DATE. 10 WS-FORMAT-DATE-MM	PIC X(02) VALUE SPACES.
* *	10 WS-FORMAT-DATE-MIN	
TRANSACTION: TST3 - MASTER TERMINAL (UPDATE) *	10 WS-FORMAT-DATE-DD	
MAPSET: TTMTST3 *	10 FILLER 10 WS-FORMAT-DATE-CO	TIO MOI) THEOL / .
MAPS: MAIN - MAIN *	10 WS-FORMAT-DATE-YY	
*	05 WS-TRAN-ID	PIC X(4) VALUE SPACES.
SUMMARY CHANGES: * *	05 WS-EDIT-ERR-FLAG 88 WS-EDIT-ERR	PIC X(1) VALUE 'N'. VALUE 'Y'.
EJECT	05 WS-RECORD-FLAG	PIC X VALUE SPACES.
*	88 WS-RECORD-FOUND	
NVIRONMENT DIVISION. NATA DIVISION. ORKING-STORAGE SECTION.	88 WS-RECORD-NOT-FOUND 05 WS-ERROR-MESSAGE	PIC X(79) VALUE SPACES.
COPY COPYRWS.	05 WS-ERR-COUNT 05 WS-ERR-MAX	PIC S9(4) COMP VALUE ZEROS. PIC S9(4) COMP VALUE +20.
* COPYRIGHT WORKING STORAGE FOR COBOL MODULES *	05 WS-ERR-MESSAGE VALUE 10 WS-ERR-MSG	
**************************************	*	
05 FILLER PIC X(72) VALUE	EJECT	
'Licensed Materials - Property of IBM'. 05 FILLER PIC X(72) VALUE SPACES.	COPY DFHAID.	
05 FILLER PIC X(72) VALUE	EJECT	
'5686-A06 '. 05 FILLER PIC X(72) VALUE SPACES.	*COPY DFHBMSCA.	
05 FILLER PIC X(72) VALUE '(C) Copyright IBM Corp. 1998 All Rights Reserve	EJECT	
'd'. 05 FILLER PIC X(72) VALUE SPACES.	* * BMS MAP	
05 FILLER PIC X(72) VALUE 'US Government Users Restricted Rights - Use, duplication or		
05 FILLER PIC X(72) VALUE		
'disclosure restricted by GSA ADP Schedule Contract with IBM	*	
' Corp.'.	01 WS-TST2-COMMAREA. * COPY TTITST2.	
lebugging eyecatcher information for start of WORKING-STORAGE.	* - BEGIN - *** COPYBOOK	: TTITST2 *** - BEGIN
11 WS-RWS-PROGRAM-NAME1 PIC X(8). 11 FILLER PIC X(16) VALUE	* 3/4/93 REV:	
' Version V2.1.0'.		
1 WS-RWS-WHEN-COMPILED PIC X(21). 1 FILLER PIC X(7) VALUE '======'.	* MQPINIT1 COMMAREA *	
	05 TST2-PASSED-INFO.	
*		PIC X(4) VALUE 'PUT'.
	10 TST2-FUNCTION	
1 WS-VALUES.	88 TST2-FUNCT-PUT	VALUE 'PUT'.
01 WS-VALUES. 05 WS-CONFIGURATION-ADDRESS USAGE IS POINTER VALUE NULL. 05 WS-REC-SIZE PIC S9(4) COMP VALUE ZERO.		

```
10 TST2-PUT-OUEUE-NAME
                                   PIC X(48) VALUE SPACES.
                                                                               10 FNV-MT-MASTER-PROGRAM
                                                                                                          PIC X(8) VALUE 'MQPMTP'.
                                                                                                               X(8) VALUE 'MQPMCFG'.
        10 TST2-PUT-MSG-SIZE
                                   PIC S9(4) COMP VALUE ZERO.
                                                                                10 ENV-MT-CONFIG-PROGRAM
                                                                                                          PIC
        10 TST2-PUT-MSG
                                   PIC X(48) VALUE SPACES.
                                                                                10 ENV-MT-MONITOR-PROGRAM
                                                                                                          PIC X(8) VALUE 'MQPMMON'.
        10 TST2-PUT-MSG-TIMESTAMP PIC X
                                             VALUE SPACES.
                                                                                10 ENV-MT-OPER-PROGRAM
                                                                                                               X(8) VALUE 'MQPMOPR'.
                                                                                                           PIC
                                                                                                               X(8) VALUE 'MQPDISP'.
         88 TST2-PUT-MSG-W-TIMESTAMP
                                               VALUE 'Y'.
                                                                                10 ENV-MT-DISP-PROGRAM
                                                                                                           PIC
                                                                                10 ENV-MT-OUEUE-PROGRAM
                                                                                                           PIC
                                                                                                               X(8) VALUE 'MQPMQUE'.
                                                                               10 ENV-MT-QUEUEI-PROGRAM
                                                                                                           PTC
                                                                                                               X(8) VALUE 'MQPMQUE'.
* - END - *** COPYBOOK: TTITST2 *** - END - *
                                                                                                               X(8) VALUE 'MQPMCOM'.
                                                                                10 ENV-MT-COM-PROGRAM
                                                                                                           PIC
                                                                                                               X(8) VALUE 'MOPMCOM'.
               ._____*
                                                                               10 FNV-MT-COMI-PROGRAM
                                                                                                           PTC
                                                                                                               X(8) VALUE 'MQPMSYS'.
                                                                                10 ENV-MT-SYS-PROGRAM
                                                                                                           PIC
                                                                                                               X(8) VALUE 'MQPMSYS'.
10 ENV-MT-SYSI-PROGRAM
                                                                                                          PIC
* ENVIRNOMENT VALUES
                                                                                10 ENV-MT-MONQ-PROGRAM
                                                                                                          PIC X(8) VALUE 'MQPMMOQ'.
                                                                                10 ENV-MT-MONC-PROGRAM
                                                                                                          PIC
                                                                                                               X(8) VALUE 'MQPMMOC'.
01 FILLER.
                                                                                10 ENV-MT-SS-PROGRAM
                                                                                                          PIC X(8) VALUE 'MQPMSS'.

    COPY MQICENV.

                                                                                10 ENV-MT-SC-PROGRAM
                                                                                                          PIC
                                                                                                               X(8) VALUE 'MQPMSC'
                                                                                10 ENV-MT-SI-PROGRAM
                                                                                                           PIC X(8) VALUE 'MQPMSI'.
* - BEGIN - *** COPYBOOK: MQICENV ***
                                                                                10 ENV-MT-SR-PROGRAM
                                                                                                           PIC
                                                                                                               X(8) VALUE 'MQPMMSN'.
* ENVIRONMENT VALUE - SYSTEM (ENV)
                                                                                                               X(8) VALUE 'MQPMDEL'.
                                                                                10 ENV-MT-SD-PROGRAM
                                                                                                           PIC
                                                                                10 ENV-MT-CMD-PROGRAM
                                                                                                           PIC X(8) VALUE 'MQPCMD'.
                                                                                10 FILLER
                                                                                                               X(8) VALUE SPACES.
                                                                                                           PIC
*----*
                                                                                                           PIC X(8) VALUE SPACES.
                                                                                10 FILLER
    02 FNV-DEFINITION.
    03 ENV-DATA-FOR-SYSTEM.
                                                                             05 ENV-INTERNAL-ITEMS-PROGRAMS.
       05 ENV-PRODUCT-INSTALLED
                                     PIC X(4) VALUE 'MQI '.
                                                                                10 ENV-II-LINK-ERROR
                                                                                                          PIC X(8) VALUE 'MQPERR '.
                                                                                                           PIC X(8) VALUE 'MQPEIB1 '.
         88 ENV-PRODUCT-MQM
                                    VALUE 'MQM '.
                                                                                10 ENV-II-LINK-EIB1
                                                                                                               X(8) VALUE 'MQPAIPO '.
                                                                                10 ENV-II-LINK-AIPO
                                                                                                           PIC
                                     PIC X(4).
                                                                                10 ENV-II-LINK-AIP1
                                                                                                               X(8) VALUE 'MQPAIP1 '.
       05 ENV-PRODUCT-RUNTIME
                                    VALUE 'MQM '.
                                                                                                               X(8) VALUE 'MQPAIP2 '.
         88 ENV-PRODUCT-RT-MQM
                                                                                10 ENV-II-LINK-AIP2
                                                                                                          PIC
       05 ENV-LANG-INFO.
                                                                                10 ENV-II-LINK-ECHO
                                                                                                               X(8) VALUE 'MOPECHO '.
                                                                                                           PIC
          10 ENV-LANGUAGE-FILE-CODE PIC 99 VALUE 01.
                                                                                                               X(8) VALUE 'MOPFINDO'.
                                                                                10 ENV-II-LINK-FINDO
                                                                                                          PIC
                                                                                                          PIC X(8) VALUE 'MQPQUE1'.
          10 FNV-I ANGUAGE
                                     PIC X(24)
                                                                                10 FNV-TT-LTNK-OUF1
                                                                                10 ENV-II-LINK-QUE2
                                    VALUE 'FNGLISH'.
                                                                                                               X(8) VALUE 'MQPQUE2
                                                                                                          PIC X(8) VALUE 'MQPINIT1'.
       05 FNV-DATE-FORMAT
                                     PIC 99 VALUE 01.
                                                                                10 ENV-II-LINK-INIT1
         88 ENV-DATE-MMDDYY
                                             VALUE 01.
                                                                                10 ENV-II-LINK-INIT2
                                                                                                          PIC
                                                                                                               X(8) VALUE 'MQPINIT2'.
         88 ENV-DATE-YYMMDD
                                             VALUE 02.
                                                                                10 ENV-II-LINK-SSQ
                                                                                                          PIC X(8) VALUE 'MQPSSQ '.
         88 ENV-DATE-YYDDMM
                                             VALUE 03.
                                                                                10 ENV-II-LINK-SCHK
                                                                                                          PIC
                                                                                                               X(8) VALUE 'MQPSCHK '.
         88 ENV-DATE-YYDDD
                                                                                                               X(8) VALUE 'MQPSREC '.
                                             VALUE 04.
                                                                                10 ENV-II-LINK-SREC
                                                                                                           PIC
                                                                                10 ENV-II-LINK-QRECOVERY
         88 ENV-DATE-DDMMYY
                                             VALUE 05.
                                                                                                          PIC
                                                                                                               X(8) VALUE 'MQPQREC '.
                                                                                10 ENV-II-LINK-SENDER
                                                                                                           PIC X(8) VALUE 'MQPSEND '.
                                                                                10 ENV-II-LINK-RECIEVER
                                                                                                           PIC
                                                                                                               X(8) VALUE 'MOPRECV '.
                                                                                10 ENV-II-LINK-COM-CHECKP
                                                                                                               X(8) VALUE 'MQPCCKPT'.
    03 FNV-DATA-FOR-TRAN.
                                                                                                          PIC
                                                                                10 ENV-II-LINK-OUE-DELETE
                                                                                                          PIC X(8) VALUE 'MQPQDEL'.
                                                                                                               X(8) VALUE 'MQPSMAP'.
                                                                                10 ENV-II-LINK-SET-MAP
       05 ENV-MASTER-TERMINAL-TRAN.
                                                                                                           PIC
                                                                                                          PIC X(8) VALUE 'MQPVSAM'.
          10 ENV-MT-MASTER-TASK-ID
                                     PIC X(4) VALUE 'MQMT'.
                                                                                10 ENV-II-LINK-MQPVSAM
          10 ENV-MT-CONFIG-TASK-ID
                                     PIC
                                         X(4) VALUE 'MQMC'.
                                                                     *-- This module is no longer used. As a dirty fix the area has
          10 ENV-MT-MONITOR-TASK-ID
                                     PIC X(4) VALUE
                                                     'MQMM'.
                                                                     *-- been reused to hold the code page information.
                                     PIC X(4) VALUE
          10 ENV-MT-OPER-TASK-ID
                                                     'MQMO'.
                                                                                10 ENV-II-LINK-LU21
                                                                                                          PIC X(8) VALUE 'MQPLU21'.
          10 ENV-MT-DISP-TASK-ID
                                                                                                           PIC S9(4) COMP.
                                     PIC X(4) VALUE
                                                     'MOBO'.
                                                                                10 ENV-CODE-PAGE
          10 ENV-MT-QUEUE-TASK-ID
                                     PIC X(4) VALUE
                                                     'MOMO'.
                                                                                10 ENV-TCPIP-PORT-NUMBER
                                                                                                          PIC 9(8) COMP.
          10 ENV-MT-QUEUEI-TASK-ID
                                     PIC
                                         X(4) VALUE
                                                     'MODO'.
                                                                                10 FILLER
                                                                                                          PIC XX.
          10 ENV-MT-COM-TASK-ID
                                     PIC X(4) VALUE
                                                     'MQMH'.
          10 ENV-MT-COMI-TASK-ID
                                     PIC
                                         X(4) VALUE
                                                     'MODH'.
                                                                                10 ENV-II-LINK-REPORT
                                                                                                           PIC X(8) VALUE 'MOPRPRT'.
                                                                                                          PIC X(8) VALUE 'MOPCMD'.
                                                                                10 ENV-II-LINK-MOPCMD
          10 ENV-MT-SYS-TASK-ID
                                     PIC X(4) VALUE
                                                     'MOMS'.
                                                                                                          PIC X(8) VALUE 'MQPEXT1'.
          10 ENV-MT-SYSI-TASK-ID
                                     PIC
                                         X(4) VALUE
                                                     'MQDS'.
                                                                                10 ENV-II-LINK-MQPCLNT
          10 ENV-MT-MONQ-TASK-ID
                                     PIC X(4) VALUE
                                                     'MQQM'.
          10 ENV-MT-MONC-TASK-ID
                                     PIC X(4) VALUE
                                                     'MQCM'.
                                                                          03 ENV-DATA-FOR-MAPS.
          10 ENV-MT-SS-TASK-ID
                                     PIC X(4) VALUE
                                                     'MQMA'.
          10 ENV-MT-SC-TASK-ID
                                     PIC X(4) VALUE
                                                     'MQMB'.
                                                                             05 ENV-MASTER-TERMINAL-MAPS.
          10 ENV-MT-SI-TASK-ID
                                     PIC X(4) VALUE
                                                     'MOMI'.
                                                                                10 ENV-MT-MASTER-MAPSCREEN PIC X(8) VALUE 'MQMMTP'.
          10 ENV-MT-SR-TASK-ID
                                     PIC X(4) VALUE
                                                     'MQMR'.
                                                                                10 ENV-MT-CONFIG-MAPSCREEN PIC
                                                                                                               X(8) VALUE 'MQMMCFG'.
          10 ENV-MT-SD-TASK-ID
                                     PIC X(4) VALUE
                                                     'MQMD'.
                                                                                10 ENV-MT-MONITOR-MAPSCREEN PIC
                                                                                                               X(8) VALUE 'MQMMMON'.
                                     PIC X(4) VALUE SPACES.
                                                                                10 ENV-MT-OPER-MAPSCREEN
                                                                                                               X(8) VALUE 'MOMMOPR'.
          10 FILLER
                                                                                                          PIC
                                                                                10 ENV-MT-DISP-MAPSCREEN
                                                                                                               X(8) VALUE 'MQMDISP'.
          10 FILLER
                                     PIC X(4) VALUE SPACES.
                                                                                                           PIC
                                     PIC X(4) VALUE SPACES.
                                                                                                               X(8) VALUE 'MOMMOUE'.
          10 FILLER
                                                                                10 FNV-MT-OUFUE-MAPSCREEN
                                                                                                          PIC
                                                                                                               X(8) VALUE 'MQMMQUE'.
                                                                                10 ENV-MT-OUEUEI-MAPSCREEN
                                                                                                          PIC
       05 ENV-INTERNAL-ITEMS-TRAN.
                                                                                10 ENV-MT-COM-MAPSCREEN
                                                                                                           PTC
                                                                                                               X(8) VALUE 'MQMMCOM'.
          10 ENV-II-MONITOR
                                     PIC X(4) VALUE 'MQSM'.
                                                                                10 ENV-MT-COMI-MAPSCREEN
                                                                                                           PIC
                                                                                                               X(8) VALUE 'MQMMCOM'.
          10 ENV-II-M-RECOVERY
                                     PIC X(4) VALUE 'MQSR'.
                                                                                10 ENV-MT-SYS-MAPSCREEN
                                                                                                           PIC
                                                                                                               X(8) VALUE 'MQMMSYS'.
          10 ENV-II-Q-RECOVERY
                                     PIC X(4) VALUE
                                                     'MQSQ'.
                                                                                10 ENV-MT-SYSI-MAPSCREEN
                                                                                                               X(8) VALUE 'MQMMSYS'.
                                                                                                           PIC
          10 ENV-II-START-STOP
                                     PIC X(4) VALUE
                                                     'MOSS'.
                                                                                10 ENV-MT-MONQ-MAPSCREEN
                                                                                                           PIC
                                                                                                               X(8) VALUE 'MQMMMOQ'.
          10 ENV-II-TRAN-AIP2
                                     PIC X(4) VALUE
                                                     'MQ02'.
                                                                                10 ENV-MT-MONC-MAPSCREEN
                                                                                                           PIC
                                                                                                               X(8) VALUE 'MQMMMOC'.
                                                     'MQCP'.
          10 ENV-II-TRAN-COM-CHECKP
                                     PIC X(4) VALUE
                                                                                10 ENV-MT-SS-MAPSCREEN
                                                                                                           PIC
                                                                                                               X(8) VALUE 'MOMMSS'.
          10 ENV-II-TRAN-QUE-DELETE
                                                                                                               X(8) VALUE 'MQMMSC'.
                                     PIC X(4) VALUE
                                                     'MOOD'.
                                                                                10 ENV-MT-SC-MAPSCREEN
                                                                                                           PIC
          10 ENV-II-TRAN-OUE-DEL-ALL
                                     PIC X(4) VALUE
                                                     'MOOA'.
                                                                               10 ENV-MT-SI-MAPSCREEN
                                                                                                          PIC
                                                                                                               X(8) VALUE 'MOMMSI'.
          10 ENV-II-TRAN-REORG-QUE
                                                                                                               X(8) VALUE 'MQMMMSN'.
                                     PIC X(4) VALUE 'MQRG'.
                                                                                10 FNV-MT-SR-MAPSCRFFN
                                                                                                          PTC
                                                                                                               X(8) VALUE 'MQMMDEL'.
          10 ENV-II-TRAN-TCPIP
                                     PIC
                                         X(4) VALUE 'MQTL'.
                                                                                10 ENV-MT-SD-MAPSCREEN
                                                                                                          PIC
                                                                                                               X(8) VALUE SPACES.
          10 FILLER
                                     PIC
                                         X(4) VALUE SPACES.
                                                                                10 FILLER
                                                                                                          PIC
                                                                                10 FILLER
                                                                                                          PIC
                                                                                                               X(8) VALUE SPACES.
                                                                                10 FILLER
                                                                                                          PIC X(8) VALUE SPACES.
```

03 ENV-DATA-FOR-PROGRAMS.

⁰⁵ ENV-MASTER-TERMINAL-PROGRAMS.

```
PIC X.
VALUE 'Y', 'B'.
                                                                            10 FINDQ-ERROR-TO-CSMT-FLAG
    03 ENV-DATA-FOR-CONSTANTS.
                                                                             88 FINDQ-ERROR-TO-CSMT
       05 ENV-CONFIG-DDNAME
                                   PIC X(8) VALUE 'MQFCNFG'.
                                                                             88 FINDQ-ERROR-TO-BOTH
                                                                                                       VALUE 'B'.
       05 ENV-SYSTEM-NUMBER
                                   PIC 9(4) VALUE 1.
       05 ENV-MASTER-TERMINAL-CONS.
                                                                           10 FILLER
                                   PIC X(40) VALUE
          10 ENV-MT-TITLE
          IBM MQSeries for VSE/ESA Version 2 '.
                                                                 *-- -- QUEUE RETURN (ONLY RETURNED IF QUEUE REQUESTED)
                                                                          05 FINDQ-QUEUE-CODE PIC X VALUE SPACES.
       05 ENV-INTERNAL-ITEMS-CONS.
                                                                                                          VALUE 'Y'.
                                                                             88 FINDO-OUFUE-OK
                                   PIC X(4) VALUE 'MQER'.
PIC X(4) VALUE 'CSMT'.
                                                                             88 FINDQ-QUEUE-NOT-FOUND
                                                                                                          VALUE SPACES.
          10 ENV-II-ERROR-TD
          10 ENV-II-ERROR-CSMT
                                   PIC X(8) VALUE 'MQTAQM'.
          10 ENV-II-SYSTEM-ANCHOR
                                                                          05 FILLER
                                                                                                   PIC XXX VALUE SPACES.
          10 ENV-II-SYSTEM-PREFIX
                                   PIC X(4) VALUE 'MQI '.
          10 ENV-II-DUMPCODE
                                   PIC X(4) VALUE 'MQ??'.
                                                                 *-- -- --ACTUAL MQI RETURN CODE
          10 ENV-II-ENQ-INIT1
                                   PIC X(8) VALUE 'MQPINIT1'.
                                                                          05 FINDQ-QUEUE-ERROR-CODE PIC S9(8) COMP VALUE ZERO.
                                   PIC X(8) VALUE 'MQTENV '.
          10 ENV-II-SYSTEM-ENVIR
          10 ENV-IT-UN-INIT-MSG
                                                                  *-- -- QUEUE INFO (NOT RETURNED IF QUEUE NOT-FOUND)
                                   PIC X(80) VALUE
     'MQI900000: MQSERIES VSE ENVIRONMENT NOT INITIALIZED.'.
                                                                          05 FINDQ-RESOLVED-QM-QUEUE-NAME.
                                                                                                   PIC X(48) VALUE SPACES.
PIC X(48) VALUE SPACES.
          10 FILLER
                                   PIC X(80) VALUE SPACES.
                                                                           10 FINDQ-R-QM-NAME
                                                                           10 FINDQ-R-QUEUE-NAME
*-----*
* - END - *** COPYBOOK: MQICENV *** - END - *
                                                                          05 FINDQ-RESOLVED-LOCAL-NAME
                                                                                                   PIC X(48) VALUE SPACES.
*-----*
                                                                          05 FINDQ-QUEUE-DRQ-ITEM
                                                                                                   PIC S9(4) COMP VALUE ZERO.
                                                                          05 FILLER
                                                                                                   PIC XX VALUE SPACES.
* FINDO COMMAREA
                                                                  *-- -- -- STATUS FROM DRQ
                                                                          05 FINDQ-RESOLVE-STATUS.
01 WS-FINDO.
* COPY MQIFINDQ.
                                                                           10 FINDQ-R-INBOUND-STAT PIC XX
                                                                                                              VALUE SPACES.
                                                                            10 FINDQ-R-OUTBOUND-STAT PIC XX
                                                                                                              VALUE SPACES.
*-----*
* - BEGIN - *** COPYBOOK: MQIFINDQ *** - BEGIN - *
                                                                  *-- -- -- ORIGINAL QUEUE VALUES
*-----*
* 9/ 1/93 REV:
                                                                          05 FINDO-OUEUE-DATA.
                                                                            10 FINDQ-ADDED-DATA.
* FIND QUEUE CALL PARAMETERS.
                                                                                                           PIC X(6).
                                                                              15 FINDQ-ADDED-TIME
*-----*
                                                                               15 FILLER
                                                                                                           PIC XX.
    02 FINDQ-CALL-PARAMETERS.
                                                                              15 FINDQ-ADDED-DATE
                                                                                                           PIC X(8).
                                                                              15 FINDQ-ADDED-TERMID
                                                                                                           PIC X(8).
                                                                               15 FINDQ-ADDED-USERID
*--PASSED INFO...
                                                                                                           PIC X(3).
    03 FINDQ-PASSED-PARAMETERS.
                                                                              15 FILLER
                                                                                                           PIC X.
           FINUQ-CALL-TYPE PIC X VALUE SPACES.
88 FINOQ-QUEUE-LOOKUP
        05 FINDQ-CALL-TYPE
                                                                           10 FINDQ-DESCRIPTION
                                                                                                           PIC X(64).
           88 FINDQ-SYSTEM-STATUS-ONLY VALUE 'S'.
                                                                            10 FINDQ-TYPE
                                                                                                           PIC X.
                                                                             88 FINDQ-QUEUE-DEFINITION
                                                                                                                   VALUE
                                                                                              'L', 'X', 'A', 'R', 'M'.
        05 FILLER
                                 PIC X
                                           VALUE SPACES.
        05 FINDQ-CALL-SYSTEM-NUM PIC 99
                                           VALUE ZERO.
                                                                             88 FINDQ-LOCAL-Q-ENTRY
                                                                                                                   VALUE 'L'.
                                                                             88 FINDQ-LOCAL-AIX-Q
                                                                                                                   VALUE 'X'.
*-- -- QUEUE INFO
                                                                             88 FINDQ-ALIAS-Q-ENTRY
                                                                                                                   VALUE 'A'.
        05 FINDQ-QM-QUEUE-NAME.
                                                                             88 FINDQ-REMOTE-Q-ENTRY
                                                                                                                   VALUE 'R'.
                                 PIC X(48) VALUE SPACES.
                                                                             88 FINDQ-MODEL-Q-ENTRY
          10 FINDQ-QM-NAME
                                                                                                                   VALUE 'M'.
          10 FINDQ-QUEUE-NAME
                                 PIC X(48) VALUE SPACES.
                                                                            10 FINDQ-TYPE-ALIAS
                                                                                                           PIC X.
*--RETURN INFO
                                                                             88 FINDQ-ALIAS-QUEUE
                                                                                                                   VALUE 'Q'.
*-- -- SYSTEM RETURN (ALWAYS RETURNED)
                                                                             88 FINDQ-ALIAS-MANAGER
                                                                                                                   VALUE 'M'.
    03 FINDQ-RETURNED-PARAMETERS.
                                                                                                                   VALUE 'R'.
                                                                             88 FINDQ-ALIAS-REPLY
                                 PIC X
        05 FINDQ-SYSTEM-CODE
                                         VALUE SPACES.
           88 FINDQ-SYSTEM-ACTIVE
                                       VALUE 'A'.
                                                                            10 FILLER
                                                                                                           PIC XX.
           88 FINDQ-SYSTEM-INACTIVE
                                        VALUE 'I'.
           88 FINDQ-SYSTEM-UN-INIT
                                        VALUE SPACE.
                                                                            10 FINDQ-ATTR-FLAGS.
                                                                              15 FINDQ-INHIBIT-PUT-FLAG
                                                                                                           PIC X.
                                                                                                                     VALUE 'Y'.
        05 FILLER
                                 PIC XXX VALUE SPACES.
                                                                               88 FINDQ-INHIBIT-PUT
*-- -- SYSTEM INFO (NOT SET IF SYSTEM UN-INIT)
                                                                               15 FINDQ-INHIBIT-GET-FLAG
                                                                                                           PIC X.
        05 FINDO-DEFAULT-QM-INFO.
                                                                               88 FINDQ-INHIBIT-GET
                                                                                                                     VALUE 'Y'.
         10 FINDQ-DEFAULT-NAME
                                          PIC X(48).
          10 FINDQ-QM-DESCRIPTION
                                                                              15 FINDO-PERSIST-FLAG
                                                                                                           PIC X.
                                         PIC X(64).
                                                                                                                     VALUE 'Y'.
          10 FINDQ-DEFAULT-MAX-MSG
                                         PIC S9(8) COMP.
                                                                               88 FINDQ-PERSIST-DEFAULT
          10 FINDQ-DEFAULT-MAX-CONN
                                         PIC S9(8) COMP.
          10 FINDQ-DEFAULT-MAX-HANDLES
                                         PIC S9(8) COMP.
                                                                           10 FILLER
                                                                                                           PIC X.
          10 FINDQ-DEFAULT-MAX-WAIT-MON
                                         PIC S9(8) COMP.
          10 FINDQ-DEFAULT-MAX-WAIT-REC
                                          PIC S9(8) COMP.
                                                                          05 FINDQ-LOCAL-INFO.
          10 FINDQ-DEFAULT-MAX-REC-TASKS
                                          PIC S9(4) COMP.
                                                                            10 FINDQ-DEFINITION-FLAG
                                                                                                      PIC X.
                                         PIC XX.
PIC X(8).
                                                                                                       VALUE 'Y'.
          10 FILLER
                                                                             88 FINDQ-DEF-PERM
          10 FINDQ-CONFIG-FILE
                                                                             88 FINDQ-DEF-NOT-PERM
                                                                                                       VALUE 'N'.
           88 FINDQ-CONFIG-FILE-OK
                                     VALUE 'MQFCNFG'.
                                                                            10 FINDO-USAGE-MODE-FLAG
                                                                                                      PIC X.
          10 FINDQ-DEADLETTER-NAME
                                          PIC X(48).
                                                                                                       VALUE 'N'.
                                                                             88 FINDO-U-MODE-NORMAL
                                                                                                       VALUE 'Y'.
          10 FINDO-LOG-NAME
                                          PIC X(48).
                                                                             88 FINDO-U-MODE-TRANSM
          10 FINDQ-AUDIT-NAME
                                          PIC X(48).
          10 FINDQ-MONITOR-NAME
                                          PIC X(48).
                                                                            10 FINDQ-SHAREABLE-FLAG
                                                                                                      PIC X.
                                          PIC X(48).
          10 FINDQ-ERROR-NAME
                                                                             88 FINDQ-SHARE-QUEUE
                                                                                                       VALUE 'Y'.
          10 FINDQ-MONITOR-SYS-FLAG
                                         PIC X.
                                                                             88 FINDQ-NON-SHARE-QUEUE
                                                                                                       VALUE 'N'.
           88 FINDQ-MONITOR-ON
                                     VALUE 'Y'.
```

88 FINDQ-NO-TRIGGER VALUE SPACE. 88 FINDQ-TRIGGER-ON VALUE 'Y'.	* MAIN CONFIGURATION RECORD *	
·	01 CONFIGURATION-RECORD VALUE SPACES. * 03 FILLER	PIC X(2048).
- END - *** COPYBOOK: MQIFINDQ *** - END -		
EJECT	* * * ENVIRONMENT VALUE - SYSTEM	/
OMMAREA	*	
COPY MQIMTP.	01 ENVIRONMENT-RECORD	
COPYBOOK: MOIMTP	NEDEL THEO COM TOOLST NECOND	PIC X(4).
	88 RECORD—TYPE—IS—ENV 95 ENV—RECORD—VERSION	VALUE 'ENV'. PIC 9(4).
	05 ENV-RECORD-TYPE 88 ENV-TYPE-SYSTEM	PIC X(4). VALUE 'SYS'.
TTP-COMMAREA.	★ 88 ENV-TYPE-TRANACTION 88 ENV-TYPE-PROGRAM	VALUE 'TRAN'. VALUE 'PROG'.
05 MTP-HEADER-FLAG PIC X(4) VALUE 'MQI '. 88 MTP-HEADER-OK VALUE 'MQI '.	88 ENV-TYPE-MAPS 88 ENV-TYPE-CONSTANTS	VALUE 'MAPS'. VALUE 'CONS'.
05 MTP-MAIN-TASK PIC X(4) VALUE SPACES.	05 ENV-FILLER	PIC X(88).
88 MTP-NO-RETURN-TASK VALUE SPACES.	03 ENV-LAST-MAINTAINED-DATA.	DTO 0(6)
05 MTP-ACTIVE-TASK PIC X(4) VALUE SPACES.	05 ENV-LAST-TIME 05 FILLER	PIC 9(6). PIC XX.
05 MTP-MAP-VALUE PIC X(8) VALUE 'MAIN'.	05 ENV-LAST-DATE 05 ENV-LAST-TERMID	PIC X(8). PIC X(4).
88 MTP-MAP-MAIN VALUE 'MAIN'.	05 ENV-LAST-TERMID 05 ENV-LAST-USERID	PIC X(4).
88 MTP-MAP-OPTIONS VALUE 'OPTIONS'. 88 MTP-MAP-QUEUE VALUE 'QUEUE '.	03 ENV-ADDED-MAINTAINED-DATA.	
88 MTP-MAP-LOCAL VALUE 'LOCAL '.	05 ENV-ADDED-TIME	PIC 9(6).
88 MTP-MAP-QLIST VALUE 'QLIST '. 88 MTP-MAP-REORG VALUE 'REORG '.	05 FILLER 05 ENV-ADDED-DATE	PIC XX. PIC X(8).
	05 ENV-ADDED-TERMID	PIC X(4).
05 MTP-SCREEN-IND PIC X VALUE SPACE. 88 MTP-SCREEN-FIRST VALUE 'F'.	05 ENV-ADDED-USERID	PIC X(8).
88 MTP-SCREEN-RETURN VALUE SPACE.	03 ENV-DATA-AREA.	DTO
88 MTP-SCREEN-SEND VALUE 'S'. 88 MTP-SCREEN-RECEIVE VALUE 'R'.	05 FILLER	PIC X(1892).
05 MTP-MAP-FUNCTION PIC X(8) VALUE 'DISPLAY'.	* SYSTEM DESCRIPTOR RECORD (SYS)	
88 MTP-MAP-DISPLAY VALUE 'DISPLAY'. 88 MTP-MAP-LIST VALUE 'LIST'.	*	
88 MTP-MAP-ADD VALUE 'ADD '.	01 SYSTEM-DESCRIPTOR-RECORD	
88 MTP-MAP-UPDATE VALUE 'UPDATE '. 88 MTP-MAP-DELETE VALUE 'DELETE '.	REDEFINES CONFIGURATION-RECORD. 03 SYS-RECORD-KEY.	
	05 SYS-RECORD-ID	PIC X(4).
05 MTP-CONFIG-FILE PIC X(8) VALUE SPACE. 05 MTP-SYSTEM-REC-FLAG PIC X VALUE SPACE.	88 RECORD-TYPE-IS-SYS 05 SYS-RECORD-SYSTEM-NUMBER	VALUE 'SYS'. PIC 9(4).
88 MTP-SYSTEM-REC-FOUND VALUE 'Y'.	05 SYS-RECORD-TYPE	PIC X(4).
88 MTP-SYSTEM-REC-NOTFOUND VALUE 'N'.	88 SYS-TYPE-SYS 88 SYS-TYPE-QUE-MAX	VALUE 'SYS'. VALUE 'QUEM'.
05 MTP-CONFIRM-IND PIC X VALUE SPACE.	88 SYS-TYPE-QUE-DEFAULT	VALUE 'QUED'.
88 MTP-CONFIRM VALUE 'Y'. 88 MTP-NO-CONFIRM VALUE 'N'.	88 SYS-TYPE-COM-MAX 88 SYS-TYPE-COM-DEFAULT	VALUE 'COMM'. VALUE 'COMD'.
	88 SYS-TYPE-COM-PARM	VALUE 'COMP'.
05 FILLER PIC XX VALUE SPACE.	05 SYS-FILLER	PIC X(88).
CONFIGURATION DATA	03 SYS-LAST-MAINTAINED-DATA.	DIC ((C)
05 MTP-CONFIG-DATA PIC X(4) VALUE SPACES.	05 SYS-LAST-TIME 05 FILLER	PIC 9(6). PIC XX.
-GENERAT EXTENDED DATA	05 SYS-LAST-DATE	PIC X(8).
05 MTP-EXTENDED-COMMAREA. 10 FILLER PIC X(2000) VALUE SPACES.	05 SYS-LAST-TERMID 05 SYS-LAST-USERID	PIC X(4). PIC X(8).
, ,		
	00 010 110020 111111111120 011111	PIC 9(6).
EJECT	05 FILLER	PIC XX.
CONFIGURATION FILE	<pre>% 05 SYS-ADDED-DATE 05 SYS-ADDED-TERMID</pre>	PIC X(8). PIC X(4).
COPY MOICONFG.		PIC X(8).
- BEGIN - *** COPYBOOK: MQICONFG *** - BEGIN -		PIC X(1892).
- bluin	k	. 10 A(1032).

			*	05 TEXT-MAPS-KEY		
91 Q	UEUE-DESCRIPTOR-RECORD			REDEFINES TEXT-HELP-	KEY.	
R	EDEFINES CONFIGURATION-RECORD.			10 TEXT-MAPS-SCREEN	PIC X(8).	
	3 QDR-RECORD-KEY.			88 TEXT-MAPS-MAIN-TII		
	05 QDR-RECORD-ID	PIC	X(4).			
	88 RECORD-TYPE-IS-QDR		VALUE 'QDR'.	10 TEXT-MAPS-MAPSET	PIC X(8).	
	05 QDR-RECORD-SYSTEM-NUMBER	PIC	9(4).	10 TEXT-MAPS-MAPSET-TYF	PE PIC $X(4)$.	
	05 QDR-OBJ-NAME		X(48).	88 TEXT-MAPS-MAPSET-HE	ADER VALUE 'HEAD'.	
	05 FILLER	PIC	X(44).	88 TEXT-MAPS-MAPSET-DA		
				88 TEXT-MAPS-MAPSET-MS	GGS VALUE 'MSGS'.	
e	3 QDR-LAST-MAINTAINED-DATA.					
	05 QDR-LAST-TIME		9(6).	10 TEXT-MAPS-SCREEN-DAT	A-NUM PIC S9(4) COM	Ρ.
	05 FILLER		XX.			
	05 QDR-LAST-DATE		X(8).			
	05 QDR-LAST-TERMID		X(4).	05 TEXT-MESSAGE-KEY		
	05 QDR-LAST-USERID	PIC	X(8).	REDEFINES TEXT-HELP-		
	2 ODD ADDED MAINTAINED DATA			10 TEXT-MESS-NUMBER	PIC 9(6).	ın
· ·	3 QDR-ADDED-MAINTAINED-DATA.	DIC	9(6).	10 TEXT-MESS-RECORD-NUM	PIC S9(4) COM	۲.
	05 QDR-ADDED-TIME		XX.	OF EILLED	DIC V(20)	
	05 FILLER 05 QDR-ADDED-DATE		X(8).	05 FILLER	PIC X(38).	
	05 QDR-ADDED-DATE 05 QDR-ADDED-TERMID		X(4).	03 TEXT-LAST-MAINTAINED-DATA.		
	05 QDR-ADDED-TERNID 05 QDR-ADDED-USERID		X(8).			
	00 ADV-UDDED-02FVID	110	۸(۵).	05 TEXT-LAST-TIME 05 FILLER	PIC 9(6). PIC XX.	
c	3 QDR-DATA.			05 TEXT-LAST-DATE	PIC X(8).	
	05 FILLER	PIC	X(1892).	05 TEXT-LAST-DATE	PIC X(4).	
	· 	. 10	·, ·	05 TEXT-LAST-TERMID	PIC X(8).	
				03 TEXT-EAST-03ERID	110 A(0):	
			*			
CC	MMUNICATION (COM)		*	03 TEXT-ADDED-MAINTAINED-DATA		
			*	05 TEXT-ADDED-TIME	PIC 9(6).	
				05 FILLER	PIC XX.	
	OMMUNICATION-RECORD			05 TEXT-ADDED-DATE	PIC X(8).	
	EDEFINES CONFIGURATION-RECORD.			05 TEXT-ADDED-TERMID	PIC X(4).	
0	3 COM-RECORD-KEY.			05 TEXT-ADDED-USERID	PIC X(8).	
	05 COM-RECORD-ID	PIC	X(4).			
	88 RECORD-TYPE-IS-COM		VALUE 'COM'.			
	05 COM-RECORD-SYSTEM-NUMBER		9(4).	03 TEXT-DATA-AREA.	DTO V(1000)	
	05 COM-NAME		X(20).	05 FILLER	PIC X(1892).	
	05 COM-KEY-TYPE 05 FILLER		X. X(71).	*		
	05 FILLER	PIC	۸(/۱).	* - END - *** COPYBOOK: MC		_ FND _ :
0	3 COM-LAST-MAINTAINED-DATA.			*		
	05 COM-LAST-TIME	PIC	9(6).			
	05 FILLER	PIC	XX.			
	UJ TILLLIN					
	05 COM-LAST-DATE		X(8).			
		PIC	X(8). X(4).	EJECT		
	05 COM-LAST-DATE	PIC PIC		*		
	05 COM-LAST-DATE 05 COM-LAST-TERMID 05 COM-LAST-USERID	PIC PIC	X(4).	** * ERROR HANDLEING		
G	05 COM-LAST-DATE 05 COM-LAST-TERMID 05 COM-LAST-USERID 3 COM-ADDED-MAINTAINED-DATA.	PIC PIC PIC	X(4). X(8).	** * ERROR HANDLEING *		
e	05 COM-LAST-DATE 05 COM-LAST-TERMID 05 COM-LAST-USERID 3 COM-ADDED-MAINTAINED-DATA. 05 COM-ADDED-TIME	PIC PIC PIC	x(4). x(8). 9(6).	** * ERROR HANDLEING * 01 WS-ERR.		
€	05 COM-LAST-DATE 05 COM-LAST-TERMID 05 COM-LAST-USERID 3 COM-ADDED-MAINTAINED-DATA. 05 COM-ADDED-TIME 05 FILLER	PIC PIC PIC PIC	x(4). x(8). 9(6). xx.	** * ERROR HANDLEING * 01 WS-ERR. * COPY MQIERR.		
6	05 COM-LAST-DATE 05 COM-LAST-TERMID 05 COM-LAST-USERID 3 COM-ADDED-MAINTAINED-DATA. 05 COM-ADDED-TIME 05 FILLER 05 COM-ADDED-DATE	PIC PIC PIC PIC PIC PIC	X(4). X(8). 9(6). XX. X(8).	*		
€	05 COM-LAST-DATE 05 COM-LAST-TERMID 05 COM-LAST-USERID 3 COM-ADDED-MAINTAINED-DATA. 05 COM-ADDED-TIME 05 FILLER 05 COM-ADDED-DATE 05 COM-ADDED-TERMID	PIC PIC PIC PIC PIC PIC	X(4). X(8). 9(6). XX. X(8). X(4).	** * ERROR HANDLEING * 01 WS-ERR. * COPY MQIERR. ** * - BEGIN - *** COPYBOOK: MC		BEGIN -
€	05 COM-LAST-DATE 05 COM-LAST-TERMID 05 COM-LAST-USERID 3 COM-ADDED-MAINTAINED-DATA. 05 COM-ADDED-TIME 05 FILLER 05 COM-ADDED-DATE	PIC PIC PIC PIC PIC PIC	X(4). X(8). 9(6). XX. X(8).	*-ERROR HANDLEING *)IERR *** -	BEGIN -
€	05 COM-LAST-DATE 05 COM-LAST-TERMID 05 COM-LAST-USERID 3 COM-ADDED-MAINTAINED-DATA. 05 COM-ADDED-TIME 05 FILLER 05 COM-ADDED-DATE 05 COM-ADDED-TERMID	PIC PIC PIC PIC PIC PIC	X(4). X(8). 9(6). XX. X(8). X(4).	** * ERROR HANDLEING * 01 WS-ERR. * COPY MQIERR. ** * - BEGIN - *** COPYBOOK: MC		BEGIN -
	05 COM-LAST-DATE 05 COM-LAST-TERMID 05 COM-LAST-USERID 3 COM-ADDED-MAINTAINED-DATA. 05 COM-ADDED-TIME 05 FILLER 05 COM-ADDED-DATE 05 COM-ADDED-TERMID 05 COM-ADDED-USERID	PIC PIC PIC PIC PIC PIC PIC	X(4). X(8). 9(6). XX. X(8). X(4). X(8).	* ERROR HANDLEING *		BEGIN -
	05 COM-LAST-DATE 05 COM-LAST-TERMID 05 COM-LAST-USERID 3 COM-ADDED-MAINTAINED-DATA. 05 COM-ADDED-TIME 05 FILLER 05 COM-ADDED-DATE 05 COM-ADDED-TERMID 05 COM-ADDED-USERID	PIC PIC PIC PIC PIC PIC PIC	X(4). X(8). 9(6). XX. X(8). X(4).	* ERROR HANDLEING *		BEGIN -
	05 COM-LAST-DATE 05 COM-LAST-TERMID 05 COM-LAST-USERID 3 COM-ADDED-MAINTAINED-DATA. 05 COM-ADDED-TIME 05 FILLER 05 COM-ADDED-DATE 05 COM-ADDED-TERMID 05 COM-ADDED-USERID	PIC PIC PIC PIC PIC PIC PIC	X(4). X(8). 9(6). XX. X(8). X(4). X(8).	*-ERROR HANDLEING *)IERR *** - :TERS	BEGIN -
€	05 COM-LAST-DATE 05 COM-LAST-TERMID 05 COM-LAST-USERID 3 COM-ADDED-MAINTAINED-DATA. 05 COM-ADDED-TIME 05 FILLER 05 COM-ADDED-DATE 05 COM-ADDED-TERMID 05 COM-ADDED-USERID 3 COM-DATA. 05 FILLER	PIC PIC PIC PIC PIC	X(4). X(8). 9(6). XX. X(8). X(4). X(8). X(1892).	*-ERROR HANDLEING *	PIC X(48) VALUE SPAC	BEGIN -
6	05 COM-LAST-DATE 05 COM-LAST-TERMID 05 COM-LAST-USERID 3 COM-ADDED-MAINTAINED-DATA. 05 COM-ADDED-TIME 05 FILLER 05 COM-ADDED-DATE 05 COM-ADDED-TERMID 05 COM-ADDED-USERID 3 COM-DATA. 05 FILLER	PIC PIC PIC PIC PIC	X(4). X(8). 9(6). XX. X(8). X(4). X(8). X(1892).	*	PIC X(48) VALUE SPAC	BEGIN - :
€ 	05 COM-LAST-DATE 05 COM-LAST-TERMID 05 COM-LAST-USERID 3 COM-ADDED-MAINTAINED-DATA. 05 COM-ADDED-TIME 05 FILLER 05 COM-ADDED-DATE 05 COM-ADDED-TERMID 05 COM-ADDED-USERID 3 COM-DATA. 05 FILLER	PIC PIC PIC PIC PIC PIC PIC PIC	X(4). X(8). 9(6). XX. X(8). X(4). X(8). X(1892).	* ERROR HANDLEING *	PIC X(48) VALUE SPAC PIC X(48) VALUE SPAC PIC X(48) VALUE SPAC	ES. ES. ES.
€ 	05 COM-LAST-DATE 05 COM-LAST-TERMID 05 COM-LAST-USERID 3 COM-ADDED-MAINTAINED-DATA. 05 COM-ADDED-TIME 05 FILLER 05 COM-ADDED-DATE 05 COM-ADDED-TERMID 05 COM-ADDED-USERID 3 COM-DATA. 05 FILLER	PIC PIC PIC PIC PIC PIC PIC PIC	X(4). X(8). 9(6). XX. X(8). X(4). X(8). X(1892).	*	PIC X(48) VALUE SPAC	ES. ES. ES. ES.
6 TE	05 COM-LAST-DATE 05 COM-LAST-TERMID 05 COM-LAST-USERID 3 COM-ADDED-MAINTAINED-DATA. 05 COM-ADDED-TIME 05 FILLER 05 COM-ADDED-DATE 05 COM-ADDED-TERMID 05 COM-ADDED-USERID 3 COM-DATA. 05 FILLER	PIC PIC PIC PIC PIC PIC PIC PIC	X(4). X(8). 9(6). XX. X(8). X(4). X(8). X(1892).	*-ERROR HANDLEING *	PIC X(48) VALUE SPAC PIC X(48) VALUE SPAC PIC X(8) VALUE SPAC PIC X(8) VALUE SPAC	ES. ES. ES. ES. ES.
6 TE	05 COM-LAST-DATE 05 COM-LAST-TERMID 05 COM-LAST-USERID 3 COM-ADDED-MAINTAINED-DATA. 05 COM-ADDED-TIME 05 FILLER 05 COM-ADDED-DATE 05 COM-ADDED-TERMID 05 COM-ADDED-USERID 3 COM-DATA. 05 FILLER	PIC PIC PIC PIC PIC PIC PIC PIC	X(4). X(8). 9(6). XX. X(8). X(4). X(8). X(1892).	*- ERROR HANDLEING *- 01 WS-ERR. * COPY MQIERR. *- BEGIN - *** COPYBOOK: MC * ERROR MODULE CALLING PARAME *- 02 ERR-HANDLER-COMMAREA. 05 ERR-CURRENT-INFO. 10 ERR-CUEUE 10 ERR-QUEUE 10 ERR-FILE 10 ERR-DETAIL 10 ERR-DETAIL	PIC X(48) VALUE SPAC PIC X(48) VALUE SPAC PIC X(8) VALUE SPAC PIC X(80) VALUE SPAC PIC X(80) VALUE SPAC	ES. ES. ES. ES. ES. ES.
6 TE 	05 COM-LAST-DATE 05 COM-LAST-TERMID 05 COM-LAST-TERMID 05 COM-ADDED-MAINTAINED-DATA. 05 COM-ADDED-TIME 05 FILLER 05 COM-ADDED-DATE 05 COM-ADDED-DATE 05 COM-ADDED-USERID 3 COM-DATA. 05 FILLER **TUAL RECORD (TEXT)** **EXT-RECORD EDEFINES CONFIGURATION-RECORD. 3 TEXT-RECORD-KEY.	PIC PIC PIC PIC PIC PIC PIC PIC	X(4). X(8). 9(6). XX. X(8). X(4). X(8). X(1892).	*	PIC X(48) VALUE SPAC PIC X(48) VALUE SPAC PIC X(8) VALUE SPAC PIC X(80) VALUE SPAC PIC X(80) VALUE SPAC PIC X(80) VALUE SPAC PIC SP(8) COMP VALUE	ES. ES. ES. ES. ES. ES.
6 TE 	05 COM-LAST-DATE 05 COM-LAST-TERMID 05 COM-LAST-TERMID 05 COM-ADDED-MAINTAINED-DATA. 05 COM-ADDED-TIME 05 FILLER 05 COM-ADDED-DATE 05 COM-ADDED-TERMID 05 COM-ADDED-USERID 3 COM-DATA. 05 FILLER	PIC	X(4). X(8). 9(6). XX. X(8). X(4). X(1892). * * * X(4).	*	PIC X(48) VALUE SPACE PIC X(48) VALUE SPACE PIC X(80) VALUE SPACE PIC X(80) VALUE SPACE PIC X(80) VALUE SPACE PIC X(80) VALUE SPACE	ES. ES. ES. ES. ES. ES.
6 TE 	05 COM-LAST-DATE 05 COM-LAST-TERMID 05 COM-LAST-TERMID 05 COM-ADDED-MAINTAINED-DATA. 05 COM-ADDED-TIME 05 FILLER 05 COM-ADDED-DATE 05 COM-ADDED-DATE 05 COM-ADDED-USERID 3 COM-DATA. 05 FILLER **TUAL RECORD (TEXT)** **EXT-RECORD EDEFINES CONFIGURATION-RECORD. 3 TEXT-RECORD-KEY.	PIC	X(4). X(8). 9(6). XX. X(8). X(4). X(8). X(1892).	* ERROR HANDLEING *	PIC X(48) VALUE SPACE PIC X(48) VALUE SPACE PIC X(48) VALUE SPACE PIC X(80) VALUE SPACE PIC X(80) VALUE SPACE PIC S9(8) COMP VALUE PIC X(8) VALUE SPACE PIC X(8) VALUE SPACE	ES. ES. ES. ES. ES. ES. ES.
6 TE 	05 COM-LAST-DATE 05 COM-LAST-TERMID 05 COM-LAST-TERMID 05 COM-LAST-USERID 3 COM-ADDED-MAINTAINED-DATA. 05 COM-ADDED-TIME 05 FILLER 05 COM-ADDED-DATE 05 COM-ADDED-TERMID 05 COM-ADDED-USERID 3 COM-DATA. 05 FILLER XTUAL RECORD (TEXT) EXT-RECORD EDEFINES CONFIGURATION-RECORD. 3 TEXT-RECORD-KEY. 05 TEXT-RECORD-ID 88 RECORD-TYPE-IS-TEXT	PIC PIC PIC PIC PIC PIC PIC PIC VALUE	X(4). X(8). 9(6). XX. X(8). X(4). X(1892). * * * X(4). 'TEXT'.	*	PIC X(48) VALUE SPACE PIC X(48) VALUE SPACE PIC X(80) VALUE SPACE PIC X(80) VALUE SPACE PIC X(80) VALUE SPACE PIC X(80) VALUE SPACE PIC X(8) VALUE SPACE PIC X(8) VALUE SPACE	ES. ES. ES. ES. ES. ES. ES. S. ZERO. S.
6 TE 	05 COM-LAST-DATE 05 COM-LAST-TERMID 05 COM-LAST-TERMID 05 COM-LAST-USERID 3 COM-ADDED-MAINTAINED-DATA. 05 COM-ADDED-TIME 05 FILLER 05 COM-ADDED-DATE 05 COM-ADDED-DATE 05 COM-ADDED-USERID 3 COM-DATA. 05 FILLER EXTUAL RECORD (TEXT) EXT-RECORD EDEFINES CONFIGURATION-RECORD. 3 TEXT-RECORD-KEY. 05 TEXT-RECORD-ID 88 RECORD-TYPE-IS-TEXT 05 TEXT-RECORD-SYSTEM-NUMBER	PIC PIC PIC PIC PIC PIC VALUE PIC	X(4). X(8). 9(6). XX. X(8). X(4). X(1892). * * * X(4). 'TEXT'. 9(4).	*	PIC X(48) VALUE SPACE PIC X(48) VALUE SPACE PIC X(80) VALUE SPACE PIC X(80) VALUE SPACE PIC X(80) VALUE SPACE PIC X(80) VALUE SPACE PIC X(8) VALUE SPACE PIC X(8) VALUE ZERO. PIC XX VALUE SPACE PIC XX VALUE SPACE	ES. ES. ES. ES. ES. ES. ES. S. ZERO. S.
6 TE 	05 COM-LAST-DATE 05 COM-LAST-TERMID 05 COM-LAST-TERMID 05 COM-ADDED-MAINTAINED-DATA. 05 COM-ADDED-TIME 05 FILLER 05 COM-ADDED-DATE 05 COM-ADDED-TERMID 05 COM-ADDED-USERID 3 COM-DATA. 05 FILLER ***TUAL RECORD (TEXT)** ***EXT-RECORD** EDEFINES CONFIGURATION-RECORD. 3 TEXT-RECORD-KEY. 05 TEXT-RECORD-ID 88 RECORD-TYPE-IS-TEXT 05 TEXT-RECORD-SYSTEM-NUMBER 05 TEXT-RECORD-TYPE	PIC	X(4). X(8). 9(6). XX. X(8). X(4). X(1892). ** ** ** X(4). *TEXT'. 9(4). X(4).	*-ERROR HANDLEING *	PIC X(48) VALUE SPACE PIC X(48) VALUE SPACE PIC X(80) VALUE SPACE PIC X(80) VALUE SPACE PIC X(80) VALUE SPACE PIC X(8) VALUE SPACE	ES. ES. ES. ES. ES. ES. S. S. S.
6 TE 	05 COM-LAST-DATE 05 COM-LAST-TERMID 05 COM-LAST-TERMID 05 COM-ADDED-MAINTAINED-DATA. 05 COM-ADDED-TIME 05 FILLER 05 COM-ADDED-DATE 05 COM-ADDED-DATE 06 COM-ADDED-USERID 3 COM-DATA. 05 FILLER	PIC	X(4). Y(8). 9(6). XX. X(8). X(4). X(1892). ** ** ** X(4). 'TEXT'. 9(4). 'MSGS'.	* ERROR HANDLEING *	PIC X(48) VALUE SPACE PIC X(48) VALUE SPACE PIC X(48) VALUE SPACE PIC X(80) VALUE SPACE PIC X(80) VALUE SPACE PIC X(8) VALUE SPACE PIC X(8) VALUE SPACE PIC XX VALUE SPACE PIC XX VALUE SPACE PIC X(4) VALUE SPACE PIC X(4) VALUE SPACE	ES. ES. ES. ES. ES. ES. ES. S. S. S.
6 TE TE	05 COM-LAST-DATE 05 COM-LAST-TERMID 05 COM-LAST-TERMID 05 COM-LAST-USERID 3 COM-ADDED-MAINTAINED-DATA. 05 COM-ADDED-TIME 05 FILLER 05 COM-ADDED-DATE 05 COM-ADDED-DATE 05 COM-ADDED-USERID 3 COM-DATA. 05 FILLER XTUAL RECORD (TEXT) EXT-RECORD EDEFINES CONFIGURATION-RECORD. 3 TEXT-RECORD-KEY. 05 TEXT-RECORD-ID 88 RECORD-TYPE-IS-TEXT 05 TEXT-RECORD-TYPE 88 TEXT-TYPE-MESSAGES 88 TEXT-TYPE-MAPS	PIC PIC PIC PIC PIC PIC VALUE VALUE VALUE	X(4). X(8). 9(6). XX. X(8). X(4). X(1892). * * * X(4). 'TEXT'. 9(4). X(4). 'MAPS'.	*	PIC X(48) VALUE SPACE PIC X(48) VALUE SPACE PIC X(48) VALUE SPACE PIC X(80) VALUE SPACE PIC X(80) VALUE SPACE PIC X(8) VALUE SPACE PIC X(8) VALUE SPACE PIC X(8) VALUE SPACE PIC X(4) VALUE SPACE	ES. ES. ES. ES. ES. ES. ES. S. S. S. S. S.
6 TE TE	05 COM-LAST-DATE 05 COM-LAST-TERMID 05 COM-LAST-TERMID 05 COM-ADDED-MAINTAINED-DATA. 05 COM-ADDED-TIME 05 FILLER 05 COM-ADDED-DATE 05 COM-ADDED-DATE 06 COM-ADDED-USERID 3 COM-DATA. 05 FILLER	PIC PIC PIC PIC PIC PIC VALUE VALUE VALUE	X(4). Y(8). 9(6). XX. X(8). X(4). X(1892). ** ** ** X(4). 'TEXT'. 9(4). 'MSGS'.	* ERROR HANDLEING *	PIC X(48) VALUE SPACE PIC X(48) VALUE SPACE PIC X(48) VALUE SPACE PIC X(80) VALUE SPACE PIC X(80) VALUE SPACE PIC X(8) VALUE SPACE PIC X(8) VALUE SPACE PIC XX VALUE SPACE PIC XX VALUE SPACE PIC X(4) VALUE SPACE PIC X(4) VALUE SPACE	ES. ES. ES. ES. ES. ES. S. S. S. S. S. S.
6 TE TE	05 COM-LAST-DATE 05 COM-LAST-TERMID 05 COM-LAST-TERMID 05 COM-LAST-USERID 3 COM-ADDED-MAINTAINED-DATA. 05 COM-ADDED-TIME 05 FILLER 05 COM-ADDED-DATE 05 COM-ADDED-TERMID 05 COM-ADDED-USERID 3 COM-DATA. 05 FILLER XTUAL RECORD (TEXT) EXT-RECORD EDEFINES CONFIGURATION-RECORD. 3 TEXT-RECORD-KEY. 05 TEXT-RECORD-LD 88 RECORD-TYPE-IS-TEXT 05 TEXT-RECORD-SYSTEM-NUMBER 05 TEXT-RECORD-TYPE 88 TEXT-TYPE-MAPS 88 TEXT-TYPE-HELP	PIC PIC PIC PIC PIC PIC VALUE VALUE VALUE	X(4). X(8). 9(6). XX. X(8). X(4). X(1892). * * * X(4). 'TEXT'. 9(4). X(4). 'MAPS'.	* ERROR HANDLEING *	PIC X(48) VALUE SPACE PIC X(48) VALUE SPACE PIC X(80) VALUE SPACE PIC X(80) VALUE SPACE PIC X(80) VALUE SPACE PIC X(8) VALUE SPACE PIC X(8) VALUE SPACE PIC XX VALUE SPACE PIC XX VALUE SPACE PIC X(4) VALUE SPACE PIC X(4) VALUE SPACE PIC X(4) VALUE SPACE PIC X(7) COMP-3 VAL PIC S9(15) COMP-3 VAL	ES. ES. ES. ES. ES. ES. S. ZERO. S. UE ZERO. UE ZERO.
6 TE 	05 COM-LAST-DATE 05 COM-LAST-TERMID 05 COM-LAST-TERMID 05 COM-LAST-USERID 3 COM-ADDED-MAINTAINED-DATA. 05 COM-ADDED-TIME 05 FILLER 05 COM-ADDED-DATE 05 COM-ADDED-DATE 05 COM-ADDED-USERID 3 COM-DATA. 05 FILLER XTUAL RECORD (TEXT) EXT-RECORD EDEFINES CONFIGURATION-RECORD. 3 TEXT-RECORD-KEY. 05 TEXT-RECORD-ID 88 RECORD-TYPE-IS-TEXT 05 TEXT-RECORD-TYPE 88 TEXT-TYPE-MESSAGES 88 TEXT-TYPE-MAPS	PIC PIC PIC PIC PIC PIC VALUE VALUE VALUE	X(4). X(8). 9(6). XX. X(8). X(4). X(8). X(1892). ** ** ** ** X(4). 'TEXT'. 9(4). 'MSGS'. 'MAPS'. 'HELP'.	* ERROR HANDLEING *	PIC X(48) VALUE SPACE PIC X(48) VALUE SPACE PIC X(80) VALUE SPACE PIC X(80) VALUE SPACE PIC X(80) VALUE SPACE PIC X(8) VALUE SPACE PIC X(8) VALUE SPACE PIC X(8) VALUE SPACE PIC XX VALUE SPACE PIC XX VALUE SPACE PIC X(4) VALUE SPACE PIC X(4) VALUE SPACE PIC X(4) VALUE SPACE PIC X(4) VALUE SPACE PIC X(5) COMP-3 VAL PIC XX VALUE SPACE	ES. ES. ES. ES. ES. S. ZERO. S. UE ZERO. UE ZERO.
6: TE	05 COM-LAST-DATE 05 COM-LAST-TERMID 05 COM-LAST-TERMID 05 COM-ADDED-MAINTAINED-DATA. 05 COM-ADDED-TIME 05 FILLER 05 COM-ADDED-DATE 05 COM-ADDED-TERMID 05 COM-ADDED-USERID 3 COM-DATA. 05 FILLER	PIC PIC PIC PIC PIC PIC PIC VALUE PIC VALUE VALUE VALUE PIC VALUE PIC VALUE VALUE VALUE PIC VALUE VALUE PIC VALUE VALUE VALUE	X(4). X(8). 9(6). XX. X(8). X(4). X(1892). * * * X(4). 'TEXT'. 9(4). X(4). 'MAPS'.	* ERROR HANDLEING *	PIC X(48) VALUE SPACE PIC X(48) VALUE SPACE PIC X(80) VALUE SPACE PIC X(80) VALUE SPACE PIC X(80) VALUE SPACE PIC X(8) VALUE SPACE PIC X(8) VALUE SPACE PIC XX VALUE SPACE PIC XX VALUE SPACE PIC X(4) VALUE SPACE PIC X(4) VALUE SPACE PIC X(4) VALUE SPACE PIC X(7) COMP-3 VAL PIC S9(15) COMP-3 VAL	ES. ES. ES. ES. ES. ES. S. S. S. UE ZERO. UE ZERO. S. ALUES.
6: TE	05 COM-LAST-DATE 05 COM-LAST-TERMID 05 COM-LAST-TERMID 05 COM-ADDED-MAINTAINED-DATA. 05 COM-ADDED-TIME 05 FILLER 05 COM-ADDED-DATE 05 COM-ADDED-DATE 06 COM-ADDED-USERID 3 COM-DATA. 05 FILLER **********************************	PIC	X(4). X(8). 9(6). XX. X(8). X(4). X(8). X(1892). * * * * * * * * * * * * *	* ERROR HANDLEING *	PIC X(48) VALUE SPACE PIC X(48) VALUE SPACE PIC X(48) VALUE SPACE PIC X(80) VALUE SPACE PIC X(80) VALUE SPACE PIC X(80) VALUE SPACE PIC X(8) VALUE SPACE PIC X(8) VALUE SPACE PIC X(8) VALUE SPACE PIC X(4) VALUE SPACE PIC X(4) VALUE SPACE PIC X(4) VALUE SPACE PIC X(4) VALUE SPACE PIC X(5) VALUE SPACE PIC X(6) VALUE SPACE PIC X(7) COMP-3 VAL PIC XX VALUE SPACE PIC XX VALUE SPACE	ES. ES. ES. ES. ES. ES. S. S. S. S. S. S. S. ALUES. ALUES.

			(0)							0 (5)	
	10 ERR-DEBUG-EIBRESP2 10 ERR-DEBUG-EIBERRCD 10 ERR-DEBUG-ABEND 10 FILLER	PIC S9	(8) C	OMP VAL	UE ZEROS.	05	. E	ERR-PROC-SYS-START-NOQDR			VALUE 100011.
	10 ERR-DEBUG-EIBERRCD	PIC X	(4) V	ALUE LO	W-VALUES.	05) b	ERR-PRUC-SYS-START-MAXQUR			VALUE 100012.
	10 EKK-DEBUG-ABEND	DIC X	(4) V	ALUE SP	ACES.	05		ERR-PRUC-SIS-SIAKI-MAXCUM			VALUE 100013. VALUE 100090.
	10 FILLER	FIC X	(12)	VALUE 3	TACES.	05 05	, E	ERR-PROC-Q-EXCEEDED-DEPTH			VALUE 101000.
*						* 05		ERR-PROC-Q-CONCURRENT-UPD			VALUE 101010.
* - E	ND - *** COPYBOOK: MQI	ERR	***		- END -	- * 05		ERR-PROC-Q-NOTFOUND			VALUE 101015.
*						* 05	5 E	ERR-PROC-Q-STOPPED			VALUE 101090.
						05	5 E	ERR-PROC-Q-DISABLED			VALUE 101091.
*	COPY MQIERRC.					05		ERR-PROC-QSN-LIMIT-REACHED	PIC	9(6)	VALUE 102090.
*						-* 05	5 E	ERR-PROC-FILE-SPACE-PUT	PIC	9(6)	VALUE 102091.
* IBN	1 MQSERIES COMMON ERROR CODES 					05	5 E	ERR-PROC-FILE-SPACE-PUT ERR-PROC-FILE-SPACE ERR-PROC-DUAL-Q-ERROR ERR-PROC-DUAL-Q-FILE ERR-PROC-DUAL-Q-LOGIC ERR-PROC-TRIGGER-ERROR ERR-PROC-TRIGGER-DATA ERR-PROC-NOT-AUTHORIZED	PIC	9(6)	VALUE 102092.
*						-* 05	5 E	ERR-PROC-DUAL-Q-ERROR	PIC	9(6)	VALUE 104021.
01	MSG-ERROR-MESSAGES.					05	5 E	ERR-PROC-DUAL-Q-FILE	PIC	9(6)	VALUE 104022.
	05 ERR-NO-ENVIRONMENT	PIC	9(6)	VALUE	900000.	05	5 E	ERR-PROC-DUAL-Q-LOGIC	PIC	9(6)	VALUE 104023.
						05	5 E	ERR-PROC-TRIGGER-ERROR	PIC	9(6)	VALUE 105090.
	05 ERR-CICS-ERROR	PIC	9(6)	VALUE	800000.	05	5 E	ERR-PROC-TRIGGER-DATA	PIC	9(6)	VALUE 105091.
	05 ERR-CICS-INVALID-REQ	PIC	9(6)	VALUE	800010.	05	b	-RR-PROC-NOT-AUTHORIZED	PIC	9(6)	VALUE 109000.
	05 ERR-CICS-ILLUGIC	PIC	9(6)	VALUE	800011.	0.5			D.T.O.		
	05 ERR-CICS-ERROR-CHECKPOINT	PIC	9(6)	VALUE	800090.	95) E	ERR-WARN-SYS-STARTED-W-ERR	PIC		
	05 ERK-CICS-ABEND	PIC	9(6)	VALUE	800099.	U5) E	ERR-WARN-SYS-STARTED-W-FILER ERR-WARN-SYS-STARTED-W-COMER	PIC		
	OF EDD CICS DISABLE	DIC	9(0)	VALUE	001012.	95		ERR-WARN-SYS-STARTED-W-CHANG	DIC		
	OF EDD CICS NO STODAGE	DIC	0(6)	VALUE	001019.	95		ERR-WARN-SYS-QUEUE-DISABLED	DIC		
	AS EDD_CICS_IENCTH_EDD	DIC	0(6)	VALUE	803001	05 05	, ,	ERR-WARN-SYS-QUEUE-ENABLED	DIC		
	A5 FRR_CICS_MAPFAIL	PIC	9(6)	VALUE	808001.	03	, ,	INN-WANN-313-QUEUE-ENABEED	110	3(0)	VALUE 01000/.
	05 FRR-CICS-PGMIDERR	PIC	9(6)	VALUE	809000	05	, F	FRR-WARN-COM-CONNECT	PIC	9(6)	VALUE 005000.
	1 MQSERIES COMMON ERROR CODES	PIC	9(6)	VALUE	809010	05 A5	. L	ERR-WARN-COM-OPENED	PIC		VALUE 005000.
	05 ERR-CICS-NOFILE	PIC	9(6)	VALUE	809011	A5	, F	ERR-WARN-COM-OUEUE-OPENED	PIC		VALUE 005001.
	05 ERR-CICS-IO-ERROR	PIC	9(6)	VALUE	809012	A5	, F	ERR-WARN-COM-LU62-CONNECT	PIC		VALUE 005002.
	05 ERR-CICS-TRANIDERR	PIC	9(6)	VALUE	809050.	05	5 F	ERR-WARN-COM-RECEIVER-ALLOC	PIC		
	•	-	/			05	5 E	ERR-WARN-COM-QUEUE-EMPTY	PIC		VALUE 005005.
	05 ERR-COM-FREE-ERROR	PIC	9(6)	VALUE	501001.	05	5 E	ERR-WARN-COM-QUEUE-CLOSED	PIC		VALUE 005006.
	05 ERR-COM-EIB-ERROR	PIC	9(6)	VALUE	501002.	05	5 E	ERR-WARN-COM-DISC	PIC	9(6)	VALUE 005007.
	05 ERR-COM-STAT-ERROR	PIC	9(6)	VALUE	501003.	05	5 E	ERR-WARN-COM-SHUT	PIC	9(6)	VALUE 005008.
	05 ERR-COM-ALLOC-ERROR	PIC	9(6)	VALUE	501004.	05	5 E	ERR-WARN-COM-SHUT-SENT	PIC	9(6)	VALUE 005009.
	05 ERR-COM-ALLOC-RETRY	PIC	9(6)	VALUE	501005.						
	05 ERR-COM-CONN-ERROR	PIC	9(6)	VALUE	501006.	05	5 E	ERR-WARN-COM-TCP-CONNECT	PIC	9(6)	VALUE 006003.
	05 ERR-COM-SEND-ERROR	PIC	9(6)	VALUE	501008.	05	5 E	ERR-WARN-COM-TCP-STARTED	PIC	9(6)	VALUE 006007.
	05 ERR-COM-RECV-RESP-ERR	PIC	9(6)	VALUE	501009.	05	5 1	ERR-WARN-COM-TCP-CONNECT ERR-WARN-COM-TCP-STARTED ICP-FREE-ERROR ICP-CONN-ERROR ICP-SEND-ERROR ICP-RECV-RESP-ERROR	PIC	9(6)	VALUE 006010.
	05 ERR-COM-RESP-TYPE	PIC	9(6)	VALUE	501010.	05	5 1	FCP-CONN-ERROR	PIC	9(6)	VALUE 006015.
	05 ERR-COM-RESP-MSN	PIC	9(6)	VALUE	501011.	05	5 1	TCP-SEND-ERROR	PIC	9(6)	VALUE 006016.
	05 ERR-COM-RESP-FATAL	PIC	9(6)	VALUE	501012.	05	j T	TCP-RECV-RESP-ERROR	PIC	9(6)	VALUE 006017.
	05 ERR-COM-MSG-ERROR	PIC	9(6)	VALUE	501013.	0.5		TOD FUNCTION STADES	D.T.O.		
	05 ERR-COM-BIG-INDIAN	PIC	9(6)	VALUE	501014.	95) E	ERR-FUNCTION-STARTED ERR-FUNCTION-DONE ERR-FUNCTION-NOT-DONE	PIC	9(6)	VALUE 000100.
	OF EDD COM COSTD EDDOD	PIC	9(0)	VALUE	501015.	05) [ERR-FUNCTION NOT DONE	PIC	9(0)	VALUE 001000.
	05 ERR-COM-CCSID-ERROR	DIC	9(0)	VALUE	501010.	05) [ERR-FUNCTION-NOT-DONE	PIC	9(0)	VALUE UUIU9U.
	05 ERR_COM_MOX_ERROR	PIC	9(6)	VALUE	501017.	95		FRR_WARN_SVS_STARTEN	PIC	9(6)	VALUE 000000.
	05 FRR-COM-INIT-FRROR	PIC	9(6)	VALUE	501010.	03	, .	INC-WART-513-51ARTED	110	3(0)	VALUE GOOGGO.
	05 FRR-COM-FAP-FRROR	PIC	9(6)	VALUE	501020	05	5	SYNCH-MSN-FRROR	PTC	9(6)	VALUE 3.
	05 ERR-COM-MSG-SIZE	PIC	9(6)	VALUE	501021.	05	5	SYNCH-MSG-DUP	PIC	9(6)	
	05 ERR-COM-WRAP-ERROR	PIC	9(6)	VALUE	501022.	05	5	ERR-WARN-COM-STARTED	PIC		VALUE 000007.
	05 ERR-COM-MCP-DOWN	PIC	9(6)	VALUE	501023.	05	5	ERR-WRAP-COM-MISMATCH	PIC	9(6)	VALUE 000009.
	05 ERR-COM-DOWN	PIC	9(6)	VALUE	501024.	05	5	LU62-FREE-ERROR	PIC	9(6)	VALUE 10.
	05 ERR-COM-NOT-FOUND	PIC	9(6)	VALUE	501025.	05	5	LU62-EIB-ERROR	PIC	9(6)	VALUE 11.
	05 ERR-COM-ERROR	PIC	9(6)	VALUE	501026.	05		LU62-STAT-ERROR	PIC	9(6)	VALUE 12.
	05 ERR-COM-BUSY				501027.	05		LU62-ALLOC-ERROR		9(6)	VALUE 13.
	05 ERR-COM-RESYNC-ERROR				501028.	05		LU62-ALLOC-RETRY-ERROR		9(6)	VALUE 14.
	05 ERR-COM-STATUS-ERROR				501029.	05		LU62-CONN-ERROR		9(6)	VALUE 15.
	05 ERR-COM-LENGTH-ERROR				501030.	05		LU62-SEND-ERROR		9(6)	VALUE 16.
	05 ERR-COM-MSG-PER-BATCH				501031.	05		LU62-RECV-RESP-ERROR		9(6)	VALUE 17.
	05 ERR-COM-MAX-TRANSM-SIZE		- 1 1		501032.	05		INVLD-RESP-TYPE		9(6)	VALUE 23.
	05 ERR-COM-RESET-MSN	PIC	9(6)	VALUE	501050.	05		INVLD-RESP-MSN		9(6)	VALUE 24.
	OF EDD INT LINK EDDOD	DIC	0/6\	VALUE	400000	05		FATAL-RESP-TYPE		9(6)	VALUE 25.
	05 ERR-INT-LINK-ERROR 05 ERR-INT-LINK-COM-SIZE		- 1 1		400000. 400001.	05 05		RECOVERABLE-RESP-TYPE PARSER-MSN-ERROR		9(6) 9(6)	VALUE 26. VALUE 29.
	05 ERR-INT-LINK-COM-SIZE				400001.	05		PARSER-TYPE-ERROR		9(6)	VALUE 29.
	05 ERR-INT-EINK-COM-DATA 05 ERR-INT-RETURN-ERROR				400002.	05		PARSER-PDM-ERROR		9(6)	VALUE 30.
	05 ERR-INT-MOVE-ERROR				400010.	05		PARSER-SID-ERROR		9(6)	VALUE 31.
	05 ERR-INT-STRUC-MISSING		- 1 1		402000.	05		PARSER-PN-ERROR		9(6)	VALUE 33.
	05 ERR-INT-STRUC-ERROR				402090.	05		PARSER-KEY-ERROR		9(6)	VALUE 34.
			- (0)		,	05		PARSER-APID-ERROR		9(6)	VALUE 35.
	05 ERR-LOGIC-NOT-SUPPORTED	PIC	9(6)	VALUE	300000.	05		PARSER-ORG-DT-ERROR		9(6)	VALUE 38.
	05 ERR-LOGIC-STARTED-WRONG				300010.	05		PARSER-ORIG-MSN-ERROR		9(6)	VALUE 39.
	05 ERR-LOGIC-REPEATED-FAILURE				300020.	05		PARSER-BODY-ERROR		9(6)	VALUE 40.
	05 ERR-LOGIC-LOCKS-EXCEEDED				300030.	05		PARSER-STATUS-ERROR		9(6)	VALUE 41.
	05 ERR-LOGIC-MISSING-RECORD				301000.	05		PARSER-LENGTH-ERROR		9(6)	VALUE 42.
	05 ERR-LOGIC-RECORD-DUPLICATED	PIC	9(6)	VALUE	301010.	05		MCCONN-ERROR	PIC	9(6)	VALUE 51.
	05 ERR-LOGIC-Q-CKP-MISSING	PIC	9(6)	VALUE	309010.	05		MQOPEN-ERROR		9(6)	VALUE 52.
						05	5	MQGET-ERROR		9(6)	VALUE 53.
	05 ERR-PROC-SYSTEM-STOPPED	PIC			100000.	05	5	MQPUT-ERROR	PIC	9(6)	VALUE 54.
	05 ERR-PROC-SYSTEM-ACTIVE	PIC	9(6)	VALUE	100010.						

```
05
       MQPT1-ERROR
                                    PIC 9(6)
                                                VALUE 55.
    05
        MQCLOSE-ERROR
                                    PIC 9(6)
                                                VALUE 56.
                                                                           05 MSG-ERR-USER-NOT-AUTH
                                                                                                          PIC X(60) VALUE
    05
        MQDISC-ERROR
                                    PIC 9(6)
                                                VALUE 57.
                                                                            'USER IS NOT AUTHORIZED TO PERFORM FUNCTION. '.
    05
        QM-OTHER-ERROR
                                    PIC 9(6)
                                                VALUE 60.
    05
        RECV-RETURN-LON-STATUS
                                    PIC 9(6)
                                                VALUE 80.
        RECV-RETURN-LON-TYPE
                                    PIC 9(6)
                                                VALUE 81.
        SIDRC-RETURN-MLP-FORMAT
                                    PIC 9(6)
                                                VALUE 91.
                                                                       COPY
                                                                                    MOWEOWS.
*-----*
                                                                      \star Debugging eyecatcher information for end of WORKING-STORAGE.
                                                                      01 FILLER
   COPY TTETST3.
                                                                                                     PIC X(16) VALUE
                                                                           '----'
* DISPLAY MESSAGES FOR TTPTST3
                                                                         WS-RWS-PROGRAM-NAME2
                                                                                                     PIC X(8).
                                                                                                     PIC X(16) VALUE
                                                                      01 FILLER
* NORMAL MESSAGES
                                                                            ' Version V2.1.0'.
 01 MSG-NORMAL.
     05 MSG-START
                                    PIC X(60) VALUE
      'ENTER START VALUES.'.
                                                                      LINKAGE SECTION.
                                    PIC X(60) VALUE
     05 MSG-END
      'TEST3 HAS ENDED.'.
                                                                      01 DFHCOMMAREA.
      5 MSG-OK PIC X(60) VALUE 'FUNCTION COMPLETED - ENTER NEW REQUEST.'.
     05 MSG-OK
                                                                          05 FILLER
                                                                                                    PIC X(400).
                                    PIC X(60) VALUE
     05 MSG-RETURNING
       'FUNCTION COMPLETED - ENTER NEW REQUEST.'.
                                                                      *--STARTED DATA
                                                                      01 LK-GET-DATA.
     05 MSG-SYSTEM-INACTIVE
                                    PIC X(60) VALUE
                                                                          05 FILLER
                                                                                                    PIC X(400).
              QUEUING SYSTEM IS NOT ACTIVE'.
* ERROR MESSAGES
01 MSG-ERROR.
                                                                      PROCEDURE DIVISION.
     05 MSG-ERR-QUEUE
                                    PIC X(60) VALUE
       'QUEUE NAME NOT ENTERED.'.
                                                                      0000-MAIN.
     05 MSG-ERR-TS
                                    PIC X(60) VALUE
       'TIME STAMP FLAG MUST BE SPACE OR Y.'
                                                                      *--SETUP ENVIRONMENT FROM LAST TIME
     05 MSG-ERR-MSG
                                    PIC X(60) VALUE
                                                                          PERFORM 1000-INITIAL.
      'TEXT MESSAGE NOT ENTERED.'.
     05 MSG-ERR-MSG-SIZE
                                    PIC X(60) VALUE
                                                                      *-- -- F RECIEVEING - PROCESS FUNCTION
       'TEXT MESSAGE SIZE NOT ENTERED.'.
                                                                          IF MTP-SCREEN-RECEIVE
     05 MSG-ERR-MSG-SIZE-VALUE
                                    PIC X(60) VALUE
                                                                           THEN
      'TEXT MESSAGE SIZE IF INVALID.'.
                                                                                 PERFORM 2000-SCREEN-FUNCTION
     05 MSG-ERR-NUM-MSG
                                    PIC X(60) VALUE
                                                                                   THRU 2000-SCREEN-EXIT.
       'NUMBER OF MESSAGES TO BE PUT PER TASK NOT ENTERED.'.
     05 MSG-ERR-NUM-MSG-VALUE
                                    PIC X(60) VALUE
       'NUMBER OF MESSAGES TO BE PUT PER TASK IS INVALID.'.
                                                                      0000-RETURN-MQMS.
     05 MSG-ERR-MAX-TASK
                                    PIC X(60) VALUE
                                                                          PERFORM 7000-SEND-MAP.
       'NUMBER OF TASKS TO START NOT ENTERED.'.
                                                                          MOVF 'R'
                                                                                           TO MTP-SCREEN-IND.
      05 MSG-ERR-MAX-TASK-VALUE
                                    PIC X(60)
       'NUMBER OF TASKS TO START IS INVALID.'.
                                                                          EXEC CICS RETURN TRANSID (MTP-ACTIVE-TASK)
                                                                                                COMMAREA (MTP-COMMAREA)
     05 MSG-ERR-FUNCTION
                                    PIC X(60) VALUE
                                                                                       LENGTH (LENGTH OF MTP-COMMAREA)
       'FUNCTION NOT ENTERED.'.
                                                                                END-EXEC.
     05 MSG-ERR-FUNCTION-VALUE
                                    PIC X(60) VALUE
       'FUNCTION MUST BE A "G" OR "P".'.
                                                                          GOBACK.
                                                                       EJECT
     05 MSG-ERR-PFKEY
                                    PIC X(60) VALUE
       INVALID PFKEY WAS ENTERED - ENTER VALID ONE.'.
                                                                      1000-INITIAL.
     05 MSG-ERR-MAPFAIL
                                   PIC X(60) VALUE
       'TASK ENTERED IMPROPERLY
                                 - TASK RE-STARTED.'.
                                                                      * PURPOSE: SETUP HANDLES
                                                                                CHECK IF ENVIRONMENT EXIST - ALREADY
     05 MSG-ERR-MAPFAIL-REPEATED
                                    PIC X(60) VALUE
                                                                                IF FIRST TIME - JUST SET MAIN SCREEN AND GET OUT
       'TASK HAS REPEATED ERRORS - PLEASE CONTACT SUPPORT.'.
*--MAJOR ERROR THAT ARE LOGGED
                                                                          EXEC CICS HANDLE CONDITION
     05 MSG-ERR-CICS
                                    PIC X(60) VALUE
                                                                                           ERROR (9900-HANDLE-ERROR)
       'CICS ERROR
                          - PLEASE CONTACT SUPPORT.'.
                                                                                           TRANSIDERR
                                                                                                       (9900-HANDLE-TRANSID)
                                    PIC X(60) VALUE
     05 MSG-ERR-TRANS-ID
                                                                                           MAPFAIL
                                                                                                       (9900-HANDLE-MAPFAIL)
       'OPTION NOT AVAILABLE- PLEASE CONTACT SUPPORT.'.
                                                                                           FILENOTFOUND (9900-HANDLE-NOFILE)
     05 MSG-ERR-NOFILE
                                    PIC X(60) VALUE
                                                                                           DISABLED (9900-HANDLE-DISABLE)
       'CICS FILE ERROR
                          - PLEASE CONTACT SUPPORT.'.
                                                                                           ILLOGIC (9900-HANDLE-ILLOGIC)
      05 MSG-ERR-DISABLED
                                    PIC X(60) VALUE
                                                                                           INVREQ (9900-HANDLE-INVREQ)
       'CICS DISABLE ERROR - PLEASE CONTACT SUPPORT.'.
                                                                                                  (9900-HANDLE-IOERR)
                                                                                           TOFRR
     05 MSG-ERR-ILLOGIC
                                    PIC X(60) VALUE
                                                                                           NOTFND (9900-HANDLE-NOTFOUND)
       'CICS ILLOGIC ERROR - PLEASE CONTACT SUPPORT.'.
                                                                                           NOTOPEN (9900-HANDLE-NOTOPEN)
     05 MSG-ERR-INVREQ
                                    PIC X(60) VALUE
                                                                               FND-FXFC.
       'CICS REQUEST ERROR - PLEASE CONTACT SUPPORT.'.
     05 MSG-ERR-IOERR
                                    PIC X(60) VALUE
                                                                     *--SET ERROR INFO
                    ERROR - PLEASE CONTACT SUPPORT.'.
      'CICS I/O
                                                                          PERFORM 1050-SET-ERROR-INFO.
     05 MSG-ERR-NOTFOUND
                                    PIC X(60) VALUE
      'CICS NOTFOUND ERROR - PLEASE CONTACT SUPPORT.'.
                                                                     *--GET WHAT SYSTEM / APPLIC IS RUNNING
      05 MSG-ERR-NOTOPEN
                                    PIC X(60) VALUE
                                                                          EXEC CICS ASSIGN SYSID (WS-SYSID)
       'CICS NOTOPEN ERROR - PLEASE CONTACT SUPPORT.'.
                                                                                          APPLID (WS-APPLID)
      05 MSG-ERR-ABENDED
                                    PIC X(60) VALUE
                                                                                       STARTCODE (WS-STARTCD)
```

ERROR - PLEASE CONTACT SUPPORT.'.

'CICS ABEND

END-EXEC.	*SETUP NEW COMMON AREA MOVE LOW-VALUES TO MAINO.
*CHECK IF SYSTEM EXIST - ALREADY	
PERFORM 1100-CHECK-SYSTEM THRU 1100-EXIT.	*IF NOT RE-STARTED IF NOT WS-STARTED
*SETUP ENVIRONMENT	THEN *IF NOT STARTED AND NO COMMAREA - JUST SETUP TO MAIN
PERFORM 1200-SETUP-ENVIR THRU 1200-EXIT.	IF (EIBCALEN EQUAL ZERO) THEN
	MOVE 'S' TO MTP-SCREEN-IND
** 1000-EXIT.	MOVE MSG-START TO WS-ERROR-MESSAGE ELSE
EXIT. EJECT	*MOVE COMMAREA TO WORKING-STORAGECONTINUE MOVE DFHCOMMAREA TO MTP-COMMAREA
**	MOVE 'R' TO MTP-SCREEN-IND
1050-SET-ERROR-INFO. **	END-IF.
* PURPOSE: SET DEFAULT ERROR INFO	*STARTED - TREAT AS NEW TASK
*SET CSMT DATE AND TIME	IF WS-STARTED
EXEC CICS ASKTIME ABSTIME(WS-ABSTIME)	THEN PERFORM 1210-GET-STARTED-DATA
END-EXEC.	THRU 1210-GET-STARTED-EXIT
MOVE EIBTIME TO WS-UNPACK-TIME-9.	*IF RETURNING FROM ANOTHER APPLI TREAT AS NEW
MOVE EIBTIME TO WS-UNPACK-TIME-9. MOVE WS-TIME-HH TO WS-FORMAT-TIME-HH MOVE WS-TIME-MM TO WS-FORMAT-TIME-MM.	MOVE LOW-VALUES TO MAINO IF MTP-SCREEN-RETURN
MOVE WS-TIME-INIT TO WS-FORMAT-TIME-INIT TO WS-FORMAT-TIME-SS.	THEN
EXEC CICS FORMATTIME	MOVE MSG-RETURNING TO WS-ERROR-MESSAGE MOVE MTP-CONFIG-DATA
ABSTIME (WS-ABSTIME)	TO MTP-MAIN-TASK
MMDDYY (WS-FORMATTED-DATE) DATESEP ('/')	MOVE SPACES TO MTP-CONFIG-DATA ELSE
END-EXEC. * Save the year field which is held in the century field	MOVE MSG-START TO WS-ERROR-MESSAGE END-IF
* immediately after the FORMATTIME	MOVE 'S' TO MTP-SCREEN-IND.
MOVE WS-FORMAT-DATE-CC TO WS-FORMAT-DATE-YY *	*SETUP TASK ID
EXEC CICS FORMATTIME ABSTIME(WS-ABSTIME)	MOVE EIBTRNID TO MTP-ACTIVE-TASK.
YYMMDD (WS-DATE-YYMMDD)	**
END-EXEC.	1200-EXIT. EXIT.
*SET CENTURY	EJECT *
IF WS-DATE-YY > 60 THEN	1210-GET-STARTED-DATA.
MOVE 19 TO WS-DATE-CC WS-FORMAT-DATE-CC	** * PURPOSE: READ STARTED DATA
ELSE	**
MOVE 20 TO WS-DATE-CC WS-FORMAT-DATE-CC	*GET EXEC CICS RETRIEVE
END-IF	SET (ADDRESS OF LK-GET-DATA) LENGTH (WS-REC-SIZE)
*SET COMMON ERROR INFO	END-EXEC.
MOVE ZERO TO ERR-CODE. MOVE 'TTPTST3' TO ERR-PROGRAM.	* IF WS-REC-SIZE NOT < LENGTH OF MTP-COMMAREA
**	THEN *GOT VALID LENGTH- MOVE AND CHECK
EJECT	MOVE LK-GET-DATA TO MTP-COMMAREA
** 1100-CHECK-SYSTEM.	IF NOT MTP-HEADER-OK *ERROR IN GET DATA - RESET COMMAREA
** * PURPOSE: LINK TO FINO TO GET SYSTEM STATUS	THEN
**	MOVE SPACES TO MTP-COMMAREA SET MTP-HEADER-OK TO TRUE
*SET UP COMMAREA MOVE SPACES TO FINDQ-CALL-PARAMETERS.	MOVE 'S' TO MTP-SCREEN-IND MOVE 'MAIN' TO MTP-MAP-VALUE.
MOVE 'S' TO FINDQ-CALL-TYPE.	*
*CALL	** 1210-GET-STARTED-EXIT.
EXEC CICS LINK PROGRAM (ENV-II-LINK-FINDQ) COMMAREA (FINDQ-CALL-PARAMETERS)	EXIT. EJECT
LENGTH (LENGTH OF FINDQ-CALL-PARAMETERS)	**
END-EXEC. *	2000-SCREEN-FUNCTION. **
**	* PURPOSE: GET MAIN MAP
1100-EXIT. EXIT.	* CHECK OPTION KEYS * CHECK OPTION FIELD
EJECT **	* PROCESS FUNCTION ENTERED **
1200-SETUP-ENVIR.	*PRELIMINARY EDIT OF PF KEYS
** * PURPOSE: SETUP PROGRAM ENVIR	PERFORM 2100-MAIN-CHECK-KEYS. IF NOT WS-EDIT-ERR

71/71	T11511
THEN	THEN MOVE 'GET' TO TST2-FUNCTION
*GET MAP PERFORM 7000-RECEIVE-MAP	ELSE MOVE -1 TO LEUNCL
*IF RECORD NOT FOUND - SET UP DEFAULT RECORD IF NOT FINDQ-SYSTEM-ACTIVE THEN	MOVE DFHUNIMD TO LFUNCA MOVE 'Y' TO WS-EDIT-ERR-FLAG MOVE MSG-ERR-FUNCTION-VALUE TO WS-ERROR-MESSAGE
MOVE MSG-SYSTEM-INACTIVE TO WS-ERROR-MESSAGE	PERFORM 8000-MOVE-ERR-MESSAGE.
ELSE *EDIT MAP	*NUMBER OF STARTS
PERFORM 2200-MAIN-EDIT THRU 2200-MAIN-EXIT	MOVE DFHBMFSE TO LTNUMA. IF (LTNUMI EQUAL '?') OR (LTNUMI NOT > SPACE)
*PROCESS FUNCTION KEY - IF NO ERRORS IF NOT WS-EDIT-ERR	THEN MOVE '?' TO LTNUMO
THEN PERFORM 2300-MAIN-FUNCTION THRU 2300-MAIN-EXIT.	MOVE -1 TO LTNUML MOVE DFHUNIMD TO LTNUMA MOVE 'Y' TO WS-EDIT-ERR-FLAG MOVE MSG-ERR-MAX-TASK
** 2000-SCREEN-EXIT.	TO WS-ERROR-MESSAGE PERFORM 8000-MOVE-ERR-MESSAGE
EXIT. EJECT	ELSE IF (LTNUMI NUMERIC)
** 2100-MAIN-CHECK-KEYS.	THEN MOVE LTNUMI TO WS-NUM
* PURPOSE: PRELIMINARY PF KEY CHECK	IF (WS-NUM < 0) THEN
**	MOVE -1 TO LTNUML
*CHECK AID KEY *MAIN MENU	MOVE DFHUNIMD TO LTNUMA MOVE 'Y' TO WS-EDIT-ERR-FLAG
IF (EIBAID EQUAL DFHPF2) AND (MTP-MAIN-TASK NOT EQUAL SPACES)	MOVE MSG-ERR-MAX-TASK-VALUE TO WS-ERROR-MESSAGE
THEN GO TO 9000-MAIN-MENU.	PERFORM 8000-MOVE-ERR-MESSAGE ELSE
*SHUTDOWN	MOVE WS-NUM TO WS-SS-STARTS ELSE
IF ((EIBAID EQUAL DFHCLEAR OR DFHPA1 OR DFHPA2)	MOVE -1 TO LTNUML
OR (EIBAID EQUAL DFHPF3)) THEN	MOVE DFHUNIMD TO LTNUMA MOVE 'Y' TO WS-EDIT-ERR-FLAG
GO TO 9000-SHUTDOWN.	MOVE MSG-ERR-MAX-TASK-VALUE TO WS-ERROR-MESSAGE
*QUEUE KEYS - FIRST INQ THEN UPDATE IF (EIBAID EQUAL DFHPF4)	PERFORM 8000-MOVE-ERR-MESSAGE.
OR (EIBAID EQUAL DFHENTÉR) THEN	*CHECK QUEUE FIELD MOVE DFHBMFSE TO LPQUEA.
NEXT SENTENCE	IF (LPQUEI EQUAL '?')
ELSE MOVE -1 TO LTNUML	OR (LPQUEI NOT > SPACE) THEN
MOVE 'Y' TO WS-EDIT-ERR-FLAG MOVE MSG-ERR-PFKEY TO WS-ERROR-MESSAGE.	MOVE '?' TO LPQUEO MOVE -1 TO LPQUEL
	MOVE DFHUNIMD TO LPQUEA MOVE 'Y' TO WS-EDIT-ERR-FLAG
*SET TYPE OF FUNCTION - DEFAULT TO UPDATE MOVE 'UPDATE' TO MTP-MAP-FUNCTION.	MOVE MSG-ERR-QUEUE
*	TO WS-ERROR-MESSAGE PERFORM 8000-MOVE-ERR-MESSAGE
** EJECT	ELSE MOVE LPQUEI TO TST2-PUT-QUEUE-NAME.
** 2200-MAIN-EDIT.	*NUM OF MESSAGE PER TASK
** * PURPOSE: EDIT SCREEN	MOVE DFHBMFSE TO LMNUMA. IF (LMNUMI EQUAL '?')
**	OR (LMNUMI NOT > SPACE)
*FUNCTION	THEN MOVE '?' TO LMNUMO
MOVE DFHBMFSE TO LFUNCA. IF (LFUNCI EQUAL '?')	MOVE -1 TO LMNUML MOVE DFHUNIMD TO LMNUMA
OR (LFUNCI NOT > SPACE) THEN	MOVE 'Y' TO WS-EDIT-ERR-FLAG MOVE MSG-ERR-NUM-MSG
MOVE '?' TO LFUNCO	TO WS-ERROR-MESSAGE
MOVE -1 TO LFUNCL MOVE DFHUNIMD TO LFUNCA	PERFORM 8000-MOVE-ERR-MESSAGE ELSE
MOVE 'Y' TO WS-EDIT-ERR-FLAG MOVE MSG-ERR-FUNCTION	IF (LMNUMI NUMERIC) THEN
TO WS-ERROR-MESSAGE PERFORM 8000-MOVE-ERR-MESSAGE	MOVE LMNUMI TO WS-NUM IF (WS-NUM < 0)
ELSE	THEN
IF (LFUNCI EQUAL 'P') THEN	MOVE -1 TO LMNUML MOVE DFHUNIMD TO LMNUMA
MOVE 'PUT' TO TST2-FUNCTION ELSE	MOVE 'Y' TO WS-EDIT-ERR-FLAG MOVE MSG-ERR-NUM-MSG-VALUE
IF (LFUNCI EQUAL 'G')	

TO WS-ERROR-MESSAGE PERFORM 8000-MOVE-ERR-MESSAGE ELSE MOVE WS-NUM TO TST2-PUT-NUM-MSG	** 2200-MAIN-EXIT. EXIT.
ELSE MOVE -1 TO LMNUML MOVE DFHUNIMD TO LMNUMA	EJECT ************************************
MOVE 'Y' TO WS-EDIT-ERR-FLAG MOVE MSG-ERR-NUM-MSG-VALUE TO WS-ERROR-MESSAGE	* PURPOSE: SETUP DEFAULT RECORD AND MESSAGE * DEFAULT TO QUEUE PROCESSING
PERFORM 8000-MOVE-ERR-MESSAGE. *MESSAGE SIZE	*SET CURSOR MOVE -1 TO LTNUML.
MOVE DFHBMFSE TO LPSIZEA. IF TST2-FUNCT-PUT THEN	*START TASK. PERFORM WS-SS-STARTS TIMES
IF ((LPSIZEI EQUAL '?') OR (LPSIZEI NOT > SPACE)) THEN MOVE '?' TO LPSIZEO MOVE -1 TO LPSIZEL	EXEC CICS START TRANSID('TST2') INTERVAL (000000) FROM (WS-TST2-COMMAREA) LENGTH (LENGTH OF WS-TST2-COMMAREA)
MOVE DFHUNIMD TO LPSIZEA MOVE 'Y' TO WS-EDIT-ERR-FLAG MOVE MSG-ERR-MSG-SIZE	END-EXEC END-PERFORM.
TO WS-ERROR-MESSAGE PERFORM 8000-MOVE-ERR-MESSAGE ELSE	*SAYS OK MOVE MSG-OK TO WS-ERROR-MESSAGE.
IF (LPSIZEI NUMERIC) THEN MOVE LPSIZEI TO WS-NUM IF (WS-NUM < 0) OR	** 230-MAIN-EXIT. EXIT. EJECT
(WS-NUM > 32000) THEN MOVE -1 TO LPSIZEL	** 7000-RECEIVE-MAP.
MOVE DFHUNIMD TO LPSIZEA MOVE 'Y' TO WS-EDIT-ERR-FLAG	** * PURPOSE: GET USER MAP
MOVE MSG-ERR-MSG-SIZE-VALUE TO WS-ERROR-MESSAGE PERFORM 8000-MOVE-ERR-MESSAGE	** EXEC CICS RECEIVE MAP (MTP-MAP-VALUE) MAPSET('TTMTST3')
ELSE MOVE WS-NUM TO TST2-PUT-MSG-SIZE ELSE	INTO (MAINO) END-EXEC. *
MOVE -1 TO LPSIZEL MOVE DFHUNIMD TO LPSIZEA MOVE 'Y' TO WS-EDIT-ERR-FLAG	** EJECT **
MOVE MSG-ERR-MSG-SIZE-VALUE TO WS-ERROR-MESSAGE	7000-SEND-MAP. **
PERFORM 8000-MOVE-ERR-MESSAGE. *CHECK MESSAGE	* PURPOSE: SETUP HEADER DATA * SEND SCREEN BASED ON MODE **
MOVE DFHBMFSE TO LMSGA. IF TST2-FUNCT-PUT THEN	*SETUP HEADER PERFORM 7100-SETUP-HEADER.
IF (LMSGI EQUAL '?') OR (LMSGI NOT > SPACE) THEN MOVE '?' TO LMSGO	*RESET ERROR TO FIRST ONEIF MORE THAN ONE IF WS-ERR-COUNT > ZERO THEN
MOVE -1 TO LMSGL MOVE DFHUNIMD TO LMSGA MOVE 'Y' TO WS-EDIT-ERR-FLAG	MOVE WS-ERR-MSG (1) TO WS-ERROR-MESSAGE. *
MOVE MSG-ERR-MSG TO WS-ERROR-MESSAGE PERFORM 8000-MOVE-ERR-MESSAGE ELSE	*SEND SCREEN IF MTP-SCREEN-SEND THEN THEN
MOVE LMSGI TO TST2-PUT-MSG. *CHECK TIME STAMP FLAG	*NEW MAP - SETUP INFO MOVE WS-ERROR-MESSAGE TO LERRO EXEC CICS SEND MAP (MTP-MAP-VALUE) MAPSET('TTMTST3')
MOVE DFHBMFSE TO LTSA. IF TST2-FUNCT-PUT THEN	FROM (MAINO) ERASE CURSOR END-EXEC
<pre>IF (LTSI EQUAL '?') OR (LTSI NOT > SPACE) THEN MOVE '?' TO LTSO</pre>	ELSE MOVE WS-ERROR-MESSAGE TO LERRO EXEC CICS SEND MAP (MTP-MAP-VALUE)
MOVE -1 TO LTSL MOVE DFHUNIMD TO LTSA MOVE 'Y' TO WS-EDIT-ERR-FLAG	MAPSET('TTMTST3') FROM (MAINO) DATAONLY CURSOR
MOVE MSG-ERR-TS TO WS-ERROR-MESSAGE PERFORM 8000-MOVE-ERR-MESSAGE	END-EXEC.
ELSE IF TST2-PUT-MSG-TIMESTAMP EQUAL SPACE OR 'Y' THEN	**
THEN MOVE LTSI TO TST2-PUT-MSG-TIMESTAMP.	7100-SETUP-HEADER. **

PURPOSE: SETUP HEADER DATA	GO TO 9900-ERR-EXIT.
*SETUP HEADER MOVE WS-FORMATTED-DATE TO MDATELO. MOVE DFHBMPRF TO MDATELA. MOVE WS-FORMATTED-TIME TO MTIMELO. MOVE WS-SYSID TO MSYSTLO.	9900-HANDLE-NOTAUTH. MOVE ERR-PROC-NOT-AUTHORIZED MOVE WS-TRAN-ID MOVE MSG-ERR-USER-NOT-AUTH GO TO 9900-ERR-EXIT. TO ERR-CODE. TO ERR-CDETAIL. TO WS-ERROR-MESSAGE.
MOVE WS-STSID TO MSTSTED. MOVE EIBTRMID TO MTERMLO. MOVE WS-APPLID TO MAPPLLO.	9900-HANDLE-ERROR. MOVE ERR-CICS-ERROR TO ERR-CODE. MOVE MSG-ERR-CICS TO WS-ERROR-MESSAGE. GO TO 9999-FATAL-ERR-EXIT.
EJECT	AGGA HANDLE NOTTLE
*8000-MOVE-ERR-MESSAGE.	9900-HANDLE-NOFILE. MOVE ERR-CICS-NOFILE TO ERR-CODE.
PURPOSE: MOVE MULTIPLE ERROR MESSAGES	MOVE MSG-ERR-NOFILE TO WS-ERROR-MESSAGE. GO TO 9900-ERR-EXIT.
ADD +1 TO WS-ERR-COUNT. IF WS-ERR-COUNT NOT > WS-ERR-MAX THEN MOVE WS-ERROR-MESSAGE	9900-HANDLE-DISABLE. MOVE ERR-CICS-DISABLE TO ERR-CODE. MOVE MSG-ERR-DISABLED TO WS-ERROR-MESSAGE. GO TO 9900-ERR-EXIT.
TO WS-ERR-MSG (WS-ERR-COUNT).	9900-HANDLE-ILLOGIC.
EJECT *	MOVE ERR-CICS-ILLOGIC TO ERR-CODE. MOVE MSG-ERR-ILLOGIC TO WS-ERROR-MESSAGE. GO TO 9900-ERR-EXIT.
9000-SHUTDOWN.	9900-HANDLE-INVREQ.
PURPOSE: SHUTDOWN PROGRAM	MOVE ERR-CICS-INVALID-REQ TO ERR-CODE. MOVE MSG-ERR-INVREQ TO WS-ERROR-MESSAGE. GO TO 9900-ERR-EXIT.
EXEC CICS SEND FROM (MSG-END) LENGTH (LENGTH OF MSG-END) ERASE END-EXEC.	9900-HANDLE-IOERR. MOVE ERR-CICS-IO-ERROR TO ERR-CODE. MOVE MSG-ERR-IOERR TO WS-ERROR-MESSAGE. GO TO 9900-ERR-EXIT.
EXEC CICS RETURN END-EXEC. **	9900-HANDLE-NOTFOUND. MOVE ERR-LOGIC-MISSING-RECORD TO ERR-CODE. MOVE MSG-ERR-NOTFOUND TO WS-ERROR-MESSAGE.
EJECT*	GO TO 9900-ERR-EXIT.
9000-MAIN-MENU.	9900-HANDLE-NOTOPEN. MOVE ERR-CICS-FILE-NOTOPEN TO ERR-CODE.
PURPOSE: RETURN TO MAIN TASK	MOVE MSG-ERR-NOTOPEN TO WS-ERROR-MESSAGE. GO TO 9900-ERR-EXIT.
RE-START ORIGINAL TASK MOVE SPACE TO MTP-SCREEN-IND. EXEC CICS START TRANSID(MTP-MAIN-TASK)	9900-HANDLE-MAPFAIL.
TERMID(EIBTRMID) FROM (MTP-COMMAREA) LENGTH(LENGTH OF MTP-COMMAREA)	EXEC CICS HANDLE CONDITION MAPFAIL (9999-FATAL-ERR-PRE-EXIT) END-EXEC.
INTERVAL(0) NOHANDLE END-EXEC.	MOVE ERR-CICS-MAPFAIL TO ERR-CODE. MOVE MSG-ERR-MAPFAIL TO WS-ERROR-MESSAGE. GO TO 9900-ERR-EXIT.
EXEC CICS RETURN	EJECT *9900-ERR-EXIT.
END-EXEC.	*
EJECT *	* PURPOSE: ERROR CONDITION * SEND SCREEN * GO TO CICS RETURN W/ NEXT TRAN ID
PURPOSE: ENVIRONMENT NOT SETUP	*TRANSLATE ERROR CODE
9900-NO-ENVIR-SETUP. EXEC CICS SEND FROM (ENV-IT-UN-INIT-MSG) LENGTH (LENGTH OF ENV-IT-UN-INIT-MSG) ERASE END-EXEC	PERFORM 9999-CONVERT-ERROR-INFO. *WRITE ERROR MESSAGE PERFORM 9999-ERROR-WRITE.
EXEC CICS RETURN END-EXEC.	*RE-SEND MAIN MAP MOVE LOW-VALUES TO MAINO. MOVE -1 TO LTNUML.
EJECT*	MOVE 'F' TO MTP-SCREEN-IND.
PURPOSE: ERROR CONDITION	GO TO 0000-RETURN-MQMS. EJECT
9900-HANDLE-TRANSID. MOVE ERR-CICS-TRANIDERR TO ERR-CODE.	*

```
* PURPOSE: REPEATED MAPFAIL
                                                                         END-EXEC.
*--SET ERROR MESSAGE
                                                                   *--GET OUT
    MOVE MSG-ERR-MAPFAIL-REPEATED TO WS-ERROR-MESSAGE.
                                                                       EXEC CICS RETURN
    GO TO 9999-FATAL-ERR-EXIT.
                                                                          END-EXEC.
                                                                   * ERROR HANDLING CODE
9999-FATAL-FRR-FXIT.
                                                                   *-----
                                                                   * COPY
                                                                                   MOIERRCD.
* PURPOSE: ERROR EXIT - FOR REPEATED MAPFAIL / ABEND
                                                              /INCLUDE MQIERRCD
*--SEND MESSAGE
                                                                   *--ABEND MESSAGE SENT....JUST GET OUT
    EXEC CICS SEND FROM (WS-ERROR-MESSAGE)
                                                                        MOVE MSG-ERR-ABENDED TO WS-ERROR-MESSAGE.
       LENGTH (LENGTH OF WS-ERROR-MESSAGE) ERASE NOHANDLE
                                                                        GO TO 9999-FATAL-ERR-EXIT.
```

Sample program MQPECHO.Z

```
COPY COPYRSAP.
                                                                          05 FILLER
                                                                                                    PIC X(72) VALUE SPACES.
IDENTIFICATION DIVISION.
                                                                                                    PIC X(72) VALUE
                                                                          05 FILLER
                                                                           '5686-A06 '.
PROGRAM-ID. MQPECHO.
                                                                                                    PIC X(72) VALUE SPACES.
AUTHOR.
              TRM.
                                                                          05 FILLER
******************
                                                                          05 FILLER
                                                                                                    PIC X(72) VALUE
               T E S T ECHO
                                                                           '(C) Copyright IBM Corp. 1998
                                                                                                                  All Rights Reserve
           APPLICATION INTERFACE
                                                                          05 FILLER
                                                                                                    PIC X(72) VALUE SPACES.
                                                                          05 FILLER
                                                                                                    PIC X(72) VALUE
                                                                           'US Government Users Restricted Rights - Use, duplication or
                MQSeries for VSE/ESA
                                                                                                    PIC X(72) VALUE
* MOPECHO - IBM APPLICATION TEST PROGRAM TO ECHO MESSAGE FROM
                                                                           'disclosure restricted by GSA ADP Schedule Contract with IBM
                                                                          ' Corp.'.
           A QUEUE, SAY XXX, TO A QUEUE NAMED 'IBM.REPLY.QUEUE'.*
 PREREQUISITE:
                                                                     \star Debugging eyecatcher information for start of WORKING-STORAGE.
           1. SENDING QUEUE, A LOCAL QUEUE NAMED XXX, MUST BE
              DEFINED WITH
                                                                      01 WS-RWS-PROGRAM-NAME1
                                                                                                    PIC X(8).
                   TRIGGER ENAABLE: Y
                                                                      01 FILLER
                                                                                                    PIC X(16) VALUE
                                 : MQPECHO
                                                                          ' Version V2.1.0'.
                   PROGRAM ID
           2. SENDING QUEUE MUST BE ABLE TO TRIGGER MOPECHO
                                                                      01 WS-RWS-WHEN-COMPILED
              A. IF XXX HAS MESSAGES, STOP THEN START XXX
                                                                      01 FILLER
                                                                                                   PIC X(7) VALUE '====='.
              B. IF XXX DOESN'T HAVE ANY MESSAGES OR YOU WANT TO*
                 ECHO MORE MESSAGES THAN EXISTING ONES, THEN PUT*
                 SOME MESSAGES BY, EG, TST1 PUT 99 XXX
           3. DEFINE IBM.REPLY.QUEUE, IF IT DOES NOT EXIST
                                                                          COPY MOWTRACE.
 FUNCTIONS: 1. ACTIVATED VIA TRIGGER MECHANISM BY QUEUE XXX.
             2. READ QUEUE XXX TILL THERE IS NO MORE MESSAGE
                                                                      01 WS-WORK-FIELDS.
             3. ECHO READ MESSAGE INTO IBM.REPLY.QUEUE
                                                                          05 WS-MORE-FLAG
                                                                                                       PIC XX
                                                                                                                  VALUE SPACES.
                                                                           88 WS-MORE-DATA
                                                                                                                  VALUE SPACES.
 COPYBOOKS: MQIVALUE - IBM RETURN CODES.
                                                                           88 WS-NOMORE-DATA
                                                                                                                  VALUE 'Y'.
             MQIERR - ERROR COMMAREA
MQIERRC - ERROR COMMON CODES
                                                                         05 WS-DATA-LENGTH
                                                                                                       PIC S9(4) COMP VALUE ZERO.
             MQIERRCD - ERROR CODE
                                                                         05 WS-APPL-MSG-LENGTH
                                                                                                       PIC S9(8) COMP VALUE ZERO.
             MQICENV - ENVIRONMENT
                                                                         05 WS-ABSTIME
                                                                                                      PIC S9(15) COMP-3.
                                                                         05 WS-DATE.
                                                                                                      PIC 99 VALUE ZERO.
* CALLS
         : MQCONN - CONNECT
                                                                            10 WS-DATE-CC
             MQOPEN - OPEN
                                                                             10 WS-DATE-YYMMDD.
             MQPUT
                     - PUT
                                                                              12 WS-DATE-YY
                                                                                                      PIC 99 VALUE ZERO.
             MQGET - GET
MQCLOSE - CLOSE
                                                                              12 WS-DATE-MM
                                                                                                      PIC 99 VALUE ZERO.
                                                                              12 WS-DATE-DD
                                                                                                      PIC 99 VALUE ZERO.
             MQDISC - DISCONNECT
                                                                                                      PIC XX VALUE ZERO.
                                                                              12 FILLER
* CALLED BY: -- NONE --
                                                                         05 WS-UNPACK-TIME-9
                                                                                                      PIC 9(07) VALUE ZEROES.
                                                                         05 WS-UNPACK-TIME-X REDEFINES WS-UNPACK-TIME-9.
                                                                                                      PIC X(01).
* CHANGE SUMMARY:
                                                                             10 FILLER
                                                                             10 WS-TIME-HHMMSS.
                                                                                12 WS-TIME-HH
                                                                                                      PIC X(02).
ENVIRONMENT DIVISION.
                                                                                12 WS-TIME-MM
                                                                                                      PIC X(02).
CONFIGURATION SECTION.
                                                                                12 WS-TIME-SS
                                                                                                      PIC X(02).
                                                                         05 WS-FORMATTED-TIME.
                                                                              10 WS-FORMAT-TIME-HH
                                                                                                      PIC
                                                                                                          X(02) VALUE SPACES.
                                                                                                      PIC X(01) VALUE ':'.
                                                                             10 FILLER
WORKING-STORAGE SECTION.
                                                                             10 WS-FORMAT-TIME-MM
                                                                                                      PIC X(02) VALUE SPACES.
                                                                                                      PIC X(01) VALUE ':'.
   COPY COPYRWS.
                                                                             10 FILLER
                                                                             10 WS-FORMAT-TIME-SS
                                                                                                      PIC X(02) VALUE SPACES.
                                                                             WS-FORMATTED-DATE.
* COPYRIGHT WORKING STORAGE FOR COBOL MODULES
                                                                             10 WS-FORMAT-DATE-MM
                                                                                                      PIC X(02) VALUE SPACES.
    FILLER.
                                                                             10 FILLER
                                                                                                      PIC X(01) VALUE '/'.
                               PIC X(72) VALUE
                                                                             10 WS-FORMAT-DATE-DD
                                                                                                       PIC X(02) VALUE SPACES.
     'Licensed Materials - Property of IBM'.
                                                                             10 FILLER
                                                                                                      PIC X(01) VALUE '/'.
```

```
10 WS-FORMAT-DATE-YY
                              PIC X(02) VALUE SPACES.
                                                                     05 ERR-NO-ENVIRONMENT
                                                                                                  PIC 9(6) VALUE 900000.
*--DEFAULT ECHO READQUEUE/QM
                                                                     05 ERR-CICS-ERROR
                                                                                                  PIC 9(6) VALUE 800000.
                                                                     05 ERR-CICS-INVALID-REQ
    05 WS-READ-QM-QUEUE.
                                                                                                  PIC 9(6) VALUE 800010.
                               PIC X(48) VALUE SPACES.
                                                                                                  PIC 9(6) VALUE 800011.
      10 WS-QM-NAME
                                                                     05 ERR-CICS-ILLOGIC
                                                                                                  PIC 9(6) VALUE 800090.
      10 WS-Q-NAME
                               PIC X(48) VALUE
                                                                     05 ERR-CICS-ERROR-CHECKPOINT
      'QUEUE1'.
                                                                     05 ERR-CICS-ABEND
                                                                                                  PIC 9(6) VALUE 800099.
                                                                     05 ERR-CICS-FILE-NOTOPEN
                                                                                                  PIC 9(6) VALUE 801012.
*--DEFAULT ECHO RESPONSE OUEUE/OM
                                                                     05 FRR-CICS-DISABLE
                                                                                                  PIC 9(6) VALUE 801019.
    05 WS-RESPONSE-QM-QUEUE.
                                                                     05 ERR-CICS-NO-STORAGE
                                                                                                  PIC 9(6) VALUE 802000.
                                                                     05 ERR-CICS-LENGTH-ERR
                                 PIC X(48) VALUE SPACES.
      10 WS-R-QM-NAME
                                                                                                  PIC 9(6) VALUE 803001.
      10 WS-R-Q-NAME
                                 PIC X(48) VALUE
                                                                     05 ERR-CICS-MAPFAIL
                                                                                                  PIC 9(6) VALUE 808000.
      'IBM.REPLY.QUEUE'.
                                                                     05 ERR-CICS-PGMIDERR
                                                                                                  PIC 9(6) VALUE 809000.
                                                                     05 ERR-CICS-FILEID
05 ERR-CICS-NOFILE
                                                                                                  PIC 9(6) VALUE 809010.
*-----*
                                                                                                  PIC 9(6) VALUE 809011.
                                                                     05 ERR-CICS-IO-ERROR
                                                                                                  PIC 9(6) VALUE 809012.
                                                                                                  PIC 9(6) VALUE 809050.
                                                                     05 ERR-CICS-TRANIDERR
* ERROR MESSAGE FOR QUEUE
                                                                     05 ERR-COM-FREE-ERROR
                                                                                                  PIC 9(6) VALUE 501001.
*-----*
01 WS-ERROR-MESSAGE.
                                                                     05 ERR-COM-EIB-ERROR
                                                                                                  PIC 9(6) VALUE 501002.
                                                                                                  PIC 9(6) VALUE 501003.
                                                                     05 ERR-COM-STAT-ERROR
    05 FILLER
                               PIC X(5) VALUE
    'ECHO:'.
                                                                     05 FRR-COM-ALLOC-FRROR
                                                                                                  PIC 9(6) VALUE 501004.
                                                                                                  PIC 9(6) VALUE 501005.
    05 FILLER
                               PIC X(6) VALUE
                                                                     05 ERR-COM-ALLOC-RETRY
    ' OID -'.
                                                                     05 FRR-COM-CONN-FRROR
                                                                                                  PIC 9(6) VALUE 501006.
    05 WS-ERR-DISPLAY-QUEUE
                               PIC X(30) VALUE SPACES.
                                                                     05 ERR-COM-SEND-ERROR
                                                                                                  PIC 9(6) VALUE 501008.
                                PIC X(6) VALUE
                                                                     05 ERR-COM-RECV-RESP-ERR
                                                                                                  PIC 9(6) VALUE 501009.
    05 FILLER
                                                                     05 ERR-COM-RESP-TYPE
                                                                                                  PIC 9(6) VALUE 501010.
    05 WS-ERR-DISPLAY-CCODE
                                PIC 9(4) VALUE ZERO.
                                                                     05 ERR-COM-RESP-MSN
                                                                                                  PIC 9(6) VALUE 501011.
                                PIC X(6) VALUE
    05 FILLER
                                                                     05 ERR-COM-RESP-FATAL
                                                                                                  PIC 9(6) VALUE 501012.
     '.RC -'.
                                                                     05 ERR-COM-MSG-ERROR
                                                                                                  PIC 9(6) VALUE 501013.
    05 WS-ERR-DISPLAY-RCODE
                               PIC 9(4) VALUE ZERO.
                                                                     05 ERR-COM-BIG-INDIAN
                                                                                                  PIC 9(6) VALUE 501014.
                                                                                                  PIC 9(6) VALUE 501015.
                                                                     05 FRR-COM-TSH-FRROR
    05 WS-FUNCTION
                               PIC X(12) VALUE SPACES.
                                                                     05 ERR-COM-CCSID-ERROR
                                                                                                  PIC 9(6) VALUE 501016.
                                                                     05 ERR-COM-MSH-ERROR
                                                                                                  PIC 9(6) VALUE 501017.
                                                                     05 ERR-COM-MQX-ERROR
                                                                                                  PIC 9(6) VALUE 501018.
*----*
                                                                     05 ERR-COM-INIT-ERROR
                                                                                                  PIC 9(6) VALUE 501019.
                                                                     05 ERR-COM-FAP-ERROR
                                                                                                  PIC
                                                                                                      9(6) VALUE 501020.
*-----*
                                                                     05 ERR-COM-MSG-SIZE
                                                                                                  PIC 9(6) VALUE 501021.
                                                                     05 ERR-COM-WRAP-ERROR
                                                                                                  PIC 9(6) VALUE 501022.
                                                                     05 ERR-COM-MCP-DOWN
01 WS-ERR-INFO.
                                                                                                  PIC 9(6) VALUE 501023.
* COPY MQIERR.
                                                                     05 ERR-COM-DOWN
                                                                                                  PIC 9(6) VALUE 501024.
*-----*
                                                                     05 ERR-COM-NOT-FOUND
                                                                                                  PIC 9(6) VALUE 501025.
* - BEGIN - *** COPYBOOK: MQIERR *** - BEGIN - *
                                                                     05 ERR-COM-ERROR
                                                                                                  PIC 9(6) VALUE 501026.
                                                                     05 ERR-COM-BUSY
                                                                                                  PIC 9(6) VALUE 501027.
     ERROR MODULE CALLING PARAMETERS
                                                                     05 ERR-COM-RESYNC-ERROR
                                                                                                  PIC 9(6) VALUE 501028.
*-----*
                                                                     05 ERR-COM-STATUS-ERROR
                                                                                                  PIC 9(6) VALUE 501029.
                                                                     05 ERR-COM-LENGTH-ERROR
                                                                                                  PIC 9(6) VALUE 501030.
    02 ERR-HANDLER-COMMAREA.
                                                                     05 ERR-COM-MSG-PER-BATCH
                                                                                                  PIC 9(6) VALUE 501031.
       05 ERR-CURRENT-INFO.
                                                                     05 ERR-COM-MAX-TRANSM-SIZE
                                                                                                  PIC 9(6) VALUE 501032.
                                                                     05 ERR-COM-RESET-MSN
         10 ERR-COM-HANDLER
                               PIC X(48) VALUE SPACES.
                                                                                                  PIC 9(6) VALUE 501050.
                               PIC X(48) VALUE SPACES.
PIC X(8) VALUE SPACES.
PIC X(80) VALUE SPACES.
        10 ERR-QUEUE
        10 ERR-FILE
                                                                     05 ERR-INT-LINK-ERROR
                                                                                                  PIC 9(6) VALUE 400000.
        10 ERR-DETAIL
                                                                     05 ERR-INT-LINK-COM-SIZE
                                                                                                  PIC 9(6) VALUE 400001.
        10 ERR-DETAIL2
10 ERR-Q-CODE
10 FILLER
                              PIC X(80) VALUE SPACES.
                                                                                                  PIC 9(6) VALUE 400002.
                                                                     05 ERR-INT-LINK-COM-DATA
                               PIC S9(8) COMP VALUE ZERO.
PIC X(8) VALUE SPACES.
                                                                                                  PIC 9(6) VALUE 400003.
                                                                     05 ERR-INT-RETURN-ERROR
                                                                                                  PIC 9(6) VALUE 400010.
        10 FILLER
                                                                     05 FRR-INT-MOVE-FRROR
                                                                     05 ERR-INT-STRUC-MISSING
                                                                                                  PIC 9(6) VALUE 402000.
       05 ERR-RESULTS.
                                                                     05 ERR-INT-STRUC-ERROR
                                                                                                  PIC 9(6) VALUE 402090.
         10 ERR-CODE
                               PIC 9(6) VALUE ZERO.
                               PIC XX VALUE SPACES.
         10 FILLER
                                                                     05 ERR-LOGIC-NOT-SUPPORTED
                                                                                                  PIC 9(6) VALUE 300000.
                               PIC X(8) VALUE SPACES.
                                                                     05 ERR-LOGIC-STARTED-WRONG
                                                                                                  PIC 9(6) VALUE 300010.
         10 ERR-PROGRAM
                               PIC X(4) VALUE SPACES.
        10 ERR-TRANID
                                                                     05 ERR-LOGIC-REPEATED-FAILURE
                                                                                                  PIC 9(6) VALUE 300020.
                               PIC X(4) VALUE SPACES.
PIC S9(7) COMP-3 VALUE ZERO.
         10 ERR-TERMID
                                                                     05 ERR-LOGIC-LOCKS-EXCEEDED
                                                                                                  PIC 9(6) VALUE 300030.
                                                                                                  PIC 9(6) VALUE 301000.
        10 ERR-TASKNO
                                                                     05 ERR-LOGIC-MISSING-RECORD
                               PIC S9(15) COMP-3 VALUE ZERO.
                                                                     05 ERR-LOGIC-RECORD-DUPLICATED PIC 9(6) VALUE 301010.
         10 FRR-ARSTIME
                                                                                                  PIC 9(6) VALUE 309010.
                                                                     05 ERR-LOGIC-Q-CKP-MISSING
                               PIC XX VALUE SPACES.
         10 FRR-DEBUG-FIREN
         10 ERR-DEBUG-EIBRCODE
                               PIC X(6) VALUE LOW-VALUES.
                                                                     05 ERR-PROC-SYSTEM-STOPPED
                                                                                                  PIC 9(6) VALUE 100000.
         10 ERR-DEBUG-EIBRSRCE
                               PIC X(8) VALUE LOW-VALUES.
                                                                     05 ERR-PROC-SYSTEM-ACTIVE
                                                                                                  PIC 9(6) VALUE 100010.
         10 ERR-DEBUG-EIBRESP
                               PIC S9(8) COMP VALUE ZEROS.
                                                                     05 ERR-PROC-SYS-START-NOQDR
                                                                                                  PIC
                                                                                                      9(6) VALUE 100011.
         10 ERR-DEBUG-EIBRESP2
                               PIC S9(8) COMP VALUE ZEROS.
                                                                     05 ERR-PROC-SYS-START-MAXQDR
                                                                                                  PIC
                                                                                                      9(6) VALUE 100012.
                               PIC X(4) VALUE LOW-VALUES.
         10 ERR-DEBUG-EIBERRCD
                                                                     05 ERR-PROC-SYS-START-MAXCOM
                                                                                                  PIC
                                                                                                      9(6) VALUE 100013.
        10 ERR-DEBUG-ABEND
                               PIC X(4) VALUE SPACES.
                                                                     05 ERR-PROC-SYS-START-NOSYS
                                                                                                  PIC
                                                                                                      9(6) VALUE 100090.
        10 FILLER
                               PIC X(12) VALUE SPACES.
                                                                     05 ERR-PROC-Q-EXCEEDED-DEPTH
                                                                                                  PIC
                                                                                                      9(6) VALUE 101000.
                                                                     05 ERR-PROC-O-CONCURRENT-UPD
                                                                                                  PIC 9(6) VALUE 101010.
                                                                     05 ERR-PROC-Q-NOTFOUND
                                                                                                  PIC 9(6) VALUE 101015.
* - END - *** COPYBOOK: MQIERR *** - END - *
                                                                     05 ERR-PROC-O-STOPPED
                                                                                                  PIC 9(6) VALUE 101090.
                                                                     05 ERR-PROC-Q-DISABLED
*-----*
                                                                                                  PIC 9(6) VALUE 101091.
* COPY MQIERRC.
                                                                     05 ERR-PROC-QSN-LIMIT-REACHED
                                                                                                  PIC 9(6) VALUE 102090.
                                                                     05 ERR-PROC-FILE-SPACE-PUT
                                                                                                  PIC 9(6) VALUE 102091.
                                                                     05 ERR-PROC-FILE-SPACE
                                                                                                  PIC 9(6) VALUE 102092.
* IBM MQSERIES COMMON ERROR CODES
                                                                     05 ERR-PROC-DUAL-Q-ERROR
                                                                                                  PIC 9(6) VALUE 104021.
01 MSG-ERROR-MESSAGES.
```

```
05 ERR-PROC-DUAL-Q-FILE
                                  PIC 9(6) VALUE 104022.
    05 ERR-PROC-DUAL-Q-LOGIC
                                  PIC 9(6) VALUE 104023.
                                                                            05 ENV-PRODUCT-RUNTIME
                                                                                                         PIC X(4) VALUE 'MQM '.
    05 ERR-PROC-TRIGGER-ERROR
                                   PIC 9(6) VALUE 105090.
                                                                              88 ENV-PRODUCT-RT-MQM
                                                                                                         VALUE 'MQM '.
    05 ERR-PROC-TRIGGER-DATA
                                   PIC
                                       9(6) VALUE 105091.
    05 ERR-PROC-NOT-AUTHORIZED
                                   PIC 9(6) VALUE 109000.
                                                                            05 ENV-LANG-INFO.
                                                                               10 ENV-LANGUAGE-FILE-CODE PIC 99 VALUE 01.
10 ENV-LANGUAGE PIC X(24)
    05 ERR-WARN-SYS-STARTED-W-ERR
                                 PIC 9(6) VALUE 010000.
    05 ERR-WARN-SYS-STARTED-W-FILER PIC
                                       9(6) VALUE 010001.
                                                                                                         VALUE 'ENGLISH'.
    05 ERR-WARN-SYS-STARTED-W-COMER PIC
                                       9(6) VALUE 010002.
                                                                            05 ENV-DATE-FORMAT
                                                                                                         PIC 99 VALUE 01.
    05 ERR-WARN-SYS-STARTED-W-CHANG PIC
                                       9(6) VALUE 010003.
                                                                              88 ENV-DATE-MMDDYY
                                                                                                                 VALUE 01.
                                                                              88 FNV-DATE-YYMMDD
                                                                                                                 VALUE 02.
    05 ERR-WARN-COM-CONNECT
                                   PIC
                                       9(6) VALUE 005000.
                                                                              88 ENV-DATE-YYDDMM
                                                                                                                 VALUE 03.
    05 ERR-WARN-COM-OPENED
                                   PIC
                                       9(6) VALUE 005001.
                                                                              88 ENV-DATE-YYDDD
                                                                                                                 VALUE 04.
    05 ERR-WARN-COM-OUEUE-OPENED
                                   PIC
                                       9(6) VALUE 005002.
                                                                              88 ENV-DATE-DDMMYY
                                                                                                                 VALUE 05.
    05 ERR-WARN-COM-LU62-CONNECT
                                   PIC
                                       9(6) VALUE 005003.
    05 ERR-WARN-COM-RECEIVER-ALLOC PIC 9(6) VALUE 005004.
    05 ERR-WARN-COM-QUEUE-EMPTY
                                   PIC
                                       9(6) VALUE 005005.
                                                                         03 ENV-DATA-FOR-TRAN.
    05 ERR-WARN-COM-QUEUE-CLOSED
                                   PIC
                                       9(6) VALUE 005006.
    05 ERR-WARN-COM-DISC
                                   PIC 9(6) VALUE 005007.
                                                                            05 ENV-MASTER-TERMINAL-TRAN.
    05 ERR-WARN-COM-SHUT
                                   PIC
                                       9(6) VALUE 005008.
                                                                                                         PIC X(4) VALUE 'MQMT'.
                                                                               10 FNV-MT-MASTER-TASK-ID
    05 ERR-WARN-COM-SHUT-SENT
                                                                                                         PIC X(4) VALUE 'MQMC'.
                                   PIC 9(6) VALUE 005009.
                                                                               10 ENV-MT-CONFIG-TASK-ID
                                                                               10 ENV-MT-MONITOR-TASK-ID
                                                                                                         PIC X(4) VALUE 'MQMM'.
    05 FRR-FUNCTION-STARTED
                                   PIC 9(6) VALUE 000100.
                                                                               10 ENV-MT-OPER-TASK-ID
                                                                                                         PIC X(4) VALUE 'MQMO'.
    05 ERR-FUNCTION-DONE
                                   PIC 9(6) VALUE 001000.
                                                                               10 ENV-MT-DISP-TASK-ID
                                                                                                          PIC X(4) VALUE 'MQBQ'.
    05 ERR-FUNCTION-NOT-DONE
                                   PIC 9(6) VALUE 001090.
                                                                               10 ENV-MT-QUEUE-TASK-ID
                                                                                                          PIC X(4) VALUE 'MQMQ'.
                                                                               10 ENV-MT-QUEUEI-TASK-ID
                                                                                                         PIC
                                                                                                              X(4) VALUE 'MQDQ'.
    05 ERR-WARN-SYS-STARTED
                                   PIC 9(6) VALUE 000000.
                                                                                                          PIC
                                                                                                              X(4) VALUE 'MOMH'.
                                                                               10 ENV-MT-COM-TASK-ID
                                                                               10 ENV-MT-COMI-TASK-ID
                                                                                                         PIC X(4) VALUE 'MQDH'.
                                                                                                         PIC X(4) VALUE 'MQMS'.
    05 SYNCH-MSN-ERROR
                                    PIC 9(6)
                                               VALUE 3.
                                                                               10 ENV-MT-SYS-TASK-ID
        SYNCH-MSG-DUP
                                    PIC 9(6)
                                               VALUE 4.
                                                                               10 FNV-MT-SYST-TASK-ID
                                                                                                         PIC X(4) VALUE 'MQDS'.
    05
        LU62-FREE-ERROR
                                               VALUE 10.
                                                                                                         PIC X(4) VALUE 'MQQM'.
                                    PIC 9(6)
                                                                               10 ENV-MT-MONO-TASK-ID
    05
                                    PIC 9(6)
        IU62-FIR-FRROR
                                               VALUE 11.
                                                                                                         PIC X(4) VALUE 'MQCM'.
                                                                               10 ENV-MT-MONC-TASK-ID
    05
                                   PIC 9(6)
                                                                                                              X(4) VALUE 'MQMA'.
    05
        LU62-STAT-ERROR
                                               VALUE 12.
                                                                               10 ENV-MT-SS-TASK-ID
                                                                                                         PIC
                                                                                                         PIC X(4) VALUE 'MQMB'.
    05
        LU62-ALLOC-ERROR
                                    PIC 9(6)
                                               VALUE 13.
                                                                               10 ENV-MT-SC-TASK-ID
    05
        LU62-ALLOC-RETRY-ERROR
                                    PIC 9(6)
                                               VALUE 14.
                                                                               10 ENV-MT-SI-TASK-ID
                                                                                                         PIC
                                                                                                              X(4) VALUE 'MQMI'.
        LU62-CONN-ERROR
                                    PIC 9(6)
                                               VALUE 15.
                                                                               10 ENV-MT-SR-TASK-ID
                                                                                                         PIC X(4) VALUE 'MQMR'.
    05
                                                                               10 ENV-MT-SD-TASK-ID
        LU62-SEND-ERROR
                                    PIC 9(6)
                                               VALUE 16.
                                                                                                              X(4) VALUE 'MQMD'.
    05
                                                                                                         PIC
                                    PIC 9(6)
        LU62-RECV-RESP-ERROR
                                               VALUE 17.
                                                                               10 FILLER
                                                                                                         PIC X(4) VALUE SPACES.
                                    PIC 9(6)
        INVLD-RESP-TYPE
                                                VALUE 23.
                                                                                                              X(4) VALUE SPACES.
                                                                               10 FILLER
                                                                                                          PIC
                                                                                                         PIC X(4) VALUE SPACES.
    05
        INVLD-RESP-MSN
                                    PIC 9(6)
                                               VALUE 24.
                                                                               10 FILLER
        FATAL-RESP-TYPE
                                    PIC 9(6)
                                               VALUE 25.
    05
                                   PIC 9(6)
        RECOVERABLE-RESP-TYPE
                                               VALUE 26.
                                                                            05 ENV-INTERNAL-ITEMS-TRAN.
    05
        PARSER-MSN-FRROR
                                    PIC 9(6)
                                               VALUE 29.
                                                                                                         PIC X(4) VALUE 'MQSM'.
    05
                                                                               10 ENV-II-MONITOR
                                               VALUE 30.
    05
        PARSER-TYPE-ERROR
                                    PIC 9(6)
                                                                               10 ENV-II-M-RECOVERY
                                                                                                         PIC X(4) VALUE 'MQSR'.
                                                                                                         PIC X(4) VALUE 'MQSQ'.
    05
        PARSER-PDM-ERROR
                                    PIC 9(6)
                                               VALUE 31.
                                                                               10 ENV-II-Q-RECOVERY
    05
        PARSER-SID-ERROR
                                   PIC 9(6)
                                               VALUE 32.
                                                                               10 ENV-II-START-STOP
                                                                                                         PIC X(4) VALUE 'MQSS'.
        PARSER-PN-ERROR
                                    PIC 9(6)
                                               VALUE 33.
                                                                               10 ENV-II-TRAN-AIP2
                                                                                                          PIC X(4) VALUE 'MQ02'.
        PARSER-KEY-ERROR
                                    PIC 9(6)
                                               VALUE 34.
    05
                                                                               10 ENV-II-TRAN-COM-CHECKP
                                                                                                          PIC
                                                                                                              X(4) VALUE 'MQCP'.
                                    PIC 9(6)
                                                                                                              X(4) VALUE 'MQQD'.
        PARSER-APID-ERROR
                                               VALUE 35.
                                                                               10 ENV-II-TRAN-QUE-DELETE
                                                                                                         PIC
                                    PIC 9(6)
        PARSER-ORG-DT-ERROR
                                               VALUE 38.
                                                                               10 ENV-II-TRAN-QUE-DEL-ALL PIC
                                                                                                              X(4) VALUE 'MQQA'.
                                                                                                              X(4) VALUE SPACES.
        PARSER-ORIG-MSN-ERROR
                                    PIC 9(6)
                                               VALUE 39.
    05
                                                                               10 FILLER
                                                                                                          PIC
        PARSER-BODY-ERROR
                                    PIC 9(6)
                                               VALUE 40.
                                                                                                              X(4) VALUE SPACES.
    0.5
                                                                               10 FILLER
                                                                                                          PIC
        PARSER-STATUS-ERROR
                                    PIC 9(6)
                                               VALUE 41.
    05
                                                                               10 FILLER
                                                                                                          PIC X(4) VALUE SPACES.
        PARSER-LENGTH-ERROR
                                    PIC 9(6)
                                               VALUE 42.
    05
                                   PIC 9(6)
    05
        MCCONN-ERROR
                                               VALUE 51.
                                    PIC 9(6)
    05
        MOOPEN-ERROR
                                               VALUE 52.
                                                                         03 ENV-DATA-FOR-PROGRAMS.
    05
        MOGET-ERROR
                                   PIC 9(6)
                                               VALUE 53.
        MQPUT-ERROR
                                    PIC 9(6)
                                               VALUE 54.
                                                                            05 ENV-MASTER-TERMINAL-PROGRAMS.
    05
        MQPT1-ERROR
                                    PIC 9(6)
                                               VALUE 55.
    05
                                                                               10 ENV-MT-MASTER-PROGRAM
                                                                                                          PIC
                                                                                                              X(8) VALUE 'MQPMTP'.
                                    PIC 9(6)
        MOCLOSE-ERROR
                                               VALUE 56.
                                                                               10 ENV-MT-CONFIG-PROGRAM
                                                                                                              X(8) VALUE 'MQPMCFG'.
                                                                                                          PIC
        MQDISC-ERROR
                                    PIC 9(6)
                                                VALUE 57.
                                                                               10 ENV-MT-MONITOR-PROGRAM
                                                                                                              X(8) VALUE 'MOPMMON'.
                                                                                                         PIC
        QM-OTHER-ERROR
                                    PIC 9(6)
                                                                               10 ENV-MT-OPER-PROGRAM
                                                                                                              X(8) VALUE 'MQPMOPR'.
    05
                                               VALUE 60.
                                                                                                          PIC
        RECV-RETURN-LON-STATUS
                                    PIC 9(6)
                                               VALUE 80.
    05
                                                                               10 FNV-MT-DISP-PROGRAM
                                                                                                          PIC X(8) VALUE 'MQPDISP'.
        RECV-RETURN-LON-TYPE
                                                                               10 ENV-MT-QUEUE-PROGRAM
                                                                                                              X(8) VALUE 'MQPMQUE'.
                                    PIC 9(6)
    05
                                               VALUE 81.
                                                                                                          PIC
        SIDRC-RETURN-MLP-FORMAT
                                    PIC 9(6)
                                               VALUE 91.
                                                                                                         PIC X(8) VALUE 'MQPMQUE'.
                                                                               10 ENV-MT-QUEUEI-PROGRAM
                                                                                                              X(8) VALUE 'MQPMCOM'.
                                                                               10 ENV-MT-COM-PROGRAM
                                                                                                          PIC
*----*
                                                                               10 ENV-MT-COMI-PROGRAM
                                                                                                          PIC X(8) VALUE 'MQPMCOM'.
                                                                               10 ENV-MT-SYS-PROGRAM
                                                                                                          PIC
                                                                                                              X(8) VALUE 'MQPMSYS'.
*-----*
                                                                               10 ENV-MT-SYSI-PROGRAM
                                                                                                          PIC
                                                                                                              X(8) VALUE 'MQPMSYS'.
                                                                               10 ENV-MT-MONO-PROGRAM
                                                                                                          PIC
                                                                                                              X(8) VALUE 'MQPMMOQ'.
                                                                               10 ENV-MT-MONC-PROGRAM
                                                                                                          PTC
                                                                                                              X(8) VALUE 'MQPMMOC'.
01 WS-ENVIR-INFO.
                                                                               10 ENV-MT-SS-PROGRAM
                                                                                                              X(8) VALUE 'MQPMSS'.
                                                                                                          PIC
                                                                                                              X(8) VALUE 'MQPMSC'.

    COPY MOICENV.

                                                                               10 ENV-MT-SC-PROGRAM
                                                                                                         PIC
                                                                               10 ENV-MT-SI-PROGRAM
                                                                                                         PIC X(8) VALUE 'MQPMSI'.
* - BEGIN - *** COPYBOOK: MQICENV *** - BEGIN - *
                                                                               10 ENV-MT-SR-PROGRAM
                                                                                                              X(8) VALUE 'MQPMMSN'.
                                                                                                          PIC
                                                                                                              X(8) VALUE 'MQPMDEL'.
*----*
                                                                               10 ENV-MT-SD-PROGRAM
                                                                                                         PIC
* ENVIRONMENT VALUE - SYSTEM (ENV)
                                                                               10 ENV-MT-CMD-PROGRAM
                                                                                                          PIC
                                                                                                              X(8) VALUE 'MQPCMD'.
                                                                                                              X(8) VALUE SPACES.
*-----*
                                                                               10 FILLER
                                                                                                          PIC
                                                                               10 FILLER
                                                                                                          PIC
                                                                                                              X(8) VALUE SPACES.
    02 ENV-DEFINITION.
    03 ENV-DATA-FOR-SYSTEM.
                                                                            05 ENV-INTERNAL-ITEMS-PROGRAMS.
       05 ENV-PRODUCT-INSTALLED
                                    PIC X(4) VALUE 'MQM '.
                                                                               10 ENV-II-LINK-ERROR
                                                                                                         PIC X(8) VALUE 'MQPERR '.
```

VALUE 'MQM '.

88 ENV-PRODUCT-MQM

```
PIC X(8) VALUE 'MQPEIB1 '.
          10 ENV-II-LINK-EIB1
                                                                   ** FILE NAME:
                                                                                       CMOTMV
                                                                                                                               **
                                    PIC X(8) VALUE 'MQPAIPO '.
          10 ENV-II-LINK-AIPO
                                                                                                                               **
          10 ENV-II-LINK-AIP1
                                    PIC X(8) VALUE 'MQPAIP1 '.
                                                                     DESCRIPTIVE NAME: COBOL copy file for MQTM structure
                                                                                                                               **
                                    PIC X(8) VALUE 'MQPAIP2 '.
                                                                                                                               **
          10 ENV-II-LINK-AIP2
                                                                      VERSION 1.3.0
                                                                                                                               **
                                    PIC X(8) VALUE 'MQPECHO '.
          10 ENV-II-LINK-ECHO
          10 ENV-II-LINK-FINDQ
                                    PIC X(8) VALUE 'MQPFINDQ'.
                                                                      FUNCTION:
                                                                                       This file declares the MQTM structure,
                                    PIC X(8) VALUE 'MQPQUE1 '.
                                                                                       which forms part of the IBM Message
          10 ENV-II-LINK-OUE1
                                                                                                                               **
                                                                   **
                                    PIC X(8) VALUE 'MQPQUE2 '.
          10 FNV-II-LINK-OUF2
                                                                   **
                                                                                       Oueue Interface (MOI).
                                                                                                                               **
                                    PIC X(8) VALUE 'MQPINIT1'.
          10 ENV-II-LINK-INIT1
                                        X(8) VALUE 'MQPINIT2'.
                                                                   ******************
          10 ENV-II-LINK-INIT2
                                    PIC
          10 ENV-II-LINK-SSQ
                                    PIC X(8) VALUE 'MQPSSQ '.
          10 ENV-II-LINK-SCHK
                                    PIC
                                        X(8) VALUE 'MQPSCHK '.
                                                                       MQTM structure
                                        X(8) VALUE 'MQPSREC '.
          10 ENV-II-LINK-SREC
                                    PIC
                                                                    10 MQTM.
          10 ENV-II-LINK-QRECOVERY
                                    PIC
                                        X(8) VALUE 'MQPQREC '.
                                                                       Structure identifier
                                        X(8) VALUE 'MQPSEND '.
          10 ENV-II-LINK-SENDER
                                                                     15 MQTM-STRUCID
                                                                                        PIC X(4) VALUE 'TM '.
                                    PIC
          10 ENV-II-LINK-RECIEVER
                                    PIC
                                        X(8) VALUE 'MQPRECV '.
                                                                        Structure version number
                                        X(8) VALUE 'MQPCCKPT'.
          10 ENV-II-LINK-COM-CHECKP
                                    PIC
                                                                     15 MQTM-VERSION PIC S9(9) BINARY VALUE 1.
          10 ENV-II-LINK-QUE-DELETE
                                    PIC X(8) VALUE 'MQPQDEL'.
                                                                        Name of triggered queue
          10 ENV-II-LINK-SET-MAP
                                        X(8) VALUE 'MQPSMAP'.
                                                                     15 MQTM-QNAME.
                                    PIC
                                    PIC X(8) VALUE 'MOPLU21'.
                                                                       25 MQI-PROC-LOCAL-QUEUE-NAME PIC X(48) VALUE SPACE.
          10 ENV-II-LINK-LU21
                                        X(8) VALUE 'MQPLU33'.
          10 ENV-II-LINK-LU33
                                    PIC
                                    PIC X(8) VALUE SPACES.
          10 FILLER
                                                                        Name of process object
          10 FILLER
                                    PIC X(8) VALUE SPACES.
                                                                     15 MQTM-PROCESSNAME PIC X(48) VALUE SPACES.
          10 FILLER
                                    PIC X(8) VALUE SPACES.
                                                                        Trigger data
    03 ENV-DATA-FOR-MAPS.
                                                                     15 MQTM-TRIGGERDATA PIC X(64) VALUE SPACES.
                                                                      15 MQTM-TRIGGERDATA-RED REDEFINES MQTM-TRIGGERDATA.
       05 ENV-MASTER-TERMINAL-MAPS.
                                                                       25 MQI-PROC-TRANS-ID
                                                                                                   PIC X(4).
          10 ENV-MT-MASTER-MAPSCREEN PIC X(8) VALUE 'MQMMTP'
                                                                       25 MQI-PROC-PROGRAM-ID
                                                                                                   PIC X(8).
          10 ENV-MT-CONFIG-MAPSCREEN PIC X(8) VALUE 'MQMMCFG'.
          10 ENV-MT-MONITOR-MAPSCREEN PIC X(8) VALUE 'MQMMMON'.
                                                                       25 MOI-PROC-TRIGGER-EVENT
                                                                                                   PIC X.
                                                                                                       VALUE 'F'.
                                    PIC X(8) VALUE 'MQMMOPR'.
          10 FNV-MT-OPER-MAPSCREEN
                                                                         88 MOI-PROC-TRIGGER-FIRST
                                                                                                       VALUE 'E'.
          10 ENV-MT-DISP-MAPSCREEN
                                    PIC X(8) VALUE 'MQMDISP'.
                                                                         88 MQI-PROC-TRIGGER-EVERY
                                        X(8) VALUE 'MQMMQUE'.
          10 ENV-MT-QUEUE-MAPSCREEN
                                    PIC
          10 ENV-MT-QUEUEI-MAPSCREEN PIC X(8) VALUE 'MQMMQUE'.
                                                                       Application type
          10 ENV-MT-COM-MAPSCREEN
                                    PIC
                                        X(8) VALUE 'MQMMCOM'.
                                                                     15 MQTM-APPLTYPE
                                                                                        PIC S9(9) BINARY VALUE 0.
          10 ENV-MT-COMI-MAPSCREEN
                                    PIC
                                        X(8) VALUE 'MQMMCOM'.
                                                                        Application identifier
                                        X(8) VALUE 'MQMMSYS'.
                                                                     15 MQTM-APPLID
                                                                                        PIC X(256) VALUE SPACES.
          10 ENV-MT-SYS-MAPSCREEN
                                    PIC
                                        X(8) VALUE 'MQMMSYS'.
          10 ENV-MT-SYSI-MAPSCREEN
                                    PIC
                                                                        Environment data
          10 ENV-MT-MONQ-MAPSCREEN
                                    PIC X(8) VALUE 'MQMMMOQ'.
                                                                    15 MQTM-ENVDATA
                                                                                         PIC X(128) VALUE SPACES.
          10 ENV-MT-MONC-MAPSCREEN
                                    PIC X(8) VALUE 'MQMMMOC'.
                                                                       User data
                                                                     15 MQTM-USERDATA PIC X(128) VALUE SPACES.
15 MQTM-USERDATA-RED REDEFINES MQTM-USERDATA.
                                    PIC X(8) VALUE 'MQMMSS'.
          10 FNV-MT-SS-MAPSCREEN
                                        X(8) VALUE 'MQMMSC'.
          10 ENV-MT-SC-MAPSCREEN
                                    PIC
                                    PIC X(8) VALUE 'MQMMSI'.
                                                                       25 MQI-PROC-CHANNEL-NAME
          10 ENV-MT-SI-MAPSCREEN
                                                                                                   PIC X(20).
          10 ENV-MT-SR-MAPSCREEN
                                    PIC
                                        X(8) VALUE 'MQMMMSN'.
          10 ENV-MT-SD-MAPSCREEN
                                    PIC
                                        X(8) VALUE 'MQMMDEL'.
          10 FILLER
                                    PIC
                                        X(8) VALUE SPACES.
                                    PIC X(8) VALUE SPACES.
          10 FILLER
          10 FILLER
                                    PIC X(8) VALUE SPACES.
                                                                    01 MQI-VALUES.
                                                                        COPY CMQV.
    03 ENV-DATA-FOR-CONSTANTS.
                                                                   *********************
                                    PIC X(8) VALUE 'MQFCNFG'.
       05 ENV-CONFIG-DDNAME
                                                                   ** FILE NAME:
                                                                                       CMQV
                                                                                                                              **
       05 ENV-SYSTEM-NUMBER
                                    PIC 9(4) VALUE 1.
                                                                                                                              **
       05 ENV-MASTER-TERMINAL-CONS.
                                                                   ** DESCRIPTIVE NAME: COBOL copy file for MQI constants
                                                                                                                              **
          10 ENV-MT-TITLE
                                    PIC X(40) VALUE
          IBM MQSeries for VSE/ESA Version 2 '.
                                                                   ** VERSION 1.3.0
                                                                                                                               **
       05 ENV-INTERNAL-ITEMS-CONS.
                                                                      FUNCTION:
                                                                                       This file declares the constants
                                                                                       which form part of the IBM Message
          10 ENV-II-ERROR-TD
                                    PIC X(4) VALUE 'MQER'.
                                    PIC X(4) VALUE 'CSMT'.
          10 ENV-II-ERROR-CSMT
                                                                   **
                                                                                       Queue Interface (MQI).
                                    PIC X(8) VALUE 'MQTAQM'.
          10 ENV-II-SYSTEM-ANCHOR
          10 FNV-II-SYSTEM-PREFIX
                                    PIC X(4) VALUE 'MQI '.
                                                                   **********************
                                    PIC X(4) VALUE 'MQ??'.
          10 FNV-TT-DUMPCODE
                                    PIC X(8) VALUE 'MQPINIT1'.
          10 ENV-II-ENQ-INIT1
                                                                   ************************
          10 ENV-II-SYSTEM-ENVIR
                                    PIC X(8) VALUE 'MQTENV '.
                                                                   ** Values Related to MQDLH Structure
          10 ENV-IT-UN-INIT-MSG
                                    PIC X(80) VALUE
                                                                   ************************
      'MQ900000: MQSERIES VSE ENVIRONMENT not initialized.'.
                                                                   ** Structure Identifier
          10 FILLER
                                    PIC X(80) VALUE SPACES.
                                                                    10 MQDLH-STRUC-ID PIC X(4) VALUE 'DLH '.
                                                                       Structure Version Number
* - END - *** COPYBOOK: MQICENV ***
                                             - END - *
                                                                    10 MQDLH-VERSION-1 PIC S9(9) BINARY VALUE 1.
             .....*
* USER PROCESS DEFINITON
                                                                   ** Values Related to MQGMO Structure
                                                                   *******************
01 WS-PROC.
     COPY CMQTMV.
                                                                       Structure Identifier
                                                                     10 MQGMO-STRUC-ID PIC X(4) VALUE 'GMO '.
```

```
** Coded Character-Set Identifier
** Structure Version Number
                                                                              10 MQCCSI-Q-MGR PIC S9(9) BINARY VALUE 0.
 10 MQGMO-VERSION-1 PIC S9(9) BINARY VALUE 1.
                                                                            ** Persistence Values
                                                                                                             PIC S9(9) BINARY VALUE 1.
** Get-Message Options
                                                                              10 MQPER-PERSISTENT
                                                                              10 MQPER-PERSISTENCE-AS-Q-DEF PIC S9(9) BINARY VALUE 2.
 10 MQGMO-WAIT
                                     PIC S9(9) BINARY VALUE 1.
  10 MQGMO-NO-WAIT
                                     PIC S9(9) BINARY VALUE 0.
  10 MQGMO-BROWSE-FIRST
                                    PIC S9(9) BINARY VALUE 16.
PIC S9(9) BINARY VALUE 32.
                                                                            ** Message Id Value
                                                                             10 MQMI-NONE PIC X(24) VALUE LOW-VALUES.
  10 MOGMO-BROWSE-NEXT
  10 MQGMO-ACCEPT-TRUNCATED-MSG PIC S9(9) BINARY VALUE 64. PIC S9(9) BINARY VALUE 8.
 10 MQGMO-SET-SIGNAL
10 MQGMO-SYNCPOINT
10 MQGMO-NO-SYNCPOINT
10 MQGMO-MSG-UNDER-CURSOR
                                                                            ** Correllation Id Value
                                     PIC S9(9) BINARY VALUE 2.
                                                                             10 MQCI-NONE PIC X(24) VALUE LOW-VALUES.
                                     PIC S9(9) BINARY VALUE 4.
                                    PIC S9(9) BINARY VALUE 256.
PIC S9(9) BINARY VALUE 512.
  10 MQGMO-LOCK
                                     PIC S9(9) BINARY VALUE 1024.
  10 MQGMO-UNLOCK
                                                                            ** Values Related to MOOD Structure
   Wait Interval
 10 MQWI-UNLIMITED PIC S9(9) BINARY VALUE -1.
                                                                                Structure Identifier
                                                                              10 MQOD-STRUC-ID PIC X(4) VALUE 'OD '.
                                                                               Structure Version Number
                                                                              10 MQOD-VERSION-1 PIC S9(9) BINARY VALUE 1.
** Values Related to MQMD Structure
** Object Types
                                                                              10 MQOT-Q PIC S9(9) BINARY VALUE 1.
** Structure Identifier
 10 MQMD-STRUC-ID PIC X(4) VALUE 'MD '.
** Structure Version Number
 10 MQMD-VERSION-1 PIC S9(9) BINARY VALUE 1.
                                                                            ** Values Related to MQPMO Structure
                                                                            **********************
** Report Options
 10 MQRO-NONE PIC S9(9) BINARY VALUE 0.
                                                                            ** Structure Identifier
                                                                              10 MQPMO-STRUC-ID PIC X(4) VALUE 'PMO '.
** Message Types
 10 MQMT-REQUEST PIC S9(9) BINARY VALUE 1.
10 MQMT-REPLY PIC S9(9) BINARY VALUE 2.
                                                                            ** Structure Version Number
                                                                             10 MQPMO-VERSION-1 PIC S9(9) BINARY VALUE 1.
  10 MQMT-DATAGRAM PIC S9(9) BINARY VALUE 8.
  10 MQMT-REPORT PIC S9(9) BINARY VALUE 4.
                                                                            ** Put-Message Options
                                                                             10 MQPMO-SYNCPOINT
                                                                                                             PIC S9(9) BINARY VALUE 2.
                                                                              10 MQPMO-NO-SYNCPOINT
                                                                                                            PIC S9(9) BINARY VALUE 4.
** Expiry Value
 10 MQEI-UNLIMITED PIC S9(9) BINARY VALUE -1.
                                                                            *********************
** Feedback Values
                                                                            ** Values Related to MOTM Structure
 10 MQFB-NONE
                       PIC S9(9) BINARY VALUE 0.
                                                                            *******************
                       PIC S9(9) BINARY VALUE 256.
  10 MQFB-SYSTEM-FIRST PIC S9(9) BINARY VALUE 1.
                                                                            ** Structure Identifier
  10 MQFB-SYSTEM-LAST PIC S9(9) BINARY VALUE 65535.
10 MQFB-APPL-FIRST PIC S9(9) BINARY VALUE 65536.
                                                                             10 MQTM-STRUC-ID PIC X(4) VALUE 'TM '.
  10 MQFB-APPL-LAST PIC S9(9) BINARY VALUE 999999999.
                                                                                Structure Version Number
                                                                             10 MQTM-VERSION-1 PIC S9(9) BINARY VALUE 1.
* format
 10 MOFMT-NONE
                                 PIC X(8) VALUE SPACES.
  10 MQFMT-DEAD-LETTER-Q-HEADER PIC X(8) VALUE 'MQDLQH'.
10 MQFMT-TRIGGER PIC X(8) VALUE 'MQTRIG'.
                                                                            *******************
  10 MQFMT-TRIGGER
                                                                           ** Values Related to MQCLOSE Call
  10 MQFMT-XMIT-Q-HEADER
                                  PIC X(8) VALUE 'MQXMIT'.
                                                                            ********************
                                                                            ** Close Options
** Encoding Value
 10 MQENC-NATIVE PIC S9(9) BINARY VALUE 785.
                                                                             10 MQCO-NONE PIC S9(9) BINARY VALUE 0.
** Encoding Masks
 10 MQENC-INTEGER-MASK PIC S9(9) BINARY VALUE 15.
 10 MQENC-DECIMAL-MASK PIC S9(9) BINARY VALUE 240.
10 MQENC-FLOAT-MASK PIC S9(9) BINARY VALUE 3840.
                                                                            ** Values Related to MQINQ Call
                                                                            ******************
  10 MQENC-RESERVED-MASK PIC S9(9) BINARY VALUE -4096.
                                                                               Character-Attribute Selectors
** Encodings for Binary Integers
                                                                             10 MQCA-BASE-Q-NAME PIC S9(9) BINARY VALUE 2002.
  10 MQENC-INTEGER-UNDEFINED PIC S9(9) BINARY VALUE 0.
                                                                              10 MQCA-CREATION-DATE
                                                                                                        PIC S9(9) BINARY VALUE 2004.
                                                                              10 MQCA-CREATION-TIME PIC S9(9) BINARY VALUE 2005.
10 MQCA-FIRST PIC S9(9) BINARY VALUE 2001.
  10 MQENC-INTEGER-NORMAL PIC S9(9) BINARY VALUE 1.
10 MQENC-INTEGER-REVERSED PIC S9(9) BINARY VALUE 2.
                                                                              10 MQCA-INITIATION-Q-NAME PIC S9(9) BINARY VALUE 2008.
                                                                             10 MQCA-LAST PIC S9(9) BINARY VALUE 4000.
10 MQCA-PROCESS-NAME PIC S9(9) BINARY VALUE 2012.
   Encodings for Packed-Decimal Integers
 10 MQENC-DECIMAL-UNDEFINED PIC S9(9) BINARY VALUE 0.

10 MQENC-DECIMAL-NORMAL PIC S9(9) BINARY VALUE 16.

10 MQENC-DECIMAL-REVERSED PIC S9(9) BINARY VALUE 32.
                                                                              10 MQCA-Q-DESC PIC S9(9) BINARY VALUE 2013.
10 MQCA-Q-NAME PIC S9(9) BINARY VALUE 2016.
                                                                              10 MQCA-REMOTE-Q-MGR-NAME PIC S9(9) BINARY VALUE 2017.
10 MQCA-REMOTE-Q-NAME PIC S9(9) BINARY VALUE 2018.
    Encodings for Floating-Point Numbers
  10 MQENC-FLOAT-UNDEFINED PIC S9(9) BINARY VALUE 0.
10 MQENC-FLOAT-IEEE-NORMAL PIC S9(9) BINARY VALUE 256.
                                                                            ** Integer-Attribute Selectors
                                                                            10 MQIA-CURRENT-Q-DEPTH PIC S9(9) BINARY VALUE 3.
10 MQIA-DEF-PERSISTENCE PIC S9(9) BINARY VALUE 5.
10 MQIA-DEFINITION-TYPE PIC S9(9) BINARY VALUE 7.
  10 MQENC-FLOAT-IEEE-REVERSED PIC S9(9) BINARY VALUE 512.
                                PIC S9(9) BINARY VALUE 768.
  10 MQENC-FLOAT-S390
```

```
10 MOIA-FIRST
                          PIC S9(9) BINARY VALUE 1.
                                                                      10 MORC-NOT-OPEN-FOR-INPUT
                                                                                                      PIC S9(9) BINARY VALUE 2037.
  10 MQIA-INHIBIT-GET
                          PIC S9(9) BINARY VALUE 9.
                                                                      10 MQRC-NOT-OPEN-FOR-INQUIRE
                                                                                                      PIC S9(9) BINARY VALUE 2038.
  10 MQIA-INHIBIT-PUT
                          PIC S9(9) BINARY VALUE 10.
                                                                      10 MQRC-NOT-OPEN-FOR-OUTPUT
                                                                                                      PIC S9(9) BINARY VALUE 2039.
                          PIC S9(9) BINARY VALUE 2000.
                                                                      10 MQRC-OBJECT-CHANGED
                                                                                                      PIC S9(9) BINARY
                                                                                                                       VALUE 2041.
  10 MQIA-LAST
  10 MQIA-MAX-MSG-LENGTH
                                                                                                      PIC S9(9) BINARY VALUE 2042.
                          PIC S9(9) BINARY VALUE 13.
                                                                      10 MQRC-OBJECT-IN-USE
  10 MQIA-MAX-Q-DEPTH
                          PIC S9(9) BINARY VALUE 15.
                                                                                                      PIC S9(9) BINARY
                                                                      10 MQRC-OBJECT-TYPE-ERROR
                                                                                                                       VALUE 2043.
  10 MQIA-OPEN-INPUT-COUNT PIC S9(9) BINARY VALUE 17.
                                                                      10 MQRC-OD-ERROR
                                                                                                      PIC S9(9) BINARY VALUE 2044.
  10 MQIA-OPEN-OUTPUT-COUNT PIC S9(9) BINARY VALUE 18.
                                                                      10 MQRC-OPTION-NOT-VALID-FOR-TYPE PIC S9(9) BINARY VALUE 2045.
  10 MOTA-O-TYPE
                         PIC S9(9) BINARY VALUE 20.
                                                                      10 MORC-OPTIONS-FRROR
                                                                                                      PIC S9(9) BINARY VALUE 2046.
  10 MQIA-SHAREABILITY
                          PIC S9(9) BINARY VALUE 23.
                                                                      10 MQRC-PERSISTENCE-ERROR
                                                                                                      PIC S9(9) BINARY
                                                                                                                       VALUE 2047.
  10 MQIA-TRIGGER-CONTROL PIC S9(9) BINARY VALUE 24.
                                                                      10 MQRC-PRIORITY-EXCEEDS-MAXIMUM PIC S9(9) BINARY VALUE 2049.
                          PIC S9(9) BINARY VALUE 28.
                                                                      10 MQRC-PRIORITY-ERROR
  10 MQIA-TRIGGER-TYPE
                                                                                                      PIC S9(9) BINARY
                                                                                                                       VALUE 2050.
  10 MQIA-USAGE
                          PIC S9(9) BINARY VALUE 12.
                                                                      10 MQRC-PUT-INHIBITED
                                                                                                      PIC S9(9) BINARY
                                                                                                                       VALUE 2051.
                                                                      10 MQRC-Q-FULL
                                                                                                      PIC S9(9) BINARY
                                                                                                                       VALUE 2053.
    Integer Attribute Value Denoting 'Not Applicable'
                                                                      10 MQRC-Q-SPACE-NOT-AVAILABLE
                                                                                                      PIC S9(9) BINARY
                                                                                                                       VALUE 2056.
  10 MQIAV-NOT-APPLICABLE PIC S9(9) BINARY VALUE -1.
                                                                      10 MQRC-Q-MGR-NAME-ERROR
                                                                                                      PIC S9(9) BINARY VALUE 2058.
                                                                      10 MQRC-Q-MGR-NOT-AVAILABLE
                                                                                                      PIC S9(9) BINARY
                                                                                                                       VALUE 2059.
                                                                      10 MQRC-REPORT-OPTIONS-ERROR
                                                                                                      PIC S9(9) BINARY VALUE 2061.
***********************
                                                                      10 MQRC-SECURITY-ERROR
                                                                                                      PIC S9(9) BINARY
                                                                                                                       VALUE 2063.
                                                                      10 MORC-SELECTOR-COUNT-ERROR
                                                                                                      PIC S9(9) BINARY VALUE 2065.
** Values Related to MOOPEN Call
**********************
                                                                                                      PIC S9(9) BINARY
                                                                      10 MQRC-SELECTOR-LIMIT-EXCEEDED
                                                                                                                        VALUE 2066.
                                                                      10 MORC-SELECTOR-ERROR
                                                                                                      PIC S9(9) BINARY
                                                                                                                       VALUE 2067.
                                                                      10 MQRC-SELECTOR-NOT-FOR-TYPE
                                                                                                      PIC S9(9) BINARY
** Open Options
                                                                                                                       VALUE 2068.
 10 MQ00-INPUT-SHARED PIC S9(9) BINARY VALUE 2.
                                                                      10 MQRC-SIGNAL-OUTSTANDING
                                                                                                      PIC S9(9) BINARY VALUE 2069.
  10 MQ00-INPUT-EXCLUSIVE PIC S9(9) BINARY VALUE 4.
                                                                      10 MQRC-SIGNAL-REQUEST-ACCEPTED
                                                                                                      PIC S9(9) BINARY VALUE 2070.
                  PIC S9(9) BINARY VALUE 8.
  10 MQ00-BROWSE
                                                                      10 MQRC-STORAGE-NOT-AVAILABLE
                                                                                                       PIC S9(9) BINARY
                                                                                                                        VALUE 2071.
  10 MQ00-OUTPUT
                        PIC S9(9) BINARY VALUE 16.
                                                                      10 MQRC-SYNCPOINT-NOT-AVAILABLE
                                                                                                      PIC S9(9) BINARY
                                                                                                                       VALUE 2072.
                       PIC S9(9) BINARY VALUE 32.
                                                                      10 MQRC-TRUNCATED-MSG-ACCEPTED
  10 MQ00-INQUIRE
                                                                                                      PIC S9(9) BINARY
                                                                                                                        VALUE 2079.
                                                                      10 MQRC-TRUNCATED-MSG-FAILED
                                                                                                      PIC S9(9) BINARY
                                                                                                                       VALUE 2080.
                                                                      10 MQRC-UNEXPECTED-CONNECT-ERROR PIC S9(9) BINARY
                                                                                                                        VALUE 2081.
****************
                                                                      10 MQRC-UNKNOWN-ALIAS-BASE-Q
                                                                                                      PIC S9(9) BINARY
                                                                                                                       VALUE 2082.
** Values Related to All Calls
                                                                      10 MORC-UNKNOWN-OBJECT-NAME
                                                                                                      PIC S9(9) BINARY
                                                                                                                       VALUE 2085.
                                                                      10 MORC-UNKNOWN-OBJECT-O-MGR
                                                                                                      PIC S9(9) BINARY VALUE 2086.
*********************
                                                                      10 MORC-UNKNOWN-REMOTE-O-MGR
                                                                                                      PIC S9(9) BINARY
                                                                                                                       VALUE 2087.
** String Lengths
                                                                      10 MQRC-WAIT-INTERVAL-ERROR
                                                                                                      PIC S9(9) BINARY
                                                                                                                       VALUE 2090.
 10 MQ-CREATION-DATE-LENGTH PIC S9(9) BINARY VALUE 12.
                                                                      10 MQRC-XMIT-Q-TYPE-ERROR
                                                                                                      PIC S9(9) BINARY
                                                                                                                       VALUE 2091.
  10 MQ-CREATION-TIME-LENGTH
                              PIC S9(9) BINARY VALUE 8.
                                                                      10 MQRC-XMIT-Q-USAGE-ERROR
                                                                                                      PIC S9(9) BINARY
                                                                                                                       VALUE 2092.
 10 MQ-PROCESS-APPL-ID-LENGTH PIC S9(9) BINARY VALUE 256.
10 MQ-PROCESS-DESC-LENGTH PIC S9(9) BINARY VALUE 64.
                                                                      10 MQRC-PMO-ERROR
                                                                                                      PIC S9(9) BINARY
                                                                                                                       VALUE 2173.
                                                                      10 MQRC-GMO-ERROR
                                                                                                      PIC S9(9) BINARY
                                                                                                                       VALUE 2186.
  10 MQ-PROCESS-ENV-DATA-LENGTH PIC S9(9) BINARY VALUE 128.
  10 MQ-PROCESS-NAME-LENGTH
                              PIC S9(9) BINARY VALUE 48.
                                                                      10 MQRC-UNEXPECTED-ERROR
                                                                                                      PIC S9(9) BINARY VALUE 2195.
  10 MQ-PROCESS-USER-DATA-LENGTH PIC S9(9) BINARY VALUE 128.
                                                                                                      PIC S9(9) BINARY VALUE 2206.
                                                                      10 MORC-MSG-TD-FRROR
                      PIC S9(9) BINARY VALUE 64.
  10 MO-O-DESC-LENGTH
                                                                      10 MORC-CORREL-ID-ERROR
                                                                                                      PIC S9(9) BINARY VALUE 2207.
  10 MQ-Q-NAME-LENGTH
                              PIC S9(9) BINARY VALUE 48.
  10 MQ-Q-MGR-DESC-LENGTH PIC S9(9) BINARY VALUE 64.
                                                                      10 MQRC-FILE-SYSTEM-ERROR
                                                                                                      PIC S9(9) BINARY VALUE 2208.
  10 MQ-Q-MGR-NAME-LENGTH
                              PIC S9(9) BINARY VALUE 48.
                                                                      10 MQRC-NO-MSG-LOCKED
                                                                                                      PIC S9(9) BINARY VALUE 2209.
  10 MQ-TRIGGER-DATA-LENGTH PIC S9(9) BINARY VALUE 64.
   Completion Codes
                                                                    ********************
               PIC S9(9) BINARY VALUE 0.
 10 MQCC-OK
                                                                    ** Values Related to Queue Attributes
  10 MQCC-WARNING PIC S9(9) BINARY VALUE 1.
                                                                    ****************
  10 MOCC-FAILED PIC S9(9) BINARY VALUE 2.
                                                                         Oueue Types
                                                                      10 MQQT-LOCAL PIC S9(9) BINARY VALUE 1.
10 MQQT-ALIAS PIC S9(9) BINARY VALUE 3.
    Reason Codes
                                  PIC S9(9) BINARY VALUE 0.
 10 MORC-NONE
  10 MQRC-ACCESS-RESTRICTED
                                                                      10 MQQT-REMOTE PIC S9(9) BINARY VALUE 6.
                                  PIC S9(9) BINARY VALUE 2000.
  10 MQRC-ALIAS-BASE-Q-TYPE-ERROR PIC S9(9) BINARY VALUE 2001.
  10 MQRC-ALREADY-CONNECTED
                                  PIC S9(9) BINARY VALUE 2002.
                                                                         Queue Definition Types
  10 MQRC-BUFFER-ERROR
                                  PIC S9(9) BINARY VALUE 2004.
                                                                      10 MQQDT-PREDEFINED PIC S9(9) BINARY VALUE 1.
  10 MQRC-BUFFER-LENGTH-ERROR
                                  PIC S9(9) BINARY VALUE 2005.
  10 MQRC-CHAR-ATTR-LENGTH-ERROR
                                  PIC S9(9) BINARY
                                                   VALUE 2006.
                                                                         Inhibit Get
  10 MQRC-CHAR-ATTRS-ERROR
                                  PIC S9(9) BINARY VALUE 2007.
                                                                      10 MQQA-GET-INHIBITED PIC S9(9) BINARY VALUE 1.
  10 MQRC-CHAR-ATTRS-T00-SHORT
                                  PIC S9(9) BINARY
                                                   VALUE 2008.
                                                                      10 MQQA-GET-ALLOWED PIC S9(9) BINARY VALUE 0.
  10 MORC-CONNECTION-BROKEN
                                  PIC S9(9) BINARY
                                                   VALUE 2009.
                                  PIC S9(9) BINARY
  10 MORC-DATA-LENGTH-FRROR
                                                   VALUE 2010.
                                                                         Inhihit Put
                                                                      10 MQQA-PUT-INHIBITED PIC S9(9) BINARY VALUE 1.
                                 PIC S9(9) BINARY VALUE 2013.
  10 MORC-EXPIRY-ERROR
  10 MORC-FEEDBACK-ERROR
                                  PIC S9(9) BINARY VALUE 2014.
                                                                      10 MQQA-PUT-ALLOWED PIC S9(9) BINARY VALUE 0.
  10 MQRC-GET-INHIBITED
                                  PIC S9(9) BINARY VALUE 2016.
                                                                      * Queue Shareability
10 MQQA-SHAREABLE PIC S9(9) BINARY VALUE 1.
  10 MQRC-HANDLE-NOT-AVAILABLE
                                  PIC S9(9) BINARY
                                                   VALUE 2017.
  10 MQRC-HCONN-ERROR
                                  PIC S9(9) BINARY
                                                   VALUE 2018.
  10 MORC-HOBJ-ERROR
                                  PIC S9(9) BINARY VALUE 2019.
                                                                      10 MQQA-NOT-SHAREABLE PIC S9(9) BINARY VALUE 0.
  10 MQRC-INT-ATTR-COUNT-ERROR
                                  PIC S9(9) BINARY
                                                   VALUE 2021.
  10 MQRC-INT-ATTR-COUNT-TOO-SMALL PIC S9(9) BINARY
                                                   VALUE 2022.
                                                                         Message Delivery Sequence
  10 MQRC-INT-ATTRS-ARRAY-ERROR
                                  PIC S9(9) BINARY
                                                   VALUE 2023.
                                                                      10 MQMDS-FIFO PIC S9(9) BINARY VALUE 1.
  10 MQRC-MAX-CONNS-LIMIT-REACHED
                                  PIC S9(9) BINARY VALUE 2025.
  10 MORC-MD-FRROR
                                  PIC S9(9) BINARY VALUE 2026.
                                                                    ** Trigger Control
                                                                      10 MQTC-OFF PIC S9(9) BINARY VALUE 0.
  10 MORC-MISSING-REPLY-TO-0
                                  PIC S9(9) BINARY VALUE 2027.
  10 MQRC-MSG-TYPE-ERROR
                                  PIC S9(9) BINARY VALUE 2029.
                                                                      10 MQTC-ON PIC S9(9) BINARY VALUE 1.
  10 MQRC-MSG-T00-BIG-FOR-Q
                                  PIC S9(9) BINARY VALUE 2030.
  10 MQRC-NO-MSG-AVAILABLE
                                  PIC S9(9) BINARY VALUE 2033.
                                                                    ** Trigger Types
  10 MQRC-NO-MSG-UNDER-CURSOR
                                  PIC S9(9) BINARY
                                                  VALUE 2034.
                                                                      10 MQTT-NONE PIC S9(9) BINARY VALUE 0.
  10 MQRC-NOT-AUTHORIZED
                                  PIC S9(9) BINARY VALUE 2035.
                                                                      10 MQTT-FIRST PIC S9(9) BINARY VALUE 1.
  10 MQRC-NOT-OPEN-FOR-BROWSE
                                  PIC S9(9) BINARY VALUE 2036.
```

```
10 MQTT-EVERY PIC S9(9) BINARY VALUE 2.
                                                                 *-----
                                                                 * "MOIENO"
 10 MQUS-NORMAL
                    PIC S9(9) BINARY VALUE 0.
                                                                        ENQ/DEQ DEFINITIONS FOR QUEUEING/COM. HANDLERS
 10 MQUS-TRANSMISSION PIC S9(9) BINARY VALUE 1.
                                                                  01 ENO-INFO.
                                                                 *--GLOBAL ENVIRONMENT TS QUEUE ID
*********************
                                                                      05 ENQ-ENVIR-TS-INFO.
** Values Related to Process-Definition Attributes
                                                                          10 ENO-ENVIR-TS-ITEM
                                                                                                 PIC S9(4) COMP VALUE +1.
                                                                                                 PIC S9(4) COMP VALUE ZERO.
                                                                         10 ENO-ENVIR-TS-SIZE
                                                                                                 PIC X(8) VALUE 'MQSERIES'.
** Application Type
                                                                          10 ENQ-ENVIR-TS-QID
 10 MQAT-USER-FIRST PIC S9(9) BINARY VALUE 65536.
                                                                 *--ENQ KEY FOR LOCKING
 10 MQAT-USER-LAST PIC S9(9) BINARY VALUE 999999999.
                                                                      05 ENQ-RECORD.
                                                                                                 PIC 9(10) VALUE ZERO.
                                                                         10 ENQ-QSN
                                                                                                 PIC X(48) VALUE SPACES.
                                                                          10 ENQ-OBJ-NAME
 10 MQAT-OS2
                  PIC S9(9) BINARY VALUE 4.
 10 MQAT-DOS
                  PIC S9(9) BINARY VALUE 5.
                                                                      05 QSN-BUSY-FLAG
                                                                                                 PIC X VALUE SPACE.
 10 MQAT-AIX
                  PIC S9(9) BINARY VALUE 6.
                                                                         88 QSN-BUSY
                                                                                                          VALUE 'Y'.
                  PIC S9(9) BINARY VALUE 8.
                                                                                                          VALUE 'N'.
 10 MOAT-0S400
                                                                        88 QSN-BUSY-OK
 10 MOAT-WINDOWS
                  PIC S9(9) BINARY VALUE 9.
                                                                 *--QUE RECORD RIB KEY
 10 MQAT-CICS-VSE PIC S9(9) BINARY VALUE 10.
 10 MOAT-VMS
                  PIC S9(9) BINARY VALUE 12.
                                                                      05 OUEUE-KEY.
 10 MQAT-GUARDIAN PIC S9(9) BINARY VALUE 13.
                                                                         10 QUEUE-KEY-OBJ
                                                                                                 PIC X(48) VALUE SPACES.
                  PIC S9(9) BINARY VALUE 14.
                                                                          10 QUEUE-KEY-QSN
                                                                                                 PIC S9(8) COMP VALUE ZERO.
 10 MOAT-VOS
                                                                  *--DRQ TS QUEUE ID
                                                                      05 ENQ-RT-QUEUE-ID.
                                                                                                 PIC X(3) VALUE 'MQT'. PIC X VALUE 'O'.
** Values Related to Queue-Manager Attributes
                                                                         10 ENQ-RT-CONSTANT
                                                                          10 ENQ-RT-TYPE
********************
                                                                         10 ENO-RT-HHHH
                                                                                                 PIC 9999 VALUE ZERO.
** Syncpoint Availability
                                                                                                 PIC 9999 VALUE ZERO.
                                                                         10 ENQ-RT-ITEM
 10 MQSP-AVAILABLE PIC S9(9) BINARY VALUE 1.
                                                                 *--DRQ WAIT REQID
*-----*
                                                                      05 ENQ-RT-REQID-ID.
                                                                          10 ENQ-RT-R-CONSTANT
                                                                                                 PIC X(3) VALUE 'MQT'.
                                                                          10 ENQ-RT-R-TYPE
                                                                                                 PIC X VALUE '0'.
                                                                          10 ENQ-RT-R-HHHH
                                                                                                 PIC 9999 COMP VALUE ZERO.
                                                                          10 ENQ-RT-R-ITEM
                                                                                                 PIC 9999 COMP VALUE ZERO.
* COPY MQIAIP1.
                                                                 *--DELETE OUEUE TS OUEUE ID
* - BEGIN - *** COPYBOOK: MQIAIP1 *** - BEGIN - *
                                                                      05 ENQ-DQ-QUEUE-ID.
                                                                         10 ENQ-DQ-CONSTANT
                                                                                                 PIC X(3) VALUE 'MQT'.
                                                                         10 ENQ-DQ-TYPE
                                                                                                 PIC X VALUE 'D'.
* 9/ 1/93 REV:
                                                                         10 ENQ-DQ-HHHH
                                                                                                 PIC 9999 VALUE ZERO.
* APPL. INTERFACE PARM FOR SSI STUBS
                                                                          10 ENQ-DQ-ITEM
                                                                                                 PIC 9999 COMP VALUE ZERO.
                                                                 *--ENQ FOR COMMUNICATION HANDLERS - SENDERS
    05 API-CALL-PARM.
       10 API-FUNCTION
                                    PIC X(4).
                                                                    05 ENQ-COMH-ID.
                                    VALUE 'CONN', 'CONI'
'MCCO'.
                                                                         10 ENQ-COMH-CONSTANT
         88 API-CONNECT
                                                                                                   PIC X(3) VALUE 'MQT'.
                                                                                                   PIC 9(5) VALUE ZERO.
                                                                         10 ENQ-COMH-ENTRY
         88 API-CONNECT-VIA-APPL VALUE 'CONN', 'CONI'.
88 API-CONNECT-VIA-INTERFACE VALUE 'CONI'.
88 API-MCP-CONNECT VALUE 'MCCO'.
88 API-OPEN VALUE 'OPEN'.
                                    VALUE 'PUT '.
         88 API-PUT
         88 API-INQ
                                    VALUE 'INQ '.
                                    VALUE 'GET '.
         88 API-GET
                                                                  01 WS-Q-NAME-AREA.
                                    VALUE 'GETQ'.
         88 API-GET-QSN
                                                                     COPY CMQODV.
                                    VALUE 'CLOS'.
         88 API-CLOSE
         88 API-DISCONNECT
                                    VALUE 'DISC'.
                                                                 ** FILE NAME:
                                                                                     CMOODV
       10 API-RETURN-CODE-INFO.
                                                                 **
         15 API-CCODE-ADDR
                                                                 ** DESCRIPTIVE NAME: COBOL copy file for MQOD structure
                                 USAGE POINTER.
         15 API-RCODE-ADDR
                                 USAGE POINTER.
                                                                                                                            **
                                                                 ** VERSION 1.3.0
       10 API-VARIABLE-PARM-INFO.
                                                                 **
         15 API-HCONN-ADDR
                                 USAGE POINTER.
                                                                 ** FUNCTION:
                                                                                     This file declares the MQOD structure,
         15 API-HOBJ-ADDR
                                 USAGE POINTER.
                                                                                     which forms part of the IBM Message
         15 API-PARM-NUM
                                 PIC S9(4) COMP.
                                                                                     Queue Interface (MQI).
         15 FILLER
                                 PIC XX.
         15 API-PARM-ADDR-LIST.
                                                                 *******************
           20 API-PARM-ADDR OCCURS 50 TIMES
                                  USAGE POINTER.
                                                                 ** MOOD structure
                                                                   10 MOOD.
                                                                 ** Structure identifier
            *** COPYBOOK: MQIAIP1 *** - END - *
                                                                  15 MQOD-STRUCID
                                                                                         PIC X(4) VALUE 'OD '.
                                                                       Structure version number
                                                                   15 MQOD-VERSION
                                                                                         PIC S9(9) BINARY VALUE 1.
                                                                 ** Object type
* COPY MQIENQ.
```

```
15 MQOD-OBJECTTYPE
                                                                       15 MQMD-ACCOUNTINGTOKEN PIC X(32) VALUE LOW-VALUES.
                         PIC S9(9) BINARY VALUE 1.
     Object name
                                                                          Reserved
  15 MQOD-OBJECTNAME
                         PIC X(48) VALUE SPACES.
                                                                       15 MQMD-APPLIDENTITYDATA PIC X(32) VALUE SPACES.
     Object queue manager name
                                                                          Reserved
  15 MQOD-OBJECTQMGRNAME PIC X(48) VALUE SPACES.
                                                                       15 MQMD-PUTAPPLTYPE
                                                                                                 PIC S9(9) BINARY VALUE 0.
     Dynamic queue name
                                                                          Reserved
  15 MQOD-DYNAMICQNAME
                         PIC X(48) VALUE '*'.
                                                                       15 MQMD-PUTAPPLNAME
                                                                                                 PIC X(28) VALUE SPACES.
    Alternate user identifier
                                                                          Reserved
  15 MQOD-ALTERNATEUSERID PIC X(12) VALUE SPACES.
                                                                       15 MOMD-PUTDATE
                                                                                                 PIC X(8) VALUE SPACES.
                                                                          Reserved
                                                                       15 MQMD-PUTTIME
                                                                                                 PIC X(8) VALUE SPACES.
*--INQ
                                                                          Reserved
 01 MQI-SELECTOR-COUNT.
                                                                       15 MQMD-APPLORIGINDATA
                                                                                                PIC X(4) VALUE SPACES.
    05 WS-SELECTOR-COUNT
                                  PIC S9(8) COMP.
    MQI-SELECTOR.
                                                                         WS-PUT-OPTIONS.
                                  PIC XXXX.
    05 WS-SELECTOR
                                                                         COPY CMOPMOV.
 01 MQI-IN-ATTR-COUNT.
    05 WS-IN-ATTR-COUNT
                                  PIC S9(8) COMP.
                                                                     **
                                                                       FILE NAME:
                                                                                          CMQPMOV
 01
    MOI-IN-ATTR.
    05 WS-IN-ATTR
                                  PIC XXXX.
                                                                     ** DESCRIPTIVE NAME: COBOL copy file for MQPMO structure
                                                                                                                                  **
                                                                                                                                  **
 01 MOI-CHAR-ATTR-LENGTH.
                                                                     ** VERSION 1.3.0
                                                                                                                                  **
    05 WS-CHAR-ATTR-LENGTH
                                  PIC S9(8) COMP.
                                                                                                                                  **
    MQI-CHAR-ATTR.
                                                                        FUNCTION:
                                                                                          This file declares the MQPMO structure,
    05 WS-CHAR-ATTR
                                  PIC XXXX.
                                                                                          which forms part of the IBM Message
                                                                     **
                                                                                          Queue Interface (MQI).
                                                                                                                                  **
*--PUT/GET PARM
01 WS-MSG-DESCRIPTOR.
    COPY CMOMDV.
                                                                         MOPMO structure
                                                                      10 MOPMO.
*******************
                                                                          Structure identifier
                                                                       15 MOPMO-STRUCID
                                                                                                 PIC X(4) VALUE 'PMO '.
**
   FILE NAME:
                     CMOMDV
                                                             **
                                                                          Structure version number
                                                                       15 MQPMO-VERSION
                                                                                                 PIC S9(9) BINARY
                                                                                                                   VALUE 1.
**
   DESCRIPTIVE NAME: COBOL copy file for MQMD structure
                                                             **
                                                                          Reserved
                                                                       15 MQPMO-OPTIONS
                                                                                                 PIC S9(9) BINARY
                                                                                                                    VALUE 0.
   VERSION 1.3.0
                                                             **
                                                                          Reserved
                                                             **
                                                                       15 MQPMO-TIMEOUT
                                                                                                 PIC S9(9) BINARY
                                                                                                                    VALUE -1.
**
   FUNCTION:
                     This file declares the MQMD structure,
                                                             **
                                                                          Reserved
**
                     which forms part of the IBM Message
                                                                      15 MOPMO-CONTEXT
                                                                                                 PIC S9(9) BINARY
                                                                                                                    VALUE O.
                     Oueue Interface (MOI).
                                                             **
                                                                          Reserved
                                                                       15 MQPMO-KNOWNDESTCOUNT
                                                                                                 PIC S9(9) BINARY
                                                                                                                    VALUE 0.
******************
                                                                          Reserved
                                                                       15 MQPMO-UNKNOWNDESTCOUNT PIC S9(9) BINARY
                                                                                                                    VALUE 0.
    MQMD structure
                                                                          Reserved
 10 MQMD.
                                                                       15 MQPMO-INVALIDDESTCOUNT PIC S9(9) BINARY
                                                                                                                  VALUE 0.
                                                                          Resolved name of destination queue
     Structure identifier
  15 MQMD-STRUCID
                           PIC X(4) VALUE 'MD '.
                                                                       15 MQPMO-RESOLVEDQNAME
                                                                                                 PIC X(48) VALUE SPACES.
                                                                          Resolved name of destination queue manager
     Structure version number
  15 MQMD-VERSION
                           PIC S9(9) BINARY VALUE 1.
                                                                       15 MOPMO-RESOLVEDOMGRNAME PIC X(48) VALUE SPACES.
     Reserved
  15 MQMD-REPORT
                           PIC S9(9) BINARY VALUE 0.
     Message type
                                                                     01 WS-GET-OPTIONS
                           PIC S9(9) BINARY VALUE 8.
  15 MOMD-MSGTYPE
                                                                         COPY
                                                                                 CMOGMOV.
     Reserved
                                                                     ****************
  15 MQMD-EXPIRY
                           PIC S9(9) BINARY VALUE -1.
     Feedback code
                                                                       FILE NAME:
                                                                                          CMOGMOV
                                                                                                                                  **
  15 MQMD-FEEDBACK
                           PIC S9(9) BINARY VALUE 0.
     Data encoding
                                                                        DESCRIPTIVE NAME: COBOL copy file for MQGMO structure
  15 MQMD-ENCODING
                           PIC S9(9) BINARY VALUE 785.
                                                                     ** VERSION 1.3.0
                                                                                                                                  **
     Coded character set identifier
                           PIC S9(9) BINARY VALUE 0.
  15 MQMD-CODEDCHARSETID
                                                                     ** FUNCTION:
                                                                                          This file declares the MOGMO structure.
                                                                                                                                  **
     Format name
                                                                                          which forms part of the IBM Message
  15 MQMD-FORMAT
                           PIC X(8) VALUE SPACES.
                                                                     **
                                                                                                                                  **
     Reserved
                                                                     **
                                                                                          Queue Interface (MQI).
                                                                                                                                  **
  15 MOMD-PRIORITY
                           PIC S9(9) BINARY VALUE 0.
     Message persistence
                                                                     ******************
  15 MQMD-PERSISTENCE
                           PIC S9(9) BINARY VALUE 2.
     Message identifier
                                                                         MQGMO structure
  15 MQMD-MSGID
                           PIC X(24) VALUE LOW-VALUES.
                                                                      10 MQGMO.
     Correlation identifier
                                                                          Structure identifier
  15 MQMD-CORRELID
                           PIC X(24) VALUE LOW-VALUES.
                                                                       15 MQGMO-STRUCID
                                                                                              PIC X(4) VALUE 'GMO '.
                                                                          Structure version number
     Reserved
                                                                                               PIC S9(9) BINARY VALUE 1.
  15 MOMD-BACKOUTCOUNT
                           PIC S9(9) BINARY VALUE 0.
                                                                       15 MOGMO-VERSION
     Name of reply queue
                                                                          Options 0
                                                                       15 MQGMO-OPTIONS
  15 MQMD-REPLYTOQ
                           PIC X(48) VALUE SPACES.
                                                                                               PIC S9(9) BINARY
                                                                                                                VALUE 0.
     Name of reply queue manager
                                                                          Wait interval
  15 MQMD-REPLYTOQMGR
                           PIC X(48) VALUE SPACES.
                                                                       15 MQGMO-WAITINTERVAL
                                                                                              PIC S9(9) BINARY
                                                                                                                 VALUE 0.
     Reserved
                                                                          Signal
  15 MQMD-USERIDENTIFIER
                           PIC X(12) VALUE SPACES.
                                                                       15 MQGMO-SIGNAL1
                                                                                               PIC S9(9) BINARY
                                                                                                                VALUE 0.
```

Reserved

```
Reserved
                                                                    *-----
                       PIC S9(9) BINARY VALUE 0.
  15 MQGMO-SIGNAL2
     Resolved name of destination queue
                                                                    *--GET ENVIRONMENT INFO
  15 MQGMO-RESOLVEDQNAME PIC X(48) VALUE SPACES.
                                                                        PERFORM 1015-GET-ENVRIR-RECORD
                                                                           THRU 1015-GET-ENVRIR-EXIT.
* COMMON PARMS
                                                                    *--SET UP ERROR AREA
01 WS-PARMS.
                                                                        PERFORM 1050-SET-ERROR-INFO.
    05 WS-HCONN-VALUE
                                 USAGE POINTER.
                                                                    *--CHECK IF QUEUE PRESENT
                                 USAGE POINTER.
    05 WS-HOBJ-VALUE
                                 USAGE POINTER.
    05 WS-PUT-HOBJ-VALUE
                                                                        IF EIBCALEN < LENGTH OF MQTM
    05 WS-CCODE-VALUE
                                 PIC S9(8) COMP.
                                                                         THEN
    05 WS-RCODE-VALUE
                                 PIC S9(8) COMP.
                                                                             GO TO 0000-RETURN.
    05 WS-QM-NAME-CONNECT
                                 PIC X(48).
    05 WS-Q-OPEN-OPTIONS-VALUE
                                PIC S9(8) COMP.
                                                                    *--MOVE QUEUE NAME
    05 WS-DATA-LENGTH-USER
                                 PIC S9(8) COMP.
                                                                        MOVE DFHCOMMAREA
    05 WS-BUFFER-LENGTH
                                 PIC S9(8) COMP.
    05 WS-BUFFER-AREA.
                                                                     1000-EXIT.
                                 PIC X(8000).
        10 FILLER
                                                                        EXIT.
   COPY MQWEOWS.
                                                                    1015-GET-ENVRIR-RECORD.
*Debugging eyecatcher information for end of WORKING-STORAGE.
                                                                    * PURPOSE: READ ENVIRONMENT RECORD
                              PIC X(16) VALUE
                                                                    *--SET HANDLE
01 FILLER
                                                                        EXEC CICS HANDLE CONDITION
                            PIC X(8).
                                                                                        QIDERR (9900-NO-ENVIR-SETUP)
01 WS-RWS-PROGRAM-NAME2
01 FILLER
                              PIC X(16) VALUE
                                                                                         ITEMERR (9900-NO-ENVIR-SETUP)
      ' Version V2.1.0'.
                                                                        END-EXEC.
*-----*
                                                                    *--READ ANCHOR FOR QM
MOVE LENGTH OF ENV-DEFINITION TO ENQ-ENVIR-TS-SIZE.
LINKAGE SECTION.
01 DFHCOMMAREA.
                                                                        EXEC CICS READQ TS
                                PIC X(1000).
                                                                            QUEUE (ENQ-ENVIR-TS-QID)
    05 FILLER
                                                                            INTO (ENV-DEFINITION)
                                                                            LENGTH (ENQ-ENVIR-TS-SIZE)
                                                                            ITEM (ENQ-ENVIR-TS-ITEM)
                                                                        END-EXEC.
PROCEDURE DIVISION.
                                                                    *--CHECK IF GOOD SIZE
                                                                        IF LENGTH OF ENV-DEFINITION
                                                                                    NOT EQUAL ENQ-ENVIR-TS-SIZE
0000-MAIN-LINE.
    MOVE 'MQPECHO' TO WS-RWS-PROGRAM-NAME1
                                                                            GO TO 9900-NO-ENVIR-SETUP
                      WS-RWS-PROGRAM-NAME2
                                                                        END-IF.
    MOVE WHEN-COMPILED TO WS-RWS-WHEN-COMPILED.
*--INITIALIZE
                                                                     1015-GET-ENVRIR-EXIT.
    PERFORM 1000-INITIALIZE
                                                                        EXIT.
       THRU 1000-EXIT.
*--CONNECT AND OPEN GET QUEUE
                                                                     1050-SET-ERROR-INFO.
    PERFORM 2000-CONNECT.
    PERFORM 3100-GET-OPEN.
                                                                    * PURPOSE: SET DEFAULT ERROR INFO
                                                                    *--SET CSMT DATE AND TIME
    SET WS-MORE-DATA TO TRUE.
                                                                        EXEC CICS ASKTIME
                                                                                 ABSTIME(WS-ABSTIME)
         UNTIL (WS-NOMORE-DATA)
                                                                        MOVE EIBTIME
                                                                                              TO WS-UNPACK-TIME-9.
*--GET MESSAGE
         PERFORM 3500-GET-MESSAGES
                                                                        MOVE WS-TIME-HH
                                                                                              TO WS-FORMAT-TIME-HH
                                                                        MOVE WS-TIME-MM
                                                                                              TO WS-FORMAT-TIME-MM.
    END-PERFORM.
                                                                                              TO WS-FORMAT-TIME-SS.
                                                                        MOVE WS-TIME-SS
                                                                         EXEC CICS FORMATTIME
*--CLOSE AND DISC
                                                                                  ABSTIME (WS-ABSTIME)
    PERFORM 3900-GET-CLOSE.
                                                                                  MMDDYY (WS-FORMATTED-DATE)
    PERFORM 5000-DISCONNECT.
                                                                                  DATESEP ('/')
                                                                        END-EXEC.
0000-RETURN.
                                                                        EXEC CICS FORMATTIME
    EXEC CICS RETURN
                                                                                   ABSTIME (WS-ABSTIME)
                                                                                   YYMMDD (WS-DATE-YYMMDD)
         END-EXEC.
                                                                        END-EXEC.
    GOBACK.
                                                                    *-- -- SET CENTURY
                                                                        IF WS-DATE-YY > 50
                                                                                                     TO WS-DATE-CC
1000-INITIALIZE.
                                                                            MOVE 19
```

* PURPOSE: SETUP DATA AREAS

MOVE 20 TO WS-DATE-CC END-IF.	* IF (WS-CCODE-VALUE NOT EQUAL ZERO) AND (WS POODE VALUE NOT EQUAL MODE TRUNCATED MCC ACCEPTED)
*SET COMMON ERROR INFO MOVE ZERO TO ERR-CODE. MOVE ENV-II-LINK-ECHO TO ERR-PROGRAM.	AND (WS-RCODE-VALUE NOT EQUAL MQRC-TRUNCATED-MSG-ACCEPTED) IF WS-RCODE-VALUE EQUAL MQRC-NO-MSG-AVAILABLE SET WS-NOMORE-DATA TO TRUE ELSE
**	GO TO 9900-ERR-DISPLAY END-IF END-IF.
** 2000-CONNECT.	*SEND QUEUE RECORDS
* PURPOSE: CONNECT	IF WS-MORE-DATA *FIRST CHECK IF ANY REPLY PERFORM 4000-PUT1-MESSAGES
*MQCONNECT TO QM MOVE 'CONNECT' TO WS-FUNCTION. MOVE SPACES TO WS-QM-NAME-CONNECT. MOVE MQCC-OK TO WS-CCODE-VALUE.	THRU 4000-EXIT END-IF.
MOVE MQRC-NONE TO WS-RCODE-VALUE. SET WS-HCONN-VALUE TO NULL. CALL 'MQCONN' USING WS-QM-NAME WS-HCONN-VALUE WS-CODE-VALUE	*SYNCPOINT EXEC CICS SYNCPOINT END-EXEC. *
WS-RCODE-VALUE. *	*
IF WS-CCODE-VALUE NOT EQUAL ZERO GO TO 9900-ERR-DISPLAY END-IF.	*
*	* PURPOSE: CLOSE *
** 3100-GET-OPEN.	*MQCLOSE QUEUE TO QM MOVE 'CLOSE' TO WS-FUNCTION. MOVE ZERO TO WS-Q-OPEN-OPTIONS-VALUE.
** * PURPOSE: OPEN	MOVE MQCC-OK TO WS-CCODE-VALUE. MOVE MQRC-NONE TO WS-RCODE-VALUE.
** *MQOPEN QUEUE TO QM	CALL 'MQCLOSE' USING WS-HCONN-VALUE WS-HOBJ-VALUE
MOVE 'OPEN' TO WS-FUNCTION. MOVE MQOO-INPUT-SHARED TO WS-Q-OPEN-OPTIONS-VALUE. MOVE SPACES TO MQOD-OBJECTQMGRNAME. MOVE MQI-PROC-LOCAL-QUEUE-NAME	WS-Q-OPEN-OPTIONS-VALUE WS-CCODE-VALUE WS-RCODE-VALUE.
TO MQOD-OBJECTNAME. MOVE MQCC-OK TO WS-CCODE-VALUE. MOVE MQRC-NONE TO WS-RCODE-VALUE. SET WS-HOBJ-VALUE TO NULL. CALL 'MQOPEN' USING WS-HCONN-VALUE WS-Q-NAME-AREA	* IF WS-CCODE-VALUE NOT EQUAL ZERO GO TO 9900-ERR-DISPLAY END-IF.
WS-Q-OPEN-OPTIONS-VALUE WS-HOBJ-VALUE	*
WS-CCODE-VALUE WS-RCODE-VALUE.	*4000-PUT1-MESSAGES.
* IF WS-CCODE-VALUE NOT EQUAL ZERO	* PURPOSE: PUT1 *
GO TO 9900-ERR-DISPLAY END-IF.	*MQPUT1 QUEUE TO QM MOVE 'PUT1' TO WS-FUNCTION. MOVE MQOO-OUTPUT TO WS-Q-OPEN-OPTIONS-VALUE. IF MQMD-REPLYTOQMGR EQUAL SPACES OR LOW-VALUES
	MOVE SPACES TO MQOD-OBJECTQMGRNAME ELSE
** 3500-GET-MESSAGES.	MOVE MQMD-REPLYTOQMGR TO MQOD-OBJECTQMGRNAME
** *MOGET TO QUEUE TO QM	END-IF.
MOVE 'GET' TO WS-FUNCTION.	*IF NOT REPLY QUEUE - SET DEFAULT
MOVE MQCC-OK TO WS-CCODE-VALUE. MOVE MQRC-NONE TO WS-RCODE-VALUE.	IF MQMD-REPLYTOQ EQUAL SPACES OR LOW-VALUES MOVE WS-R-Q-NAME
MOVE LOW-VALUES TO MQMD-MSGID MQMD-CORRELID.	TO MQOD-OBJECTNAME ELSE
MOVE LENGTH OF WS-BUFFER-AREA TO WS-BUFFER-LENGTH.	MOVE MQMD-REPLYTOQ
MOVE MQGMO-ACCEPT-TRUNCATED-MSG TO MQGMO-OPTIONS.	TO MQOD-OBJECTNAME END-IF.
CALL 'MQGET' USING WS-HCONN-VALUE	*
WS-HOBJ-VALUE WS-MSG-DESCRIPTOR	MOVE MOCC-OK TO WS-CCODE-VALUE. MOVE MORC-NONE TO WS-RCODE-VALUE.
WS-GET-OPTIONS	MOVE WS-DATA-LENGTH-USER TO WS-BUFFER-LENGTH.
WS-BUFFER-LENGTH WS-BUFFER-AREA	CALL 'MQPUT1' USING WS-HCONN-VALUE WS-Q-NAME-AREA
WS-DATA-LENGTH	WS-MSG-DESCRIPTOR
WS-CCODE-VALUE WS-RCODE-VALUE.	WS-PUT-OPTIONS WS-BUFFER-LENGTH

MQPECHO.Z

WS-BUFFER-AREA WS-CCODE-VALUE	*ALWAYS DISCONNECT (NOTE NO ERROR CHECKING IN DISCONNECT)
WS-RCODE-VALUE.	*SYNCPOINT - ROLLBACK
* IF WS-CCODE-VALUE NOT EQUAL ZERO GO TO 9900-ERR-DISPLAY	EXEC CICS SYNCPOINT ROLLBACK END-EXEC.
END-IF.	PERFORM 5000-DISCONNECT.
4000-EXIT.	*
**	JJ00-C1CJ-I GHIDEKK.
5000-DISCONNECT.	**
* PURPOSE: DISCON **	*SET MESSAGE AND CODE
*MQDISC FROM QM MOVE 'DISCONN' TO WS-FUNCTION. MOVE MQCC-OK TO WS-CCODE-VALUE. MOVE MORC-NONE TO WS-RCODE-VALUE.	*CONVERT ERROR CODE PERFORM 9999-CONVERT-ERROR-INFO.
CALL 'MQDISC' USING WS-HCONN-VALUE WS-CCODE-VALUE	*WRITE ERROR PERFORM 9999-ERROR-WRITE.
WS-RCODE-VALUE. *	*RETURN GO TO 0000-RETURN.
**	
** 9900-ERR-DISPLAY.	
*	
* MOVE ERR-INT-RETURN-ERROR MOVE MQI-PROC-LOCAL-QUEUE-NAME TO ERR-CODE. TO ERR-QUEUE.	*ADDED CODE FOR ABEND CONDITION
PERFORM 9999-CONVERT-ERROR-INFO.	*RETURN GO TO 0000-RETURN.
*WRITE ERROR PERFORM 9999-ERROR-WRITE. *	9900-NO-ENVIR-SETUP. GO TO 0000-RETURN.

Appendix F. Example configuration - MQSeries for VSE/ESA Version 2.1.1

This appendix gives an example of how to set up communication links from MQSeries for VSE/ESA to MQSeries products on the following platforms:

- OS/2
- Windows NT
- AIX®
- HP-UX
- AT&T GIS UNIX²
- Sun Solaris
- OS/400®
- MVS/ESA without CICS

It describes the parameters needed for an LU 6.2 and TCP/IP connection. Once the connection is established, you need to define some channels to complete the configuration. This is described in "MQSeries for VSE/ESA configuration" on page 214.

Configuration parameters for an LU 6.2 connection

Table 11 on page 210 presents a worksheet listing all the parameters needed to set up communication from VSE/ESA to one of the other MQSeries platforms. The worksheet shows examples of the parameters, which have been tested in a working environment, and leaves space for you to fill in your own values. An explanation of the parameter names follows the worksheet. Use the worksheet in this chapter in conjunction with the worksheet in the *MQSeries Intercommunication* book for the platform to which you are connecting.

Configuration worksheet

Use the following worksheet to record the values you will use for this configuration. Where numbers appear in the Reference column they indicate that the value must match that in the appropriate worksheet in the *MQSeries Intercommunication* book. The examples that follow in this chapter refer back to the values in the ID column of this table. The entries in the Parameter Name column are explained in "Explanation of terms" on page 211.

© Copyright IBM Corp. 1995, 2000 **209**

² This platform has become NCR UNIX SVR4 MP-RAS, R3.0

	Parameter Name	Reference	Example Used	User Value
efini	ition for local node			
0	Network ID		NETID	
2	Node name		VSEPU	
3	Local LU name		VSELU	
4	Local Transaction Program name		MQ01	MQ01
5	LAN destination address		400074511092	
Conne	ection to an OS/2 system			
	alues in this section of the table must matcicated.	th those used in the	table for OS/2 in the MQS	Series Intercommunication book,
6	Connection name		OS2	
7	Group name		EXAMPLE	
8	Session name		OS2SESS	
9	Netname	6	OS2LU	
onne	ection to a Windows NT system			
ook, a	alues in this section of the table must matc as indicated.	h those used in the	T	the MQSeries Intercommunicatio
6	Connection name		WNT	
7	Group name		EXAMPLE	
8	Session name		WNTSESS	
9	Netname	5	WINNTLU	
	ection to an AIX system alues in this section of the table must matc ted.	th those used in the	table for AIX in the MQSe	eries Intercommunication book, a
6	Connection name		AIX	
6 7	Connection name Group name		AIX EXAMPLE	
$\equiv +$				
7	Group name	4	EXAMPLE	
7 8 9 Conne	Group name Session name Netname ection to an HP-UX system alues in this section of the table must mate icated.		EXAMPLE AIXSESS AIXLU table for HP-UX in the Mo	QSeries Intercommunication book
7 8 9 Conne The vas indi	Group name Session name Netname ection to an HP-UX system alues in this section of the table must matericated. Connection name		EXAMPLE AIXSESS AIXLU table for HP-UX in the Mo	QSeries Intercommunication boo
7 8 9 Conne The vass indi	Group name Session name Netname ection to an HP-UX system alues in this section of the table must mate icated. Connection name Group name		EXAMPLE AIXSESS AIXLU table for HP-UX in the Mo HPUX EXAMPLE	QSeries Intercommunication book
7 8 9 Conne The vas indi	Group name Session name Netname ection to an HP-UX system alues in this section of the table must matericated. Connection name Group name Session name	th those used in the	EXAMPLE AIXSESS AIXLU table for HP-UX in the Mo HPUX EXAMPLE HPUXSESS	QSeries Intercommunication boo
7 8 9 Conne the vas s indi 6 7	Group name Session name Netname ection to an HP-UX system alues in this section of the table must mate icated. Connection name Group name Session name Netname		EXAMPLE AIXSESS AIXLU table for HP-UX in the Mo HPUX EXAMPLE	QSeries Intercommunication boo
Page 15 Page 1	Group name Session name Netname ection to an HP-UX system alues in this section of the table must matericated. Connection name Group name Session name	th those used in the	EXAMPLE AIXSESS AIXLU table for HP-UX in the Mo HPUX EXAMPLE HPUXSESS HPUXLU	
7 8 8 9 9 Conne 6 6 7 8 8 9 Conne co	Group name Session name Netname ection to an HP-UX system alues in this section of the table must mate icated. Connection name Group name Session name Netname ection to an AT&T GIS UNIX system alues in this section of the table must mate	th those used in the	EXAMPLE AIXSESS AIXLU table for HP-UX in the Mo HPUX EXAMPLE HPUXSESS HPUXLU	
Page 15 Page 1	Group name Session name Netname ection to an HP-UX system alues in this section of the table must matericated. Connection name Group name Session name Netname ection to an AT&T GIS UNIX system alues in this section of the table must materials as indicated.	th those used in the	EXAMPLE AIXSESS AIXLU table for HP-UX in the MC HPUX EXAMPLE HPUXSESS HPUXLU table for GIS UNIX in the	

The values in this section of the table must match those used in the table for Sun book, as indicated. Connection name Group name Reference Example Use of the table must match those used in the table for Sun substitution of the table must match those used in the table for Sun substitution of the table must match those used in the table for Sun substitution of the table must match those used in the table for Sun substitution of the table must match those used in the table for Sun substitution of the table must match those used in the table for Sun substitution of the table must match those used in the table for Sun substitution of the table must match those used in the table for Sun substitution of the table must match those used in the table for Sun substitution of the table must match those used in the table for Sun substitution of the table must match those used in the table for Sun substitution of the table must match those used in the table for Sun substitution of the table must match those used in the table for Sun substitution of the table must match those used in the table for Sun substitution of the table must match those used in the table for Sun substitution of the table must match those used in the table for Sun substitution of the table must match those used in the table for Sun substitution of the table must match those used in the table for Sun substitution of the table must match those used in the table for Sun substitution of the table must match those used in the table for Sun substitution of the table must match those used in the table must match the table must match those used in the table must match those used	
The values in this section of the table must match those used in the table for Sun book, as indicated. Connection name SOL	Solaris in the MQSeries Intercommunication
book, as indicated. Connection name SOL	Solaris in the MQSeries Intercommunication
7 Group name EXAMPLE	
8 Session name SOLSESS	
9 Netname 5 SOLARLU	
7 Group name EXAMPLE	
6 Connection name AS4	
8 Session name AS4SESS	
9 Netname 3 AS400LU	
Connection to an MVS/ESA system without CICS The values in this section of the table must match those used in the table for MVS, book, as indicated.	/ESA in the MQSeries Intercommunication
6 Connection name MVS	
7 Group name EXAMPLE	
8 Session name MVSSESS	
9 Netname 4 MVSLU	

Explanation of terms

1 Network ID

This is the unique ID of the network to which you are connected. Your system administrator will tell you this value.

2 Node name

This is the name of the SSCP which owns the CICS/VSE region.

3 Local LU name

This is the unique VTAM APPLID of this CICS/VSE region.

4 Transaction Program name

MQSeries applications trying to converse with this queue manager will specify a transaction name for the program to be run at the receiving end. This will have been defined on the channel definition at the sender. MQSeries for VSE/ESA uses a name of MQ01.

5 LAN destination address

This is the LAN destination address that your partner nodes will use to communicate with this host. It is usually the address of the 3745 on the same LAN as the partner node.

6 Connection name

This is a 4-character name by which each connection will be individually known in CICS RDO.

7 Group name

You choose your own 8-character name for this value. Your system may already have a group defined for connections to partner nodes. Your system administrator will give you a value to use.

8 Session name

This is an 8-character name by which each session will be individually known. For clarity we use the connection name, concatenated with 'SESS'.

9 Netname

This is the LU name of the MQSeries queue manager on the system with which you are setting up communication.

Establishing an LU 6.2 connection

This example is for a connection to an OS/2 system. The steps are the same whatever platform you are using; change the values as appropriate.

Defining a connection

At a CICS command line type CEDA DEF CONN(connection name)
 GROUP(group name)
 For example:
 CEDA DEF CONN(OS2) GROUP(EXAMPLE)

2. Press Enter to define a connection to CICS.

```
DEF CONN (OS2) GROUP (EXAMPLE)
OVERTYPE TO MODIFY
CEDA DEFINE
CONNECTION : OS2
Group : EXAMPLE
DEScription ==>
CONNECTION IDENTIFIERS
Netname ==> OS2LU
INDSys ==>
REMOTE ATTRIBUTES
REMOTE ATTRIBUTES
REMOTESYSTEM ==>
CONNECTION PROPERTIES
ACCESSMETHOD ==> Vtam
Protocol ==> Appc
SIngleses ==> No
DAtastream ==> User
DESCRIPTIONAL PROPERTIES
ALCONDECTION PROPERTIES
ACCESSMETHOD ==> Vtam
Protocol ==> Vtam
Prot
```

- On the panel change the **Netname** field in the CONNECTION IDENTIFIERS section to be the LU name (9) of the target system.
- In the CONNECTION PROPERTIES section set the ACcessmethod field to Vtam and the Protocol to Appc.
- 5. Press Enter to make the change.

Defining a session

 At a CICS command line type CEDA DEF SESS(session name)
 GROUP(group name)
 For example:

CEDA DEF SESS(OS2SESS) GROUP(EXAMPLE)

2. Press Enter to define a session for the connection.

- In the SESSION IDENTIFIERS section of the panel specify the Connection name (6) in the Connection field and set the MOdename to #INTER.
- 4. In the SESSION PROPERTIES section set the **Protocol** to Appc and the **MAximum** field to 008, 004.

Installing the new group definition

- 1. At a CICS command line type CEDA INS GROUP(group name) 7.
- 2. Press Enter to install the new group definition.

Note: If this connection group is already in use you may get severe errors reported. If this happens, take the existing connections out of service, retry the above group installation, and then set the connections in service using the following commands:

```
a. CEMT I CONN
```

b. CEMT S CONN(*) OUTS

c. CEDA INS GROUP(group name)

d. CEMT S CONN(*) INS

What next?

The LU 6.2 connection is now established. You are ready to complete the configuration. Go to "MQSeries for VSE/ESA configuration" on page 214.

Establishing a TCP/IP connection

TCP/IP connections do not require the configuration of additional profiles as does the LU 6.2 protocol. Instead, MQSeries for VSE/ESA processes the MQSeries listener program during MQSeries startup.

The MQSeries listener program waits for remote TCP/IP connection requests. As these are received, the listener starts the receiver MCA to process the remote connection. When the remote connection is received from a client program, the receiver MCA starts the MQSeries server program.

Note: There is one MQSeries server process for each client connection.

Provided that the MQ Listener is active and TCP/IP is active in a VSE partition, TCP/IP connections can be established.

MQSeries for VSE/ESA configuration

Configuring MQSeries for VSE/ESA involves the following tasks:

- Configuring channels
- Defining a local queue
- Defining a remote queue
- · Defining a sender channel
- Defining a receiver channel

Note: MQSeries for VSE/ESA does not understand the format of the MQSeries channel ping command. The only way to verify your MQSeries definitions is to start the channels and put messages onto remote queues.

Configuring channels

Examples are given for connecting MQSeries for VSE/ESA and MQSeries for OS/2 Warp. If you wish connect to another MQSeries platform use the appropriate set of values from the table in place of those for OS/2.

Note: The words in **bold** are user-specified and reflect the names of MQSeries objects used throughout these examples. If you change the names used here, ensure that you also change the other references made to these objects throughout this book. All others are keywords and should be entered as shown.

Refer to the sections "Defining a local queue" on page 218 and "Defining a remote queue" on page 219 for details of how to create queue definitions, and "Defining a SNA LU6.2 sender channel" on page 219 and "Defining a SNA LU6.2 receiver channel" on page 220 for details of how to create channels.

Tabl	Table 12 (Page 1 of 3). Configuration worksheet for MQSeries for VSE/ESA			
ID	Parameter Name	Reference	Example Used	User Value
Defin	Definition for local node			
Α	Queue Manager Name		VSEP	

	Parameter Name	Reference	Example Used	User Value
oni	nection to MQSeries for OS/2 Warp			
	values in this section of the table must mate communication book, as indicated.	h those used in the	worksheet table for OS/2 in	n the <i>MQSeries</i>
С	Remote queue manager name	A	OS2	
D	Remote queue name		OS2.REMOTEQ	
Ε	Queue name at remote system	В	OS2.LOCALQ	
F	Transmission queue name		OS2	
G	Sender channel name		VSE.OS2.SNA	
I	Receiver channel name	G	OS2.VSE.SNA	
Coni	nection to MQSeries for Windows NT			
	values in this section of the table must mate communication book, as indicated.	h those used in the	worksheet table for Windo	ws NT in the MQSeries
C	Remote queue manager name	A	WINNT	
D	Remote queue name		WINNT.REMOTEQ	
Ξ	Queue name at remote system	В	WINNT.LOCALQ	
F	Transmission queue name		WINNT	
G	Sender channel name		VSE.WINNT.SNA	
I	Receiver channel name	G	WINNT.VSE.SNA	
=-	Remote queue name		AIX.REMOTEQ	
C	communication book, as indicated. Remote queue manager name		AIX	
D	Remote queue name		AIX.REMOTEQ	
8	Queue name at remote system	В	AIX.LOCALQ	
=				
6	Transmission queue name		AIX	
F G	Transmission queue name Sender channel name		AIX VSE.AIX.SNA	
F G I	Transmission queue name Sender channel name Receiver channel name	G	AIX	
G I Coni	Transmission queue name Sender channel name Receiver channel name nection to MQSeries for HP-UX values in this section of the table must mate communication book, as indicated.	G	AIX VSE.AIX.SNA AIX.VSE.SNA worksheet table for HP-UX	(in the MQSeries
G Coni The vintero	Transmission queue name Sender channel name Receiver channel name mection to MQSeries for HP-UX values in this section of the table must mate communication book, as indicated. Remote queue manager name	G	AIX VSE.AIX.SNA AIX.VSE.SNA worksheet table for HP-UX HPUX	I in the MQSeries
G Coni The vintero	Transmission queue name Sender channel name Receiver channel name nection to MQSeries for HP-UX values in this section of the table must mate communication book, as indicated. Remote queue manager name Remote queue name	h those used in the	AIX VSE.AIX.SNA AIX.VSE.SNA worksheet table for HP-UX HPUX HPUX.REMOTEQ	(in the MQSeries
F G I Coni The v Interd C	Transmission queue name Sender channel name Receiver channel name nection to MQSeries for HP-UX values in this section of the table must mate communication book, as indicated. Remote queue manager name Remote queue name Queue name at remote system	G	AIX VSE.AIX.SNA AIX.VSE.SNA worksheet table for HP-UX HPUX HPUX.REMOTEQ HPUX.LOCALQ	I in the MQSeries
F G Constitute of the state of	Transmission queue name Sender channel name Receiver channel name nection to MQSeries for HP-UX values in this section of the table must mate communication book, as indicated. Remote queue manager name Remote queue name Queue name at remote system Transmission queue name	h those used in the	AIX VSE.AIX.SNA AIX.VSE.SNA worksheet table for HP-UX HPUX HPUX.REMOTEQ HPUX.LOCALQ HPUX	(in the MQSeries
G G Conn The v Interc C D E G	Transmission queue name Sender channel name Receiver channel name nection to MQSeries for HP-UX values in this section of the table must mate communication book, as indicated. Remote queue manager name Remote queue name Queue name at remote system Transmission queue name Sender channel name	G th those used in the	AIX VSE.AIX.SNA AIX.VSE.SNA worksheet table for HP-UX HPUX HPUX.REMOTEQ HPUX.LOCALQ HPUX VSE.HPUX.SNA	(in the MQSeries
F G G I Conn The v Interes C D E G G	Transmission queue name Sender channel name Receiver channel name nection to MQSeries for HP-UX values in this section of the table must mate communication book, as indicated. Remote queue manager name Remote queue name Queue name at remote system Transmission queue name Sender channel name Receiver channel name	h those used in the	AIX VSE.AIX.SNA AIX.VSE.SNA worksheet table for HP-UX HPUX HPUX.REMOTEQ HPUX.LOCALQ HPUX	(in the MQSeries
G Constitution Constitution C D E G G The v Constitution C The v Constitution C C C C C C C C C C C C C C C C C C C	Transmission queue name Sender channel name Receiver channel name nection to MQSeries for HP-UX values in this section of the table must mate communication book, as indicated. Remote queue manager name Remote queue name Queue name at remote system Transmission queue name Sender channel name	G th those used in the	AIX VSE.AIX.SNA AIX.VSE.SNA worksheet table for HP-UX HPUX HPUX.REMOTEQ HPUX.LOCALQ HPUX VSE.HPUX.SNA HPUX.VSE.SNA	
G I ConnThe vintero	Transmission queue name Sender channel name Receiver channel name nection to MQSeries for HP-UX values in this section of the table must mate communication book, as indicated. Remote queue manager name Remote queue name Queue name at remote system Transmission queue name Sender channel name Receiver channel name nection to MQSeries for AT&T GIS UNIX values in this section of the table must mate	G th those used in the	AIX VSE.AIX.SNA AIX.VSE.SNA worksheet table for HP-UX HPUX HPUX.REMOTEQ HPUX.LOCALQ HPUX VSE.HPUX.SNA HPUX.VSE.SNA	
G Coni	Transmission queue name Sender channel name Receiver channel name nection to MQSeries for HP-UX values in this section of the table must mate communication book, as indicated. Remote queue manager name Remote queue name Queue name at remote system Transmission queue name Sender channel name Receiver channel name nection to MQSeries for AT&T GIS UNIX values in this section of the table must mate communication book, as indicated.	G th those used in the	AIX VSE.AIX.SNA AIX.VSE.SNA worksheet table for HP-UX HPUX HPUX.REMOTEQ HPUX.LOCALQ HPUX VSE.HPUX.SNA HPUX.VSE.SNA	
G Conn The v Interc C D C C I C I C C I C C C C C C C C C C	Transmission queue name Sender channel name Receiver channel name nection to MQSeries for HP-UX values in this section of the table must mate communication book, as indicated. Remote queue manager name Remote queue name Queue name at remote system Transmission queue name Sender channel name Receiver channel name Receiver channel name nection to MQSeries for AT&T GIS UNIX values in this section of the table must mate communication book, as indicated. Remote queue manager name	G th those used in the	AIX VSE.AIX.SNA AIX.VSE.SNA worksheet table for HP-UX HPUX HPUX.REMOTEQ HPUX.LOCALQ HPUX VSE.HPUX.SNA HPUX.VSE.SNA worksheet table for GIS UI	
F G Coni The vilntero C D E F G Coni The vilntero C D	Transmission queue name Sender channel name Receiver channel name nection to MQSeries for HP-UX values in this section of the table must mate communication book, as indicated. Remote queue manager name Remote queue name Queue name at remote system Transmission queue name Sender channel name Receiver channel name Receiver channel name mection to MQSeries for AT&T GIS UNIX values in this section of the table must mate communication book, as indicated. Remote queue manager name Remote queue manager name	B G th those used in the	AIX VSE.AIX.SNA AIX.VSE.SNA worksheet table for HP-UX HPUX HPUX.REMOTEQ HPUX.LOCALQ HPUX VSE.HPUX.SNA HPUX.VSE.SNA worksheet table for GIS UI GIS GIS.REMOTEQ	
F G Coni The vilntero C D E F G I Coni The vilntero C D E E F G D E E E E E E E E E E E E E E E E E E	Transmission queue name Sender channel name Receiver channel name nection to MQSeries for HP-UX values in this section of the table must mate communication book, as indicated. Remote queue manager name Remote queue name Queue name at remote system Transmission queue name Sender channel name Receiver channel name Receiver channel name nection to MQSeries for AT&T GIS UNIX values in this section of the table must mate communication book, as indicated. Remote queue manager name Remote queue name Queue name at remote system	B G th those used in the	AIX VSE.AIX.SNA AIX.VSE.SNA Worksheet table for HP-UX HPUX HPUX.REMOTEQ HPUX.LOCALQ HPUX VSE.HPUX.SNA HPUX.VSE.SNA Worksheet table for GIS UI GIS GIS.REMOTEQ GIS.LOCALQ	

ID	Parameter Name	Reference	Example Used	User Value
Coni	nection to MQSeries for Sun Solaris	<u>I</u>	-	ı
	values in this section of the table must match th communication book, as indicated.	ose used in the	worksheet table for Sun Solari	s in the MQSeries
С	Remote queue manager name		SOLARIS	
D	Remote queue name		SOLARIS.REMOTEQ	
Ξ	Queue name at remote system	В	SOLARIS.LOCALQ	
3	Transmission queue name		SOLARIS	
G	Sender channel name		VSE.SOLARIS.SNA	
I	Receiver channel name	G	SOLARIS.VSE.SNA	
	Remote queue name Queue name at remote system Transmission queue name	В	AS400.REMOTEQ AS400.LOCALQ AS400	
B	Transmission queue name		AS400	
G	Sender channel name		VSE.AS400.SNA	
Ι	Receiver channel name	G	AS400.VSE.SNA	
The Interes	nection to MQSeries for OS/390 without CICS values in this section of the table must match the communication book, as indicated.		T	in the MQSeries
C	Remote queue manager name		MVS	
D	Remote queue name		MVS.REMOTEQ	
Ξ	Queue name at remote system	В	MVS.LOCALQ	
8	Transmission queue name		MVS	
G	Sender channel name		VSE.MVS.SNA	
I	Receiver channel name	G	MVS.VSE.SNA	

For TCP/IP, the sender channel name **G** and the receiver channel name **I**, in the preceding table, can be VSE.sys.tcp and sys.VSE.TCP respectively.

In both cases sys represents the remote system name, for example, 0S2. Therefore, in this case, **G** becomes VSE.0S2.TCP and **I** becomes 0S2.VSE.TCP.

E

MQSeries for VSE/ESA sender-channel definitions

Local Queue

Object Type : L

Object Name: **0S2**

Usage Mode: T (Transmission)

Remote Queue

Object Type: R

OS2.REMOTEQ Object Name:

Remote QUEUE Name: OS2.LOCALQ Remote QM Name: **0S2**

Transmission Name: **0S2**

Sender Channel

VSE/ESA configuration

Channel name: VSE.OS2.SNA G

Channel type : S (Sender) E **0S2**

Transmission queue name : Remote Task ID: MQTP

6 Connection name: **0S2**

MQSeries for VSE/ESA receiver-channel definitions

Local Queue

Object type : QLOCAL

Object Name: VSE.LOCALQ В

Usage Mode : N (Normal)

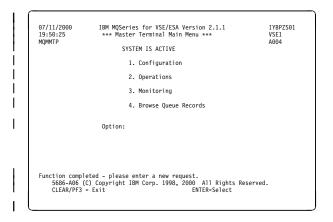
Receiver Channel

Channel name: OS2.VSE.SNA

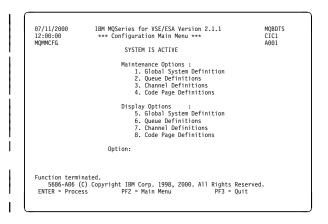
Channel type : R (Receiver)

Defining a local queue

 Run the MQSeries master terminal transaction MQMT.



2. Select option 1 to configure.



3. Select option 2 to work with queue definitions.

```
07/11/2000 IBM MOSeries for VSE/ESA Version 2.1.1 IYBPZS01
19:55:12 Queue Main Options VSE1
A004

SYSTEM IS ACTIVE

Default Q Manager : VSEP
Object Type: L L=Local Q, R=Remote Q, AQ=Alias Queue, AM=Alias Manager, AR=Alias Reply Q

Object Name: VSE.LOCALQ

ENTER NEEDED INFORMATION.

PF2=Main Config PF3 = Quit PF4/ENTER = Read PF5 = Add PF6 = Update PF9 = List PF11= Reorg. PF12= Delete
```

- 4. Select an Object type of L and specify the name of the queue.
- 5. Press PF5.

```
07/11/2000 IBM MQSeries for VSE/ESA Version 2.1.1 MQBDTS Queue Definition Record CICI AB01 LOCAL QUEUE DEFINITION

Object Name. . . . . : ANYQ Description line 1 . . . : TEST Q Description line 2 . . . :

Put Enabled . . . : Y Y=Yes, N=No Get Enabled . . . : Y Y=Yes, N=No Default Inbound status . : A Outbound . : A A=Active,I=Inactive Dual Update Queue . . . :

Automatic Reorganize (Y/N) : N Start Time. : 0000 Interval . : 0000 VSAM Catalog . . . . : :

Requested record displayed. PF2-Main Config PF3 = Quit PF4/ENTER = Read PF5 = Add PF6 = Update PF12- Delete
```

6. Press PF5 again.

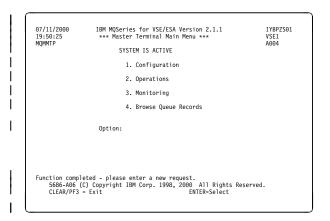
- Specify the name of a CICS file to store messages for this queue.
- If you are creating a transmission queue, specify a Usage Mode of T, a Program ID of MQPSEND, and a Channel Name<

For a normal queue specify a **Usage Mode** of N.

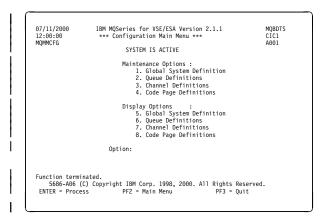
9. Press PF5 again.

Defining a remote queue

 Run the MQSeries master terminal transaction MQMT.



2. Select option 1 to configure.



3. Select option 2 to work with queue definitions.

```
07/11/2000 IBM MQSeries for VSE/ESA Version 2.1.1 IYBPZS01
19:59:30 Queue Main Options VSE1
A0004

SYSTEM IS ACTIVE

Default Q Manager : VSEP

Object Type: R L=Local Q, R=Remote Q, AQ=Alias Queue, AM=Alias Manager, AR=Alias Reply Q

Object Name: OS2.REMOTEQ

ENTER NEEDED INFORMATION.

PF2=Main Config PF3 = Quit PF4/ENTER = Read PF5 = Add PF6 = Update PF9 = List PF11= Reorg. PF12= Delete
```

- 4. Select an **Object type** of **R** and specify the name of the queue.
- 5. Press PF5.

```
07/11/2000 IBM MQSeries for VSE/ESA Version 2.1.1 IYBPZS01 20:00:25 Queue Definition Record VSEI A004

REMOTE QUEUE DEFINITION

Object Name. . . . : OS2.REMOTEQ
Description line 1 . . . :
Description line 2 . . . :

Put Enabled . . . . . Y Y-Yes, N=No Get Enabled . . . . . Y Y-Yes, N=No
Get Enabled . . . . . : OS2.LOCALQ Remote QM Name . . . . : OS2
Transmission Q Name . . . : OS2

Record being added - Press ADD key again.

PF2=Main Config PF3 = Quit PF4/ENTER = Read PF5 = Add PF6 = Update PF9 = List PF10= Queue PF11= Reorg. PF12= Delete
```

- 6. Specify a remote queue name, remote queue manager name, and transmission queue name.
- 7. Press PF5.

Defining a SNA LU6.2 sender channel

 Run the MQSeries master terminal transaction MQMT.

```
07/11/2000 IBM MQSeries for VSE/ESA Version 2.1.1 IVBPZ501
19:50:25 *** Master Terminal Main Menu *** VSE1
A004

SYSTEM IS ACTIVE

1. Configuration
2. Operations
3. Monitoring
4. Browse Queue Records

Option:

Function completed - please enter a new request.
5686-A06 (C) Copyright IBM Corp. 1998, 2000 All Rights Reserved.
CLEAR/PF3 = Exit ENTER-Select
```

2. Select option 1 to configure.

```
07/11/2000 IBM MQSeries for VSE/ESA Version 2.1.1 MQBDTS
12:00:00 *** Configuration Main Menu *** CIC1
MQMMCFG SYSTEM IS ACTIVE A001

Maintenance Options:
1. Global System Definition
2. Queue Definitions
3. Channel Definitions
4. Code Page Definitions
Display Options:
5. Global System Definition
6. Queue Definitions
7. Channel Definitions
7. Channel Definitions
8. Code Page Definitions
9. Code Page Definitions
Function terminated.
5686-A06 (C) Copyright IBM Corp. 1998, 2000. All Rights Reserved.
ENTER = Process PF2 = Main Menu PF3 = Quit
```

3. Select option 3 to work with channel definitions.

Complete the parameter fields as indicated, specifically the fields Channel name
 Channel type, Connection ID, Remote task ID, and Transmit queue name

All other parameters can be entered as shown.

Note that the default value for **sequence number wrap** is 999999, whereas for Version 2 MQSeries products, this value defaults to 999999999.

5. Press PF5.

Defining a SNA LU6.2 receiver channel

 Run the MQSeries master terminal transaction MQMT.

```
07/11/2000 IBM MQSeries for VSE/ESA Version 2.1.1 IYBPZS01
19:50:25 *** Master Terminal Main Menu *** VSE1
MQMMTP SYSTEM IS ACTIVE

1. Configuration
2. Operations
3. Monitoring
4. Browse Queue Records
Option:

Function completed - please enter a new request.
5686-A06 (C) Copyright IBM Corp. 1998, 2000 All Rights Reserved.
CLEAR/PF3 = Exit ENTER-Select
```

2. Select option 1 to configure.

Select option 3 to work with channel definitions.

- Complete the parameter fields as indicated, specifically the field Channel name< >.
 - All other parameters can be entered as shown.
- 5. Press PF5.

Defining a TCP/IP sender channel

To define a TCP/IP sender channel, carry out the following procedure:

- 1. Run the MQSeries master terminal transaction MQMT.
- 2. Select option 1 to configure.
- 3. Select option 3 to work with channel definitions. The screen shown in Figure 47 is displayed:

```
IBM MQSeries for VSE/ESA Version 2.1.1
                                                                         MOBDTS
07/11/2000
12:05:01
                                                       DISPLAY
                                                                         CIC1
                            Channel Record
MQMMCHN
            Last Check Point
                                             Last Update 00000000
                                                                         A001
MSN 00000000 Time 00:00:00 Interv 000000 Create Date 20000711
Name : VSEP.NT.TCP
Protocol : T (L/T) Port : 1414 Type : S (S/R/C)
Partner: NTSERV1
                                           Get Retries
        Allocation Retries

        Number of Retries: 00000003
        Number of Retries: 00000003

        Delay Time - fast: 00000001
        Delay Time : 00000005

    Delay Time - slow: 00000005
 Max Messages per Batch : 000050
                                            Max Transmission Size : 030000
 Message Sequence Wrap : 999999
                                            Max Message Size
                                                                      : 0008192
  Mess Seq Req(Y/N): Y
                             Convert Msgs(Y/N): N
                                                        Split Msg(Y/N): N
Transmission Queue Name : VSEP.XQ3
 TP Name:
Checkpoint Values:
                           Frequency: 0000
                                                 Time Span: 0000
                   Dead Letter Store(Y/N) Y
 Enable(Y/N) Y
Channel record displayed.
PF2 =Menu PF3 =Quit PF4 =Read PF5 =Add PF6=Update PF9 =List PF12 =Delete
```

Figure 47. Channel configuration panel

- 4. Complete the parameter fields as follows:
 - Channel name G on the configuration worksheet.
 - Partner should contain either the domain name or the IP address of the remote host, for example NTSERV1 or 1.20.33.44.
 - Port the port number must match the port number configured for the remote host. This is configured in the global system definition of the remote host. The default port number for MQSeries for VSE/ESA is 1414.
 - Transmission queue name F on the configuration worksheet.
 - Protocol enter T for TCP/IP
 - Channel type enter S for sender

Notes:

- a. The TP Name is not used by TCP/IP channels.
- b. Ensure that the parameter field values match the values of the receiver channel definition of the same name on the remote host.
- 5. Press PF5 (Add) to add the new channel definition.

Defining a TCP/IP receiver channel

To define a TCP/IP receiver channel, carry out the following procedure:

- 1. Run the MQSeries master terminal transaction MQMT.
- 2. Select option 1 to configure.
- 3. Select option 3 to work with channel definitions. The screen shown in Figure 47 on page 221 is displayed.
- 4. Complete the parameter fields as follows:
 - Channel name G on the configuration worksheet.
 - Protocol enter T for TCP/IP
 - Channel type enter R for receiver.

Notes:

- a. The Partner and Port are not required for a TCP/IP receiver channel.
- b. The TP Name is not used by TCP/IP channels.
- c. Ensure that the parameter field values match the values of the sender channel definition of the same name on the remote host.
- 5. Press PF5 (Add) to add the new channel definition.

Appendix G. MQSeries clients

An MQSeries client is an MQSeries system that does not include a queue manager. The MQSeries client code directs MQI calls from applications running on the client system to a queue manager on an MQSeries server system to which it is connected.

This appendix provides information about MQSeries clients that is specific to MQSeries for VSE/ESA V2.1. It should be used in conjunction with the *MQSeries Clients* book.

Client support

MQSeries for VSE/ESA V2.1 can function as an MQSeries server system to all MQSeries clients that can connect to the server using the TCP/IP protocol. However, there is no MQSeries for VSE/ESA V2.1 client.

All current clients are available from the MQSeries Web site at :

http://www.ibm.com/software/mqseries/

When an MQSeries client connects to a queue manager on MQSeries for VSE/ESA V2.1, the client can issue MQI calls as if the queue manager were local to the client program. Valid MQI calls are:

MQCONN Connect queue manager MQOPEN Open message queue

MQGET Get message
MQPUT Put message
MQPUT1 Put one message

MQINQ Inquire about object attributes

MQCLOSE Close object

MQDISC Disconnect queue manager

Security considerations

If MQSeries for VSE/ESA Version 2.1.1 is installed without the security feature, client connections are not authenticated. Channel security exits are not supported by Version 2.1.1.

If MQSeries for VSE/ESA Version 2.1.1 is installed with the security feature, MQSeries authenticates client connections via the MQ_USER_ID and MQ_PASSWORD environment variables defined under the client environment session. This means that MQSeries for VSE/ESA only provides security for clients that support these environment variables.

Once a client connection is established, all MQI calls are verified as if they were executed by the user identified by the MQ_USER_ID variable. See Chapter 8, "Security" on page 121 for more information.

© Copyright IBM Corp. 1995, 2000 **223**

Client code-page conversion tables

For client/server code-page conversion, the MQSeries server uses the Language Environment (LE) code set conversion facilities:

genxlt utility

Generates a translation table for use by the iconv utility and the iconv functions to perform code page conversion.

iconv utility

Converts a file from one code set encoding to another.

iconv functions

Functions used by the MQSeries server to perform all code-page conversions.

The genx1t utility generates object output that is link-edited to produce a phase. Each phase represents a translation table between two code pages. Consequently, the range of supported client/server code pages is determined by the number of phases generated using the genx1t utility.

The genx1t and iconv language environment utilities are fully documented in the C Run-Time Programming Guide, which documents all the supplied code-set converters.

You are strongly recommended to read the section on code-page conversion in the C Run-Time Programming Guide. If you need code conversion for pages that are not provided, you can edit the appropriate source-code modules and build the converters.

Appendix H. System messages

This appendix describes the messages issued by MQSeries.

MQSeries generates both internal and external messages. Internal messages are generated when an application program activates MQSeries and an abnormal condition occurs.

These messages are stored on the system log queue when it is available; otherwise, the CICS CSMT Transient Data (TD) queue is used.

API system messages

These messages consist of five lines of text, each with a maximum of 78 characters, together with two lines of error code information as follows:

```
....
```

MQInnnnn PRG:pppppppp TRN:tttt TRM:rrrr TSK:ccccc mm/dd/yy hh:mm:ss

Where:

nnnnn MQSeries message code – see "MQSeries message codes" on

page 227

pppppppp CICS Program name tttt CICS Transaction code

rrrr CICS Term ID ccccc CICS Task ID

mm/dd/yy Date hh:mm:ss Time

Line 2 - Textual description of message

Line 3 - Queue name, if available

Line 4 - Channel name, if available

Line 5 – Detail of message (optional)

Line 6 -

EIBFN:fff EIBRCODE:rrrrrrrrr EXEC LINE: 11111

Where:

fff EIBFN value at time of condition

rrrrrrr EIBRCODE

11111 The DEBUG CICS command number

Line 7 -

EIBRESP: rrrrrrr EIBRESP2: sssssss EIBRSRCE:ccccccc ABCODE: aaaa

Where:

rrrrrrr EIBRESP sssssss EIBRESP2

© Copyright IBM Corp. 1995, 2000 **225**

ccccccc EIBRSRCE

CICS ABENDCODE aaaa

MQSeries message definitions

Each MQSeries message provides the following information:

This section explains what the message or code means, why it **Explanation:**

occurred, and what caused it.

Function This section indicates which modules issued the message, to

assist in diagnosing problems.

Severity Severity values have the following meanings:

An information message. No error has occurred.

A warning message. A condition has been detected of which you should be aware. You may need to take further

action.

An error message. An error has been detected that the system typically corrects. However, you may have to

intervene.

10 A severe error message. An error has been detected that

may severely affect user or system operation. This requires your immediate intervention.

12 A fatal error message. An error has been detected that is so severe that it causes one of the system components to

end. This requires your immediate intervention.

Operator action If an operator response is necessary, this section describes

what the appropriate responses are, and what their effect is. If

this information is omitted, no operator response is required.

System action This part describes what is happening as a result of the

condition causing the message or code. If this information is

omitted, no system action is taken.

MQSeries messages

MQSeries system messages are numbered 000000 through 900000, and they are listed in this book in numeric order. However, not all numbers have been used, therefore, the list is not continuous.

MQSeries console messages are numbered from MQI0001 onwards, and they are listed in this book in numeric order; see "Console Messages" on page 242.

MQSeries message codes

000000 SYSTEM STARTED

Explanation: System has been Initialized. **Function:** Master Terminal, Sender, Receiver

Severity: 0

Operator action: None System action: None

000003 CHANNEL MESSAGE SEQUENCE NUMBER FRROR

Explanation: The received MSN does not match the

expected MSN.

Function: Receiver
Severity: 8

Operator action:

 Review the EXPECT MSN and the RECEIVED MSN in the detail portion of the message.

- Identify the cause (proper running should preclude this occurrence).
- 3. Reset the appropriate MSN so that the sender and receiver channel MSNs are equal.
- 4. Restart communication.

System action: Fatal error - communication is ended.

000004 SYNCH MSG DUP

Explanation: The received message may be duplicated.

Function: Receiver **Severity:** 0

Operator action: None

System action: Continue negotiating.

000007 LU62 SESSION STARTED

Explanation: A communication session was established by

MQPRECV.

Function: Receiver

Severity: 0

Operator action: None System action: None.

000010 LU62 FREE ERROR

Explanation: For Program MQPRECV, upon completion of a RECEIVE command neither the EIBFREE nor the EIBERR fields has low values.

For Program MQPSEND as a Server, upon completion of a RECEIVE command at least one of EIBERR, EIBRECV and EIBFREE is not equal to a low value.

As a Server or Sender, upon receipt of an acknowledgment of messages sent, the EIBFREE is not equal to a low value and the EIBERR is equal to a low value.

Function: Sender, Receiver

Severity: 12 Operator action:

 Review System log or error TD queue for messages prior to this message. TRM in the error message contains the EIBTRMID, which is the principal facility associated with this error. Locate any messages associated with this principal facility.

- Review the EIBRCODE, EIBRESP, and EIBRESP2 fields in the detail portion of the message. They contain information about the cause of the problem. Refer to the CICS/ESA Application Programming Reference manual for an explanation of these values.
- 3. Correct the problem and restart communication.

System action: Fatal error – Communication is ended.

000011 LU62 EIB ERROR

Explanation:

- As a Server, upon completion of a RECEIVE, the EIBERR is not equal to a low values.
- As a Server or Sender, upon receipt of an acknowledgment of messages sent, the EIBERR is not equal to a low value.

Function: Sender, Server

Severity: 12 Operator action:

- Review System log or error TD queue for messages prior to this message. TRM in the error message contains the EIBTRMID which is the principal facility associated with this error. Locate any messages associated with this principal facility.
- Review the EIBRCODE, EIBRESP, and EIBRESP2 fields in the detail portion of the message. They contain information about the cause of the problem. Refer to the CICS/ESA Application Programming Reference manual for an explanation of these values.
- 3. Correct the problem and restart communication.

System action: Fatal error - Communication is ended.

000012 LU62 STAT ERROR

Explanation: As a Server or Sender, upon receipt of an acknowledgment of messages sent, the EIBRECV is not equal to a low value.

Function: Sender, Server

Severity: 12 Operator action:

- Review System log or error TD queue for messages prior to this message. TRM in the error message contains the EIBTRMID which is the principal facility associated with this error. Locate any messages associated with this principal facility.
- Review the EIBRCODE, EIBRESP, and EIBRESP2 fields in the detail portion of the message. They contain information about the cause of the problem. Refer to the CICS/ESA Application Programming Reference manual for an explanation of these values.
- 3. Correct the problem and restart communication.

System action: Fatal error - communication is ended.

000013 LU62 ALLOC ERROR

Explanation: As a Sender, upon completion of an ALLOCATE command, EIBRCODE is not equal to a low value and all retries have been performed.

Function: Sender Severity: 12 Operator action:

 Review System log or error TD queue for messages prior to this message. TRM in the error message contains the EIBTRMID which is the principal facility associated with this error. Locate any messages associated with this principal facility.

- Review the EIBRCODE, EIBRESP, and EIBRESP2 fields in the detail portion of the message. They contain information about the cause of the problem. Refer to the CICS/ESA Application Programming Reference manual for an explanation of these values.
- 3. Correct problem and restart communication.

System action: Fatal error - communication is ended.

000014 LU62 ALLOC RETRY ERROR

Explanation: As a Sender upon completion of an ALLOCATE command, EIBRCODE is not equal to low values and all retry attempts have not been performed.

Function: Sender Severity: 10 Operator action:

- Review System log or error TD queue for messages prior to this message. TRM in the error message contains the EIBTRMID which is the principal facility associated with this error. Locate any messages associated with this principal facility.
- Review the EIBRCODE, EIBRESP, and EIBRESP2 fields in the detail portion of the message. They contain information about the cause of the problem. Refer to the CICS/ESA Application Programming Reference manual for an explanation of these values.

System action: Severe error – allocation is retried until allocation is successful or the retry count equals zero.

000015 LU62 CONN ERROR

Explanation: As a Sender, upon completion of a CONNECT PROCESS command, EIBRCODE is not equal to low values.

Function: Sender Severity: 12 Operator action:

- Review System log or error TD queue for messages prior to this message. TRM in the error message contains the EIBTRMID which is the principal facility associated with this error. Locate any messages associated with this principal facility.
- Review the EIBRCODE, EIBRESP, and EIBRESP2 fields in the detail portion of the message. They contain information about the cause of the problem. Refer to the CICS/ESA Application Programming Reference manual for an explanation of these values.
- 3. Correct the problem and restart communication.

System action: Fatal error - communication is ended.

000016 LU62 SEND ERROR

Explanation: As a Sender or Server, upon completion of a SEND command, EIBRCODE is not equal to a low value.

Function: Sender, Server

Severity: 12 Operator action:

 Review System log or error TD queue for messages prior to this message. TRM in the error message contains the EIBTRMID which is the principal facility associated with this error. Locate any messages associated with this principal facility.

- Review the EIBRCODE, EIBRESP, and EIBRESP2 fields in the detail portion of the message. They contain information about the cause of the problem. Refer to the CICS/ESA Application Programming Reference manual for an explanation of these values.
- 3. Correct the problem and restart communication.

System action: Fatal error – communication is ended.

000017 REMOTE SITE DEALLOCATED CONVERSATION

Explanation: As a Server, if a get request returns a "no message available response", a RECEIVE command is processed. Any of the following conditions can cause this response:

1. EIBRECV is equal to a low value, or 2. EIBFREE is equal to a low value, or 3. EIBERR is equal to a low value.

Function: Sender Severity: 8

Operator action: This is an informational message and no additional user action is normally required. The requester, by deallocating the conversation (in response to no messages being available) has caused the server to end communication.

System action: Communication is ended.

000023 INVLD RESP TYPE

Explanation: The SENDER received a response message

that does not conform to the format expected.

Function: Sender Severity: 8

Operator action: Review System log or error TD queue for messages prior to this message. Proper running should preclude this occurrence. Investigate the receiver and requester processes for programming errors.

System action: Fatal error – Communication is ended.

000024 INVLD RESP MSN Explanation: (Reserved)

000025 FATAL RESP TYPE
Explanation: (Reserved)

000026 RECOVERABLE RESP TYPE

Explanation: (Reserved)

000029 PARSER MSN ERROR

Explanation: (Reserved)

000030 PARSER TYPE ERROR

Explanation: (Reserved)

000031 PARSER PDM ERROR

Explanation: (Reserved)

000032 PARSER SID ERROR

Explanation: (Reserved)

000033 PARSER PN ERROR

Explanation: (Reserved)

000034 PARSER KEY ERROR

Explanation: (Reserved)

000035 PARSER APID ERROR

Explanation: (Reserved)

PARSER ORG DT ERROR 000038

Explanation: (Reserved)

000039 PARSER ORIG MSN ERROR

Explanation: (Reserved)

000040 PARSER BODY ERROR

Explanation: (Reserved)

000041 PARSER STATUS ERROR

Explanation: The received message does not have the

proper status value.

Function: Sender, Receiver

Severity: 8

Operator action: Review System log or error TD queue for messages prior to this message. Proper running should preclude this occurrence. Investigate the sender process for

programming errors.

System action: Fatal error - communication is ended.

000042 PARSER LENGTH ERROR

Explanation: The received message does not have the

proper length value.

Function: Sender, Server

Severity: 8

Operator action: Review System log or error TD queue for messages prior to this message. Proper running should preclude this occurrence. Investigate the sender process for programming errors.

System action: Fatal error - communication is ended.

QUEUE CONNECTION ERROR 000051

Explanation: The queue manager cannot be connected.

Function: Sender, Server

Operator action: Review the System log or error TD queue for messages prior to this message. Proper running should preclude this occurrence. Investigate the sender process for programming errors.

System action: Fatal error - communication is ended.

000052 **QUEUE OPEN ERROR**

Explanation: The Server or Sender could not open the associated transmission queue.

Function: Sender, Server

Severity: 12 Operator action:

1. Review the following fields in the error message:

QUEUE ID - Transmission queue name that failed.

CHANNEL ID - channel name that was connected. This channel identifies the corresponding transmission queue.

Last line of error message - Reason code returned from queuer and corresponding description.

2. Correct the problem and restart communications.

System action: Fatal error – communication is ended.

000053 **QUEUE GET ERROR**

Explanation: The Server or Sender could not get a message from the associated transmission queue even if there are messages in the transmission queue.

Function: Sender, Server

Severity: 12 Operator action:

1. Review the following fields in the error message:

QUEUE ID - Transmission queue name that failed.

CHANNEL ID - channel name that was connected. This channel identifies the corresponding transmission queue.

Last line of error message - Reason code returned from queuer and corresponding description.

2. Correct the problem and restart communications.

System action: Fatal error – communication is ended.

QUEUE PUT ERROR

Explanation: The RECEIVER could not put a message to

an application queue. Function: Receiver Severity: 12

1. Review the following fields in the error message:

QUEUE ID - application queue name that failed.

CHANNEL ID - channel name that was connected.

Last line of error message - Reason code returned from gueuer and corresponding description.

2. User action is based upon returned reason code.

For reason code MQRC-Q-FULL (2053) or MQRC-Q-SPACE-NOT-AVAILABLE (2056). The destination application queue was full and the message was placed on the dead letter queue. Determine if the destination queue should be expanded to accommodate more messages or an alternate destination used.

All other reason codes, correct the problem and restart communications.

System action: There are two possible system actions based upon the reason code returned:

- 1. Reason code of MQRC-Q-FULL or MQRC-Q-SPACE-NOT-AVAILABLE. Communication proceeds normally after the first MQPUT call failed to put a message on the dead-letter queue.
- 2. All other reason codes constitute a fatal error and communication is ended.

QUEUE PUT1 ERROR 000055

Explanation: The RECEIVER could not put a message to

the dead-letter queue. Function: Receiver Severity: 12 Operator action:

1. Review the following fields in the error message:

QUEUE ID - Dead-letter queue name that failed.

CHANNEL ID - channel name that was connected.

Last line of error message - Reason code returned from queuer and corresponding description.

2. Correct the problem and restart communications.

System action: Fatal error - communication is ended.

000056 QUEUE CLOSE ERROR

Explanation: The RECEIVER could not close an application

queue.

Function: Receiver Severity: 0 Operator action:

1. Review the following fields in the error message:

QUEUE ID - Application queue name that failed.

CHANNEL ID - channel name that was connected.

Last line of error message - Reason code returned from queuer and corresponding description.

2. Correct the problem and restart communications.

System action: Communication proceeds normally, however, the resources that remain open will be closed at an appropriate time.

000057 QUEUE DISC ERROR

Explanation: An error has occurred to DISCONNECT the

connecting Queue Manager. **Function:** Sender, Receiver

Severity: 12

Operator action: Review the System log or error TD queue for messages prior to this message. Proper running should preclude this occurrence. Investigate the sender process for programming errors.

System action: Fatal error - communication is ended.

000060 UNDEFINED QUEUE ERROR

Explanation: (Reserved)

000080 RECV RETURN LON STATUS

Explanation: (Reserved)

000081 RECV RETURN LON TYPE

Explanation: (Reserved)

000091 SIDRC RETURN FORMAT

Explanation: (Reserved)

000100 FUNCTION STARTED

Explanation: The requested function has been started

Function: Master Terminal

Severity: 0

Operator action: none

System action: Function is started

001000 FUNCTION DONE

Explanation: The requested function has been completed

Function: Master Terminal

Severity: 0

Operator action: none

System action: Function is completed.

001090 FUNCTION NOT DONE

Explanation: The requested function was ended because of

an error. The function was not completed.

Function: Master Terminal

Severity: 0

Operator action: Review the associated message prior to

this one.

System action: Function is ended with an error.

005000 CHANNEL CONNECTED

Explanation: Channel connection is successful.

Function: Sender, Receiver

Severity: 0

Operator action: None

System action: Platform negotiation begins.

005001 CHANNEL NEGOTIATIONS ACCEPTED

Explanation: Channel has completed negotiation with the

other platform.

Function: Sender, Receiver

Severity: 0

Operator action: None

System action: Message queue is opened.

005002 CHANNEL QUEUE OPENED

Explanation: Channel queue has been opened successfully.

Function: Sender, Receiver

Severity: 0

Operator action: None

System action: Message transfer begins.

005003 CHANNEL LU 6.2 CONNECTED

Explanation: LU 6.2 connection established.

Function: Sender, Receiver

Severity: 0

Operator action: None

System action: LU 6.2 conversation begins.

005004 CHANNEL RECEIVER ALLOCATED

Explanation: (Reserved)

005005 CHANNEL QUEUE EMPTY.

Explanation: (Reserved)

005006 CHANNEL QUEUE CLOSED

Explanation: Channel has successfully closed queue.

Function: Sender, Receiver

Severity: 0

Operator action: None

System action: Channel is disconnected.

005007 CHANNEL DISCONNECTED

Explanation: Channel has been disconnected from the

other platform.

Function: Sender, Receiver

Severity: 0

Operator action: None

System action: Channel is shutdown.

005008 CHANNEL SHUTDOWN

Explanation: Channel has been completely shutdown.

Function: Sender, Receiver

Severity: 0

Operator action: None

System action: Channel is marked INACTIVE.

005009 CHANNEL SHUTDOWN REQUEST SEND

Explanation: (Reserved)

006003 CHANNEL TCP/IP CONNECTED Explanation: TCP/IP connection established.

Function: Sender, Receiver

Severity: 0

Operator action: None

System action: TCP/IP conversation will begin.

006007 TCP/IP SESSION STARTED

Explanation: A communication session was started by the

Receiver MCA.

Function: Receiver

Severity: 0

Operator action: None System action: None

006010 TCP/IP FREE ERROR

Explanation: A TCP/IP connection terminated prematurely, possibly due to incomplete data from a remote connection.

Function: Sender, Receiver

Severity: 12 Operator action:

- Review system log or error TD Queue for messages prior to this message. TRM in the error message contains the EIBTRMID which is the principal facility associated with this error. Locate any messages associated with this principal facility.
- 2. Correct the problem and restart communication.

System action: Fatal error - communication is ended.

006013 TCP/IP ALLOC ERROR for program MQPTCPSV

Explanation: The MQ/Server program was unable to

allocate memory.

Function: Server

Severity: 12

Operator action: This error occurs when there is insufficient memory resource available. Check that other processes are not erroneously allocating memory, or rerun the client/server conversation when the VSE host is less

busy.

System action: Fatal error - Communication is ended.

006015 TCP/IP CONN ERROR for Program MQPSEND

Explanation: As a Sender upon completion of a CONNECT request, received an invalid return code.

Function: Sender Severity: 12 Operator action:

- Review system log or error TD Queue for messages prior to this message.
- Produce an auxiliary trace to determine the return code returned from the connect.

3. Correct problem and restart communication.

System action: Fatal error - communication is not

established.

006016 TCP/IP SEND ERROR for Program MQPSEND

Explanation: As a Sender or Server upon completion of a

SEND request received an invalid return code.

Function: Sender, Server

Severity: 12 Operator action:

- Review the system log or error TD Queue for messages prior to this message.
- 2. Produce an auxiliary trace to determine the return code returned from the send.
- 3. Correct the problem and restart communication.

System action: Fatal error - Communication is ended.

006017 TCP/IP RECV/RESP ERROR

Explanation: An attempt to receive TCP/IP data failed or

the response was other than as expected.

Function: Sender, Receiver

Severity: 12 Operator action:

- Review the system log or error TD Queue for messages prior to this message.
- Produce an auxiliary trace to determine the return code returned from the receive.
- 3. Correct the problem and restart communication.

System action: Fatal error - Communication is ended.

006020 TCP/IP SOCKET ERROR

Explanation: An error occurred when opening or setting the

attributes of a TCP/IP socket.

Function: Server Severity: 12 Operator action:

- 1. Check that TCP/IP is installed and running.
- Check that the TCP/IP phase is cataloged in a library that is concatenated ahead of SCEEBASE in the LIBDEF of the CICS startup JCL.

System action: Fatal error - communication cannot start.

006021 TCP/IP COMMS ERROR

Explanation: A TCP/IP conversation ended due to a transport protocol error, or an the use of a conversation was

attempted before it was established.

Function: Server Severity: 12 Operator action:

- 1. Check that TCP/IP is running.
- 2. Attempt to restart the conversation.

System action: Fatal error - communication is ended.

006022 TCP/IP LISTENER BIND ERROR

Explanation: The MQSeries Listener program attempted to

bind a port number to a TCP/IP socket and was

unsuccessful. Function: Listener Severity: 12 Operator action:

1. Check that the listener is not already running.

2. Check that another application is not using the port number configured for the Listener.

System action: Fatal error - Listener cannot start.

TCP/IP LISTENER ACCEPT ERROR 006023

Explanation: The MQSeries listener program attempted to

accept a remote conversation and failed.

This is not an error if the remote program ended before the conversation was accepted.

Function: Listener Severity: 8 Operator action:

1. Check that TCP/IP is running.

2. Restart the Listener.

System action: Error - Listener is ended.

TCP/IP LISTENER ERROR

Explanation: The MQSeries listener program ended due to

an unexpected error. Function: Listener Severity: 12 Operator action:

1. Check that TCP/IP is running.

2. Restart the listener.

System action: Fatal error - listener is ended.

006025 TCP/IP LISTENER STOPPED

Explanation: The MQSeries Listener program ended

normally, or due to an error. Function: Listener Severity: 0 Operator action:

1. Check the previous log entries for error messages. If there are no previous error messages the listener ended

2. Restart the listener when appropriate.

System action: Listener program ends.

TCP/IP INVALID CHANNEL TYPE

Explanation: The channel type value in a channel definition

is not valid. Function: Server Severity: 8

Operator action: Check the channel definition

documentation for valid channel type values and update the

channel definition appropriately.

System action: Error - Channel cannot be started.

006027 **TCP/IP NEGOTIATE FAILED**

Explanation: The conversation initial negotiation failed.

Function: Server Severity: 8

Operator action: Check that the local and remote channel

definitions are compatible.

System action: Error - channel cannot be started.

006028 TCP/IP PROTOCOL ERROR

Explanation: The protocol type value in a channel definition

is not valid. Function: Server Severity: 8

Operator action: Check the channel definition

documentation for valid protocol type values and update the

channel definition appropriately.

System action: Error - Channel cannot be started.

TCP/IP CONNECT FAILED 006029

Explanation: An attempt to establish a TCP/IP connection

failed.

Function: Server Severity: 12

Operator action: Check the channel definition to ensure that the IP address and port number are valid for the

intended remote host.

System action: Fatal error - conversation cannot be started.

TCP/IP UNKNOWN REMOTE CHANNEL ID 006030

Explanation: The channel name used in a remote conversation does not exist on the remote host.

Function: Server Severity: 8

Operator action: Create the channel definition on the

remote host.

System action: Error - communication is ended.

TCP/IP REMOTE QMGR NOT AVAILABLE

Explanation: The queue manager identified in for a remote

host is currently unavailable.

Function: Server Severity: 8

Operator action: Start the remote queue manager on the

remote host

System action: Error - communication is ended.

006032 TCP/IP CHANNEL STOPPED BY USER

Explanation: The channel being used in a remote

conversation has been disabled by a user.

Function: Server Severity: 8

Operator action: Restart the channel when appropriate.

System action: Error - communication is ended.

006033 TCP/IP CHANNEL NOT ACTIVE

Explanation: An attempt was made to use a channel that is

not currently started. Function: Server Severity: 8

Operator action: Start the channel when appropriate. System action: Error - communication is ended.

006034 TCP/IP CHANNEL STOPPED

Explanation: The channel stopped normally, or due to an

error

Function: Server Severity: 8 Operator action:

1. Check previous log messages for errors. If there are no errors, the channel stopped normally.

Restart the channel when appropriate.System action: Channel activity is ended.

006035 TCP/IP SYNCPOINT FAILED

Explanation: An attempt to perform a CICS SYNCPOINT

failed.

Function: Server Severity: 12

Operator action: Check the system log for previous error

messages

System action: Transaction changes are rolled back.

006036 TCP/IP MESSAGE PUT TO DLQ

Explanation: A message could not be delivered and was

written instead to a dead-letter queue.

Function: Server Severity: 8

Operator action: Examine the dead-letter queue for the

undelivered message.

System action: Message written to dead letter queue.

006037 TCP/IP INVALID REMOTE CHANNEL TYPE

Explanation: The channel type value in a channel definition

on a remote host is not valid.

Function: Server Severity: 8

Operator action: Check the channel definition

documentation for valid channel type values and update the

channel definition on the remote host appropriately. **System action:** Error - Channel cannot be started.

006038 TCP/IP XMITQ GET INHIBITED

Explanation: The transmission queue identified by a

channel definition has GET INHIBIT enabled.

Function: Server Severity: 8

Operator action: Disable GET INHIBIT on the transmission

queue.

System action: Error - messages cannot be read.

006039 TCP/IP REMOTE CHANNEL UNAVAILABLE

Explanation: The channel identified for a remote

conversation is unavailable.

Function: Server Severity: 8

Operator action: Start the channel on the remote host. **System action:** Error - channel cannot be started.

006040 TCP/IP CHANNEL ABEND

Explanation: The channel involved in a current conversation

was ended due to an error.

Function: Server Severity: 12

Operator action: Check the system log for previous error

nessages

System action: Fatal error - communication is ended.

006041 TCP/IP LISTENER STARTED

Explanation: The MQSeries Listener program started.

Function: Listener Severity: 0

Operator action: None

System action: Listener ready to accept remote

connections.

006042 TCP/IP SERVER STARTED

Explanation: The MQSeries Server program started.

Function: Server Severity: 0

Operator action: None

System action: MQSeries Server ready to process client

requests.

006043 TCP/IP SERVER STOPPED

Explanation: The MQSeries Server program stopped.

Function: Server Severity: 4

Operator action: Check previous system log messages to

determine whether this is normal or due to an error

System action: MQSeries server-client conversation ended.

006044 TCP/IP BAD SERVER COMMAREA

Explanation: The MQSeries Server program was started

with a commarea that is not valid.

Function: Server Severity: 12

Operator action: Check that the MQSeries Server is not being started by a program other than the MQSeries receiver

MCA.

System action: Fatal error - MQSeries server program

ended.

006045 TCP/IP SERVER ERROR

Explanation: An error occurred while the MQSeries server

was processing a client conversation.

Function: Server Severity: 8

Operator action: Check the system log for previous error

messages and respond to these.

System action: MQSeries server program completed with

errors.

006047 DATA CONVERSION CODE PAGE ERROR

Explanation: Data conversion from source code page to

target code page is not supported.

Function: Sender Severity: 8

Operator action: Check the requested code pages are

compatible and change if necessary.

System action: The Message Data is not converted.

006050 DATA CONVERSION SOURCE CODE PAGE

ERROR.

Explanation: The value in the source code page is an

unknown value. **Function:** Sender **Severity:** 8

Operator action: Check the source code page is valid.

System action: The Message Data is not converted.

006053 DATA CONVERSION TARGET CODE PAGE ERROR

Explanation: The value in the target code page is an

unknown value.

Function: Sender

Severity: 8

Operator action: Check the target code page is valid. System action: The Message Data is not converted.

006054 DEFAULT DATA CONVERSION CODE PAGE ERROR

Explanation: Default data conversion between the specified

code pages is not supported.

Function: Sender Severity: 8

Operator action: Check the default code pages specified in

the code page definition panel are compatible.

System action: The Message Data is not converted.

006054 DEFAULT DATA CONVERSION CODE PAGE ERROR

Explanation: Default data conversion between the specified

code pages is not supported.

Function: Sender Severity: 8

Operator action: Check the default code pages specified in

the code page definition panel are compatible.

System action: The Message Data is not converted.

006055 DATA CONVERSION IMS STRING ERROR

Explanation: The passed IMS string is the wrong length.

Function: Sender Severity: 8

Operator action: Change the IMS string length.

System action: The IMS message data is not converted.

006057 DATA CONVERSION PCF HEADER BAD LENGTH

Explanation: The passed PCF header is the wrong length.

Function: Sender Severity: 8

Operator action: Change the PCF header string length. The

buffer is too small for a complete PCF header.

System action: The PCF message data is not converted.

006058 DATA CONVERSION BAD ICONV RETURN CODE FOR LE CONVERSION

Explanation: Data Conversion Failed.

Function: Sender Severity: 8
Operator action:

1. Ensure the LE/VSE code page is available.

2. Trace Data should be meaningful to MQ Support.

System action: The Message Data is not converted.

006059 DATA CONVERSION TARGET CODE PAGE SET TO SOURCE CODE PAGE

Explanation: The target code was set to null.

Function: Sender Severity: 4

Operator action: Ensure the target code page is correctly

set.

System action: Data Conversion continues.

006060 DATA CONVERSION IS NOT SUPPORTED

Explanation: Data conversion is not supported between

specified code pages.

Function: Sender

Severity: 8

Operator action: Change the code pages to a pair that are

supported for Data Conversion. **System action:** Conversion Fails.

006063 DATA CONVERSION ERROR FINDING MQ ANCHOR RECORD

Explanation: MQ is not initialized correctly.

Function: Sender Severity: 12

Operator action: Try restarting MQSeries **System action:** Data conversion ends.

006999 TCP/IP UNEXPECTED ERROR

Explanation: An unexpected error has occurred.

Function: Server Severity: 8 Operator action:

1. Check the system log for previous error messages.

Check the QCODE in this error message, which is a numeric code that is meaningful to MQ system support.

System action: Error - Server will probably end.

010000 SYSTEM STARTED W/ ERRORS

Explanation: System being initialized but some queue or

channel definitions had errors. **Function:** Initialization of system

Severity: 12 Operator action:

 Review System log or error TD queue for messages prior to this message to identify problem definition.

2. Correct the appropriate definitions.

3. Shut down and reinitialize the system.

System action: Erroneous queues or channels are marked as DISABLED.

010001 SYSTEM STARTED W/ FILE ERRORS

Explanation: System being initialized but some queue files

had errors.

Function: Initialization of system

Severity: 12 Operator action:

 Review System log or error TD queue for messages prior to this message to identify problem definition.

2. Correct the appropriate definitions.

3. Shut down and reinitialize the system.

System action: Erroneous queues are marked DISABLED.

010002 SYSTEM STARTED W/ CHANNEL ERRORS

Explanation: System being initialized but some channel

definitions had errors.

Function: Initialization of system

Severity: 12 Operator action:

- Review System log or error TD queue for messages prior to this message to identify problem definition.
- 2. Correct the appropriate definitions.
- 3. Shut down and reinitialize the system.

System action: Erroneous channels are marked DISABLED.

010003 SYSTEM STARTED BUT SYSTEM CHANGED

Explanation: System being initialized but some definitions have been added or deleted while initialization is underway.

Function: Initialization of system

Severity: 8

Operator action: Do not perform configuration changes while the system is being initialized. Shut down and then reinitialize the system.

System action: If definitions were added then some of

these definitions may not have been used.

100000 SYSTEM STOPPED

Explanation: System being stopped while application is

running.

Function: System Shutdown

Severity: 0

Operator action: All applications and channels should be

ended before the system is shutdown. **System action:** End request.

100010 SYSTEM ACTIVE

Explanation: System being initialized but it is already active.

Function: Initialization of system

Severity: 0

Operator action: Shut down the system and initialize it

again.

System action: System initialization not performed.

100011 SYSTEM STARTED W/ NO QUEUES

Explanation: System being initialized but no queue

definitions found.

Function: Initialization of system

Severity: 4

Operator action: Add queue definitions and reinitialize

system.

System action: System initialized.

100012 SYSTEM STARTED W/ TOO MANY QUEUES

Explanation: System being initialized but too many queues

have been defined.

Function: Initialization of system

Severity: 12

Operator action: Delete some queue definitions and

reinitialize the system.

System action: System initialized with some queue

definitions.

100013 SYSTEM STARTED W/ TOO MANY CHANNELS

Explanation: System being Initialized but too many channel

definitions found.

Function: Initialization of system

Severity: 12

Operator action: Delete some channel definitions and

initialize the system.

System action: System initialized with some Channels.

100090 SYSTEM STARTED W/ NO SYSTEM DEFINITION

Explanation: System being Initialized but no System

Definition found.

Function: Initialization of system

Severity: 12

Operator action: Define Global System Definition and then

initialize the system.

System action: System initialization ended.

101000 QUEUE QDEPTH EXCEEDED

Explanation: The queue QDEPTH would have been exceeded if the PUT request had been performed. **Function:** General (I/O modules MQPQUE1 and

MQPQUE2) **Severity:** 8

Operator action: Perform one of the following:

- 1. Empty this queue either through an application or the queue maintenance facility.
- 2. Expand the QDEPTH number in the QUEUE definition and refresh the information for this queue.

System action: The PUT request was ended and the problem queue marked as "MAX".

101010 QUEUE CONCURRENT UPDATE HAS OCCURRED

Explanation: Two or more update requests were being received at one time for the same QSN record.

Function: General (I/O modules MQPQUE1 and

MQPQUE2)
Severity: 8
Operator action:

Review all ended requests.

2. Reprocess any legitimate requests.

System action: The first request was served and the remaining were rejected.

101015 QUEUE NOT FOUND

Explanation: MQPSSQ, a subroutine to start and stop a queue, reported that the queue to be processed was not

defined in the system.

Function: Start and stop queue

Severity: 8

Operator action: Reprocess any ended requests.

System action: The request was ended unsuccessfully.

101090 QUEUE STOPPED

Explanation: A request has been processed against a

STOPPED queue.

Function: Start and stop queue

Severity: 4

Operator action: START the problem queue

System action: End the request.

101091 QUEUE DISABLED

Explanation: Queue had errors during initialization.

Function: Initialization of system

Severity: 8
Operator action:

- Examine the queue definition and file allocation for problems.
- 2. Reinitialize System.

System action: The problem queue is marked STOPPED.

102090 QUEUE QSN NUMBER LIMIT HAS BEEN REACHED

Explanation: MQPQUE1, a subroutine serving all input-output requests for queues, detected that QSN would exceed the full word limitation of 99,999,999.

 $\textbf{Function:} \ \ \text{General (Input-output modules MQPQUE1 and}$

MQPQUE2) **Severity:** 8

Operator action: Perform one of the following:

- Perform file maintenance on this problem queue, for example, running the batch job MQPREORG.
- Process the online queue maintenance facility to delete messages using "Delete by Date/time".

System action: The PUT request for this queue was rejected.

102091 QUEUE NO SPACE AVAILABLE FOR PUT

Explanation: Queue encountered a NOSPACE condition for a PUT request.

Function: General (Input-output modules MQPQUE1 and MQPQUE2)

Severity: 8

Operator action: Perform one of the following:

- Perform file maintenance on this problem queue, for example, running the batch job MQPREORG.
- 2. Process the online queue maintenance facility to delete messages using "Delete by Date/time".

System action: End the request and mark queue "FULL".

102092 QUEUE NO SPACE AVAILABLE

Explanation: Queue encountered errors for an UPDATE

request, NOSPACE condition occurred.

Function: General (Input-output modules MQPQUE1 and MQPQUE2)

Severity: 8

Operator action: Perform one of the following:

- Perform file maintenance on this problem queue, for example, running the batch job MQPREORG.
- Process the online queue maintenance facility to delete messages using "Delete by Date/time".

System action: End the request and mark queue "FULL".

104021 DUAL QUEUE ERROR

Explanation: Dual destination queue has been STOPPED

or was not initialized properly.

Function: General (Input-output modules MQPQUE1 and

MQPQUE2) **Severity:** 8

Operator action: Perform one of the following:

- 1. Try to restart the dual queue.
- Examine and correct the queue and file definition for this queue. Refresh the queue or reinitialize system.

System action: Marked dual queue as "recovery needed".

104022 DUAL QUEUE FILE ERROR

Explanation: Dual destination queue had file error or was

not initialized properly.

Function: General (Input-output modules MQPQUE1 and

MQPQUE2) **Severity:** 8

Operator action: Perform one of the following:

- 1. Try to restart the dual queue.
- 2. Examine and correct the queue and file definition for this queue. Refresh the queue or reinitialize system.

System action: Marked dual queue as "recovery needed".

104023 DUAL QUEUE LOGIC ERROR

Explanation: Dual destination queue does not match

Source queue.

Function: Master Terminal

Severity: 8

Operator action: Examine and correct the queue and file definition for this queue. Refresh the queue or reinitialize

system.

System action: Marked dual queue as "recovery needed".

105090 QUEUE TRIGGER ERROR

Explanation: MQPSSQ, a subroutine to start and stop a queue, encountered an error to start MQ02, a transaction that handles the trigger function.

Function: Start and stop queue

Severity: 12

Operator action: Examine the CICS tables to correct the

problem.

System action: The request was ended unsuccessfully.

105091 QUEUE TRIGGER DATA ERROR

Explanation: MQPAIP2, a program handling trigger function, received erroneous data and could not fulfil the

request.

Function: Application Interface

Severity: 12

Operator action: Contact system support for MQSeries for

VSE.

System action: The request was ended unsuccessfully.

109000 ACTION NOT AUTHORIZED

Explanation: NOAUTH condition flagged by CICS when a

resource security check failed.

Function: General (CICS Interface)

Severity: 12

Operator action: Review security mechanism.

System action: The request was ended unsuccessfully.

300000 ACTION NOT SUPPORTED

Explanation: Module has been LINKed with an incorrect

function.

Function: General (CICS Interface)

Severity: 12

Operator action: Review application for call format.

System action: End the request.

300010 PROGRAM STARTED INCORRECTLY

Explanation: Module has been STARTed with incorrect

function.

Function: General (CICS Interface)

Severity: 12

Operator action: Review application for call format.

System action: End the request.

300020 PROGRAM HAS REPEATED ERRORS

Explanation: MAPFAIL condition raised in Master Terminal

(MQMT) panels.

Function: General (CICS Interface)

Severity: 12

Operator action: Review PPT for MAP modules and correct

the problem.

System action: End the request.

300030 QUEUE LOCK TABLE IS FULL

Explanation: Insufficient queue lock entries present to insert

a new entry.

Function: General (Control Module MQPLOCK)

Severity: 12

Operator action: Review application for multiple message retrieval without a SYNCPOINT. If there is not an application problem, increase the queue lock count to a higher value. Note that this value is used to calculate an incore table.

System action: End the request.

301000 EXPECTED RECORD IS MISSING

Explanation: An expected message was found missing.

This normally occurs during a Deletion request.

Function: Master Terminal

Severity: 8

Operator action: Restart the application.

System action: End the request.

301010 DUPLICATE RECORD HAS OCCURRED

Explanation: A duplicate message was found. This normally

occurs during a PUT request. Function: General (MQPQUE1)

Severity: 8

Operator action: Restart the application.

System action: End the request.

309010 QUEUE CHECKPOINT RECORD MISSING

Explanation: A queue checkpoint was requested but no

checkpoint record was found on this queue.

Function: Master Terminal

Severity: 12

Operator action: Initialize the system and restart the

application

System action: End the request.

400000 LINK ERROR

Explanation: Unable to perform a LINK request.

Function: General (CICS Interface)

Severity: 12

Operator action: Examine any prior messages for actual

problem.

System action: End the request.

400001 LINK DFHCOMMAREA SIZE INCORRECT

Explanation: Expected DFHCOMMAREA length was

incorrect.

Function: General (CICS Interface)

Severity: 12

Operator action: Examine any prior messages for the

actual problem.

System action: End the request.

400002 LINK DFHCOMMAREA DATA INCORRECT

Explanation: Expected DFHCOMMAREA data is incorrect.

Function: General (CICS Interface)

Severity: 12

Operator action: Examine any prior messages for actual

problem.

System action: End the request.

400003 RETURN FROM LINK ERROR

Explanation: A LINK request ended in an abnormal

condition.

Function: General (CICS Interface)

Severity: 12

Operator action: Examine any prior messages for actual

problem.

System action: End the request.

400010 MOVE ERROR

Explanation: Internal MOVE of data has found corrupt data.

Function: General Severity: 12

Operator action: Examine any prior messages for actual

problem.

System action: End the request.

402000 INTERNAL STRUCTURE MISSING

Explanation: Internal Structure was found missing.

Function: General Severity: 12

Operator action: Examine any prior messages for actual

problem.

System action: End the request.

402090 INTERNAL STRUCTURE HAS ERRORS

Explanation: Internal Structure corrupted.

Function: General Severity: 12

Operator action: Examine any prior messages for the

actual problem.

System action: End the request.

501001 CHANNEL FREE ERROR

Explanation: (Reserved)

501002 EIB ERROR

Explanation: RECEIVER encounters an error:

- 1. Upon completion of a GETMAIN command, the EIBRCODE was not equal to low values, or
- 2. Upon completion of a RECEIVE command:

RESP not equal to TERMERR, and EIBFREE equal to low values, and EIBERR not equal to low values.

Function: Receiver Severity: 12 Operator action:

- Review the system log or error TD queue for messages prior to this message. TRM in the error message contained the EIBTRMID, which is the principal facility associated with this error. Locate any messages associated with this principal facility.
- Review the EIBRCODE, EIBRESP, and EIBRESP2 fields in the detail portion of the message. They contain information about the cause of the problem. Refer to the CICS/ESA Application Programming Reference manual for an explanation of these values.
- 3. Correct the problem and restart communications.

System action: Fatal error – communication was ended.

501003 CHANNEL STAT ERROR

Explanation: (Reserved)

501004 CHANNEL ALLOC ERROR

Explanation: (Reserved)

501005 CHANNEL ALLOC RETRY ERROR

Explanation: (Reserved)

501006 CHANNEL CONNECT ERROR

Explanation: RECEIVER or SENDER cannot connect a

channel.

Function: Sender, Receiver

Severity: 12 Operator action:

1. Review the following fields in the error message:

CHANNEL ID - channel name that was being connected.

Last line of error message - Reason code returned from queue and corresponding description.

2. Correct problem and restart communication.

System action: Fatal error - communication was ended.

501008 CHANNEL SEND ERROR

Explanation: RECEIVER issued a SEND command and its

EIBRCODE is not normal (zeros).

Function: Receiver Severity: 12 Operator action:

 Review the system log or error TD queue for messages prior to this message. TRM in the error message contained the EIBTRMID, which is the principal facility associated with this error. Locate any messages associated with this principal facility.

- Review the EIBRCODE, EIBRESP, and EIBRESP2 fields in the detail portion of the message. They contain information about the cause of the problem. Refer to the CICS/ESA Application Programming Reference manual for an explanation of these values.
- 3. Correct the problem and restart communications.

System action: Fatal error – communication was ended.

501009 RECEIVER RESPONSES WITH ERROR

Explanation: SENDER received a rejection from

RECEIVER to end communication.

Function: Sender Severity: 12

Operator action: Review the error reason code to determine the reason of the rejection and restart the

communication after correction.

System action: Fatal error – communication was ended.

501010 INVALID RESPONSE TYPE

Explanation: Unsupported Message Segment Type

received.

Function: Sender Severity: 12

Operator action: Review the Segment type and restart

communications without the problem type.

System action: Fatal error - communication was ended.

501011 CHANNEL RESPONSE MSN ERROR

Explanation: (Reserved)

501012 CHANNEL RESPONSE HAS FATAL ERROR

Explanation: (Reserved)

501013 CHANNEL RE-NEGOTIATION

Explanation: RECEIVER rejects a channel parameter and

makes a counter proposal for renegotiation

Function: Receiver

Severity: 4

Operator action: No action is needed unless remote platform can not accept the conflicting parameter. If this happens then the conflicting parameter must be changed on

this or the remote platform.

System action: Reject this proposal and continue on

negotiation.

501014 UNKNOWN ENCODING

Explanation: Transmission Segment Header contains

unknown encoding.

Function: Sender, Receiver **Severity:** 4

Operator action: None

System action: Disregard the error and continue on

initiation.

501015 INVALID TRANSMISSION SEGMENT HEADER

Explanation: Transmission Segment Header contains either

wrong type or invalid format. **Function:** Sender, Receiver

Severity: 4

Operator action: None

System action: Disregard the error and continue on

initiation.

501016 UNSUPPORTED CODED CHARACTER SET ID

(CCSID)

Explanation: Coded character set ID in used is not

supported.

Function: Sender, Receiver

Severity: 4

Operator action: none

System action: Disregard the error and try another CCSID

if anv.

501017 INVALID MESSAGE SEGMENT HEADER

Explanation: Message Segment Header is invalid.

Function: Sender, Receiver

Severity: 4

Operator action: None

System action: Disregard the error and re-try.

501018 INVALID TRANSMISSION QUEUE HEADER

Explanation: Transmission queue header is invalid.

Function: Sender, Receiver

Severity: 4

Operator action: None

System action: Disregard the error and re-try.

501019 INITIATION ERROR

Explanation: Error encountered during initiation.

Function: Sender, Receiver

Severity: 4

Operator action: None

System action: Disregard the error and continue initiation.

501020 INVALID FAP LEVEL

Explanation: The protocol in use was not supported.

Function: Sender, Receiver

Severity: 4

Operator action: None

System action: Disregard the error and continue initiation.

501021 MESSAGE SIZE TOO BIG

Explanation: The message size was too large to be

processed.

Function: Receiver

Severity: 4

Operator action: None

System action: Select a smaller message size and continue

negotiation.

501022 MESSAGE WRAP ERROR

Explanation: The message sequence number wrap around

value could not be accepted. **Function:** Sender, Receiver

Severity: 4

Operator action: None

System action: Select a smaller value and continue

negotiation.

501023 QUEUE MANGER DOWN DURING ACCESSING DLQ

Explanation: The message was not put into the Dead Letter

Queue because the system was not running.

Function: Receiver

Severity: 8

Operator action: Initiate the system using MQIT or, through

the MQMT panels.

System action: Process was ended.

501024 QUEUE MANAGER IS DOWN

Explanation: Communication could not be established

because the queue manager is not running.

Function: Sender, Receiver

Severity: 8

Operator action: Initiate the system using MQIT or, through

the MQMT panels.

System action: Process is terminated.

501025 UNKNOWN CHANNEL ID (INBOUND)

Explanation: The communication cannot be established because the channel id received from the remote system is

not defined locally.

Function: Sender, Receiver

Severity: 8

Operator action: Check the channel id to see if it is correct. Define this in the local definitions or correct the remote

system as necessary.

System action: The communication session is terminated.

501026 CHANNEL ERROR

Explanation: (Reserved)

501027 CHANNEL BUSY

Explanation: SENDER reported there was a message

waiting to be queued on the channel name.

Function: Sender Severity: 12 Operator action:

1. Review the CHANNEL ID field in the error message.

2. Determine why a second channel was started.

3. Validate channel configuration.

System action: Fatal error – communication was ended.

501028 CHANNEL RE-SYNC ERROR

Explanation: Expected TCF-Confirm-Request flag was not

turned on in the received initiation message.

Function: Sender, Receiver

Severity: 4

Operator action: none

System action: Disregard the error and continue on

initiation.

501029 CHANNEL STATUS ERROR

Explanation: (RESERVED)

501030 MESSAGE LENGTH ERROR

Explanation: RECEIVER encountered one of the following:

- The length of the application portion of the message specified in the header exceeded the maximum length defined for this channel.
- The length of the application portion of the message received was not equal to the length specified in the header.

Function: Receiver Severity: 8

Operator action: For the first explanation:

- Review the Max Transmission Size and the Max Message Size in the detail portion of the message.
- Check the configuration of the Receiver channel to ensure that the maximum message size was set correctly.
- 3. Check the configuration of the Sender.
- 4. Reconfigure if necessary and restart communication.

For the second explanation:

- Review the Max Transmission Size and the Max Message Size in the detail portion of the message.
- Proper running should preclude this occurrence. Investigate the sender and server process for programming errors.
- 3. Correct the problem and restart communications.

System action: Fatal error - communication was ended.

501031 MESSAGE-PER-BATCH TOO BIG

Explanation: The maximum number of messages allowed in

a batch was too large to be handled.

Function: Sender, Receiver

Severity: 4

Operator action: None

System action: Select a smaller size and continue

negotiation.

501032 MAX TRANSMISSION SIZE TOO BIG

Explanation: The maximum transmission size was too large

to be handled.

Function: Sender, Receiver

Severity: 4

Operator action: None

System action: Select a smaller size and continue

negotiation.

501050 RESET MSN

Explanation: Remote platform Message Sequence Number

was reset.

Function: Sender, Receiver

Severity: 4

Operator action: None

System action: Validate that the MSN was within one of the

current MSN on this platform.

All messages starting with 6000 are severe messages displayed on the CICS terminals from which MQSeries Administrator Dialogs (MQMT) have been started.

These messages indicate failures in the MQSeries code itself. Each message number is followed by the program name in which the failure occurred.

If after checking, and making any possible corrections, the problem persists, report this to your IBM support organization. You should include the message number, together with the names of the modules and any other information.

600001 Prog: xxxxxxxx Error detected. Contact Support.

Explanation: CICS has detected an error condition not

handled by a specific routine.

Severity: 8

Operator action: Report to IBM **System action:** The dialog was ended.

600005 Prog: xxxxxxxx ABEND Code zzzz Contact Support.

Explanation: The program ended due to a CICS problem and the ABEND code *zzzz* was returned to a HANDLE

ABEND routine. **Severity:** 8

Operator action: Report to IBM System action: The dialog was ended.

600007 Prog: xxxxxxxx File: yyyyyyy Not Found. Contact Support.

Explanation: A request has been issued against the file

yyyyyyy, but it was not defined in the FCT

Severity: 8

Operator action: Contact your system administrator and check whether all MQSeries files were defined in the CICS File Control Table (FCT), and physically allocated by VSAM.

System action: The dialog was ended.

600009 Prog: xxxxxxxx File: yyyyyyy DISABLED. Contact Support.

Explanation: CICS tried to access the file *yyyyyyy* which

was not enabled. **Severity:** 8

Operator action: Use "CEMT S DATA" to set the file ENABLED. If the DISABLED status persists, check with the

System Administrator.

System action: The dialog was ended.

600011 Prog: xxxxxxxx File: yyyyyyy ILLOGIC error. Contact Support.

Explanation: Usually this is related to file input and output. This condition is returned by CICS when the error does not fall within one of the other CICS response categories.

Severity: 8

Operator action: Report to IBM System action: The dialog was ended.

600017 Prog: xxxxxxxx File: yyyyyyy I/O error. Contact Support.

Explanation: Normally this is due to hardware errors.

Severity: 8

Operator action: Check the System console for more

details

System action: The dialog was ended.

600019 Prog: xxxxxxxx File: yyyyyyy Record not found. Contact Support.

Explanation: The program tried to read a record but the

request failed. Severity: 8

Operator action: Report to IBM.

System action: The dialog was ended.

600021 Prog: xxxxxxxx File: yyyyyyy is not open. Contact Support.

Explanation: CICS tried to access a file which had not been opened, and was unable to open it. This can happen when

the file is already in use by another partition.

Severity: 8

Operator action: Use "CEMT I DATA" and try to open it

manually.

System action: The dialog was ended.

600023 Prog: xxxxxxxx INVREQ error Contact Support.

Explanation: A request was received by CICS and cannot

be processed for various reasons.

Severity: 8

Operator action: Report to IBM System action: The dialog was ended.

600025 Prog: xxxxxxxx MAPFAIL error Contact Support.

Explanation: CICS was unable to display a BMS map on

the terminal. **Severity:** 8

Operator action: Report to IBM System action: The dialog was ended.

600027 Prog: xxxxxxxx TRANSID error Contact Support.

Explanation: MQseries tried to initiate a transaction, but this

transaction was not found in the CICS tables.

Severity: 8

Operator action: This is probably an installation error. Check whether the MQSeries group has been correctly installed in the DFHCSD file, and activated. Use CEMT I TRAN(MQ*) to verify this. If everything appears to be correct,

report the problem to IBM.

System action: The dialog was ended.

800000 CICS ERROR CONDITION REACHED Explanation: ERROR condition of CICS occurred.

Function: General (CICS Interface)

Severity: 12

Operator action: Investigate the error. **System action:** End the request.

800010 INVALID REQUEST CONDITION

Explanation: INVREQ (Invalid Request) condition of CICS

reached.

Function: General (CICS Interface)

Severity: 12

Operator action: Investigate the error. **System action:** End the request.

800011 ILLOGIC CONDITION

Explanation: ILLOGIC condition of CICS occurred.

Function: General (CICS Interface)

Severity: 12

Operator action: Investigate the error. **System action:** End the request.

800090 ERROR CONDITION DURING CHECKPOINT PROCESSING

Explanation: A general error occurred while processing the

checkpoint record of a queue file.

Function: General (I/O modules MQPQUE1 and

MQPQUE2) **Severity:** 12

Operator action: Use LISTCAT to review the VSAM file

containing this queue file.

System action: End the request.

800099 CICS ABEND CONDITION REACHED

Explanation: ABEND condition of CICS occurred. **Function:** General (CICS Interface)

Severity: 12

Operator action: Investigate the error. **System action:** End the request.

801012 FILE NOTOPEN CONDITION

Explanation: A CICS file entry has been CLOSED.

Function: General (CICS Interface)

Severity: 12

Operator action: Check install of CICS table.

System action: End the request.

801019 DISABLE CONDITION

Explanation: A CICS table entry has been DISABLED.

Function: General (CICS Interface)

Severity: 12

Operator action: Check install of CICS table.

System action: End the request.

802000 NO STORAGE CONDITION

Explanation: A CICS storage is not available.

Function: General (CICS Interface)

Severity: 12

Operator action: Check that the user task has not freed

storage.

System action: End the request.

803001 LENGTH ERROR CONDITION

Explanation: A record was larger than expected.

Function: General (CICS Interface)

Severity: 12

Operator action: Check that the product has been correctly

installed.

System action: End the request.

808000 **MAPFAIL CONDITION**

Explanation: A CICS transaction is missing.

Function: General (CICS Interface)

Severity: 12

Operator action: Check install of CICS PPT table for maps.

System action: End the request.

PGMIDERR CONDITION

Explanation: A CICS program id is missing.

Function: General (CICS Interface)

Severity: 12

Operator action: Check install of CICS PPT table.

System action: End the request.

809010 **FILEID CONDITION**

Explanation: No file was available to process.

Function: General (CICS Interface)

Severity: 12

Operator action: Check install for CICS FCT table.

System action: End the request.

NOFILE CONDITION

Explanation: No file was available to process.

Function: General (CICS Interface)

Severity: 12

Operator action: Check install for CICS FCT table.

System action: End the request.

IO ERROR CONDITION

Explanation: A CICS I/O error has occurred.

Function: General (CICS Interface)

Severity: 12

Operator action: Check CICS log and EIB codes.

System action: End the request.

809050 TRANIDERR CONDITION

Explanation: A CICS transaction is missing.

Function: General (CICS Interface)

Severity: 12

Operator action: Check install of CICS PCT table.

System action: End the request.

ENVIRONMENT RECORD

Explanation: Setup of Environment has not been

performed.

Function: Set up system

Severity: 8

Operator action: Process Transaction MQSE to setup

System action: End the request.

Console Messages

The following messages are informational only.

MQI0001I MQSeries for VSE/ESA starting initialization.

MQ100031 MQSeries initialization is complete.

MQ100051 FILE: QUEUE: (nnnnnn) Explanation: nnnnnn can be one of:

> Not found Cannot enable Cannot open

MQI0011I MQSeries for VSE/ESA ending. MQI0013I MQSeries termination is complete. MQI0021I MQSeries for VSE/ESA environment

initializing.

MQ100231 MQSeries for VSE/ESA environment complete. MQ100251 MQSeries for VSE/ESA shutdown complete.

Appendix I. Security implementation

This appendix provides a sample security configuration. The sample includes configuration for:

- · MQSeries datasets
- MQSeries transactions
- MQSeries system users
- Application users
- Connections
- Queues
- Batch users
- Clients
- · MQSeries startup
- MQSeries shutdown

The examples in this appendix use CA-Top Secret® as the External Security Manager (ESM).

Note: The examples in this appendix are only a sample security configuration, and are not intended to define how you should secure your VSE/ESA to CICS TS systems.

Before you install

Before installation, you need to make several decisions regarding security. The first is whether to install security or not. If you do want to install security, as this appendix assumes, you need to:

- · modify the MQCICDCT sample JCL
- · modify the SYSIN installation parameter file

These two steps are described in Chapter 2, "Installation" on page 9.

The MQCICDCT.Z sample DCT definition file must be modified if you want a user other than the CICS default user to log messages to the SYSTEM.LOG. Remember that logging messages requires CONNECT and QUEUE authority.

This example uses a user other than the CICS default user. The DCT definition should be changed as follows:

```
MQER DFHDCT TYPE=INTRA,

RSL=PUBLIC,

DESTID=MQER,

DESTFAC=FILE,

USERID=MQADMIN, <--- Note insertion

TRANSID=MQER,

TRIGLEV=1
```

The SYSIN.Z installation configuration file contains default settings for security, where the default is DISABLED. You must change this default to ENABLED before installation. However, you cannot do this until you have installed the MQSeries library from tape.

© Copyright IBM Corp. 1995, 2000 **243**

System and application users

The relevant entries in the SYSIN parameter file follow the QMDEF heading and should be changed from:

QM-STATUS-SECURITY DISABLED QM-AUDIT-SECURITY DISABLED

To:

QM-STATUS-SECURITY ENABLED QM-AUDIT-SECURITY ENABLED

Note that the AUDIT parameter is not implemented in Version 2.1.1, but is reserved for future expansion. It is enabled in this example for consistency.

External security manager configuration

For MQSeries security to work, certain facilities must be available with your ESM. For CA-Top Secret®, you need to ensure the following settings exist in the system parameter file:

FACILITY(CICSPROD=MODE=FAIL)
FACILITY(CICSPROD=FACMATRX=YES)
FACILITY(CICSPROD=EXTSEC=YES)
FACILITY(CICSPROD=XFCT=YES)
FACILITY(CICSPROD=XDEF)
FACILITY(CICSPROD=XUSER=YES)
FACILITY(CICSPROD=RES)

These parameters assume that the facility of the MQSeries CICS region will be CICSPROD. If you are using CICSTEST, or a different facility, you should make the appropriate changes to the parameter file.

The CICSPROD=RES parameter ensures the standard MQSeries classes are available. If you change the parameter file, you also need to stop and restart your CA-Top Secret® system.

System and application users

This example uses the following system users:

CICSP1 CICS region user
CICSP1DF CICS default user

MQM Owner of all MQSeries resources

MQADMIN MQSeries Startup and Administrative user

The example also uses the following application users:

JOHNS Application user

JANED Application user

SHELLYS Client user

STEVEJ Batch user

```
To create these users, you might use the following TSS commands:
    -- CICS & MQ Departments
    TSS CREATE(CICSP1G) NAME('CICSP1 GROUP')
                                                       TYPE (DEPARTMENT)
                         NAME ('MQSERIES 2.1.1 GROUP') TYPE (DEPARTMENT)
    TSS CREATE(MQ)
    -- CICS System Users
    TSS CREATE(CICSP1)
                         NAME('CICSP1 REGION') TYPE(USER) FAC(BATCH)
                         DEPT(CICSP1G) PAS(P1CICS,0)
                         MASTFAC(CICSPROD) NORESCHK NOLCFCHK NODSNCHK
    TSS CREATE(CICSP1DF) NAME('CICSP1 DEFAULT USER') TYPE(USER)
                          DEPT(CICSP1G) PAS(NOPW,0) FAC(CICSPROD)
    -- MQ System Users
    TSS CREATE (MQM)
                          NAME('MQM OWNER')
                                                        TYPE (USER)
                          DEPT(MQ) PAS(MQSER1ES,0) FAC(CICSPROD)
                         NAME('MQSERIES ADMIN USER') TYPE(USER)
    TSS CREATE (MQADMIN)
                          DEPT(CICSP1G) PAS(ADM1N,0) FAC(CICSPROD)
    -- MQ Application Users
    TSS CREATE (JOHNS)
                         NAME('JOHN SMITH')
                                                        TYPE (USER)
                          DEPT(MQ) PAS(SM1TH,0)
                                                  FAC(CICSPROD)
    TSS CREATE (JANED)
                         NAME('JANE DOE')
                                                       TYPE (USER)
                         DEPT(MQ) PAS(DOE,0)
                                                  FAC(CICSPROD)
    TSS CREATE(SHELLYS)
                         NAME('SHELLY SIMPSON')
                                                        TYPE (USER)
                          DEPT(MQ) PAS(SIMPSON,0) FAC(CICSPROD)
    TSS CREATE(STEVEJ)
                         NAME('STEVEN JONES')
                                                       TYPE (USER)
                          DEPT(MQ) PAS(JONES,0)
                                                  FAC (BATCH, CICSPROD)
```

MQSeries datasets

Before you start up your CICS and MQSeries systems, you should consider MQSeries dataset security. There is little point in protecting MQSeries resources, but then allowing unrestricted access to the MQSeries datasets in which such objects reside.

To protect your datasets in CICS, assuming they use the default names provided with the sample JCL, you could use the following TSS commands:

```
-- Assign ownership
TSS ADD (MQM) FCT (MQFCNFG)
TSS ADD(MQM) FCT(MQFLOG)
TSS ADD (MQM) FCT (MQFMON)
TSS ADD (MQM) FCT (MQFERR)
TSS ADD (MOM) FCT (MOFREOR)
TSS ADD (MQM) FCT (MQFSSET)
TSS ADD(MQM) FCT(MQFI001)
TSS ADD(MQM) FCT(MQFI002)
TSS ADD(MQM) FCT(MQFI003)
TSS ADD(MQM) FCT(MQF0001)
TSS ADD (MQM) FCT (MQF0002)
TSS ADD(MQM) FCT(MQF0003)
-- Assign permissions to Admin user
TSS PER(MQADMIN) FCT(MQFCNFG) ACC(ALL)
TSS PER(MQADMIN) FCT(MQFLOG) ACC(ALL)
TSS PER(MQADMIN) FCT(MQFMON)
                               ACC(ALL)
TSS PER(MQADMIN) FCT(MQFERR)
                              ACC(ALL)
```

Resource ownership

TSS PER(MQADMIN) FCT(MQFREOR) ACC(ALL)
TSS PER(MQADMIN) FCT(MQFSSET) ACC(ALL)
TSS PER(MQADMIN) FCT(MQFI001) ACC(ALL)
TSS PER(MQADMIN) FCT(MQFI002) ACC(ALL)
TSS PER(MQADMIN) FCT(MQF1003) ACC(ALL)
TSS PER(MQADMIN) FCT(MQF0001) ACC(ALL)
TSS PER(MQADMIN) FCT(MQF0002) ACC(ALL)
TSS PER(MQADMIN) FCT(MQF0003) ACC(ALL)

At this point, because the facilities matrix for CICSPROD has XFCT= YES, no users other than MQM and MQADMIN have access to the MQSeries datasets under CICS. Appropriate permissions for other users are described later.

You should also protect your datasets outside CICS. To do this, you might use the following:

TSS ADD (MQM) DSN (MQSERIES)

This command establishes generic ownership of all datasets that are prefixed with MQSERIES.

Protecting transactions

The CICSPROD=XDEF facility matrix setting ensures that users cannot run transactions without explicit permission. In this example, you grant full access to the MQADMIN user, and restricted access to application users:

```
TSS ADD (MQADMIN) TRANS (CICSPROD, MQ(G), TST(G))
```

By default, with CA-Top Secret®, transactions beginning with TS are in the protection bypass list. Because MQSeries uses TST1, TST2, and TST3 transactions, to introduce protection, you should issue the following command:

```
TSS MODIFY FAC(CICSPROD=PROTADD(TRANID=TST))
```

You should also consider protecting programs. In this example, restricting access to transactions in CICS should be sufficient, and the protection of programs is omitted.

Resource ownership

The ESM classes that are relevant to MQSeries for VSE/ESA are:

- MQADMIN
- MQCONN
- MQQUEUE

Resources defined to these classes must first have ownership. For this example, all such resources will be owned by user MQM. You can assign ownership as follows:

```
TSS ADD(MQM) MQADMIN(VSE.QM1)
TSS ADD(MQM) MQCONN(VSE.QM1)
TSS ADD(MQM) MQQUEUE(VSE.QM1)
```

Because these classes are generic, all resources prefixed VSE.QM1 are owned automatically by user MQM. At this point, no specific resources have been defined. Appropriate user permissions for class resources are described later.

Resource protection At this point, MQSeries datasets and transactions are protected. You are now ready to grant users access to MQSeries resources. These include: Connections Queues This example makes the following assumptions: All application users have authority to connect to the MQSeries queue manager. Queue TEST.Q1 is defined in file MQFI001. Queue TEST.Q2 is defined in file MQFI002. Queue TEST.Q3 is defined in file MQFI003. · Application user JOHNS requires read/write authority to all three application queues. Application user JANED requires read/write authority to TEST.Q1 and TEST.Q2. Application user SHELLYS is a client user and requires authority to read/write to TEST.Q3. Application user STEVEJ is a batch user and requires authority to browse TEST.Q3. To grant authority to all users to connect to the MQSeries queue manager, issue the following commands: TSS PER(MQADMIN) MQCONN(VSE.QM1.CICS) ACC(READ) TSS PER(JOHNS) MQCONN(VSE.QM1.CICS) ACC(READ) TSS PER(JANED) MQCONN(VSE.QM1.CICS) ACC(READ) TSS PER(SHELLYS) MQCONN(VSE.QM1.CICS) ACC(READ) TSS PER(STEVEJ) MQCONN(VSE.QM1.CICS) ACC(READ) Note that the MQADMIN user is also the user assigned to the MQER DCT entry. This user must have CONNECT authority and must be able to write to the SYSTEM.LOG queue. To grant authority to each user to access specific queues, using the assumptions listed earlier, issue the following commands: TSS PER(MQADMIN) MQQUEUE(VSE.QM1) ACC(ALL) MQQUEUE(VSE.QM1.TEST.Q1) ACC(READ, UPDATE) TSS PER(JOHNS) TSS PER(JOHNS) MQQUEUE(VSE.QM1.TEST.Q2) ACC(READ, UPDATE) TSS PER(JOHNS) MQQUEUE(VSE.QM1.TEST.Q3) ACC(READ, UPDATE) TSS PER(JANED) MQQUEUE(VSE.QM1.TEST.Q1) ACC(READ, UPDATE) TSS PER(JANED) MQQUEUE(VSE.QM1.TEST.Q2) ACC(READ, UPDATE) TSS PER(SHELLYS) MQQUEUE(VSE.QM1.TEST.Q3) ACC(READ, UPDATE)

TSS PER(STEVEJ) MQQUEUE(VSE.QM1.TEST.Q3) ACC(READ)

Batch user permissions

Access to underlying MQSeries datasets must also be granted. Following the listed assumptions, you need to issue the following commands:

```
TSS PER(JOHNS)
                 FCT(MQFI001) ACC(INQUIRE, READ, WRITE)
TSS PER(JOHNS)
                 FCT(MQFI002) ACC(INQUIRE, READ, WRITE)
TSS PER(JOHNS)
                 FCT(MQFI003) ACC(INQUIRE, READ, WRITE)
TSS PER(JANED)
                 FCT(MQFI001) ACC(INQUIRE, READ, WRITE)
TSS PER(JANED)
                 FCT(MQFI002) ACC(INQUIRE, READ, WRITE)
TSS PER(SHELLYS) FCT(MQFI003) ACC(INQUIRE, READ, WRITE)
TSS PER(STEVEJ) FCT(MQFI003) ACC(INQUIRE, READ)
```

For testing purposes, you can use the TST2 transaction, which allows users to read and write messages to queues. To allow users to use this transaction, issue the following commands:

```
TSS ADD(JOHNS)
                  TRANS (CICSPROD, TST2)
TSS ADD(JANED)
                  TRANS (CICSPROD, TST2)
```

Note that SHELLYS and STEVEJ do not need the TST2 transaction. SHELLYS is a client user and can issue MQI calls directly from a remote MQI client program. STEVEJ is a batch user and similarly can issue MQI calls from a batch partition.

Batch user permissions

Batch users identify themselves to the External Security Manager via the // ID card. For example:

```
// ID USER=STEVEJ, PWD=J0NES
```

MQSeries security uses the user name from the ID card and passes it to the MQSeries Batch Interface transaction running under CICS. The user that starts the batch interface must be a surrogate for batch users who want to use the batch interface.

In this example, you use the MQADMIN user to start the batch interface and act as surrogate to any batch users (that is, STEVEJ). To register MQADMIN as a surrogate, you can issue the following command:

```
TSS ADD (MQADMIN) SURROGAT (STEVEJ)
```

Note: For the surrogate feature to be active, the facility matrix option XUSER=YES must be set.

When the batch user attempts to establish a connection to the queue manager, the batch interface user (MQADMIN) starts the partner transaction (MQBX) as the batch user. This is why the batch interface user must be a surrogate for the batch user.

From this point on, all MQSeries API calls issued by the batch user will be treated as if they were issued by the batch user under CICS. Therefore, the batch user should be granted the appropriate MQCONN and MQQUEUE privileges.

The batch user also needs authority to execute the MQBX transaction, for example:

```
TSS ADD(STEVEJ) TRANS(CICSPROD, MQBX)
```

Client user permissions

Client users should be treated the same as CICS application users. For security purposes, they are the same. MQSeries API calls issued by client programs are treated as if they were issued by the client user under CICS.

In this example, the client user SHELLYS has already been granted the necessary authority to get and put messages to the TEST.Q3 queue.

Java program clients are a special case for client user permissions. Existing MQSeries Java classes may attempt to open the queue manager as an object during an MQCONN request. This means, for such clients, the client user must have READ access to the queue manager object. For example:

TSS PER(SHELLYS) MQQUEUE(VSE.QM1.VSE.QM1) ACC(READ)

Trigger permissions

Trigger programs and transactions are started automatically when an application program puts a message to a queue that is defined to start a trigger. The invocation and control of trigger instances is handled by MQSeries transaction MQ02.

Therefore, if an application user puts messages to a queue that may start a trigger instance, that user must have authority to run the MQ02 transaction.

In this example, you could define TEST.Q1 to start a trigger program every time a message is put to the queue. For example, the trigger program may get a message from TEST.Q1 and put a message on TEST.Q2. To enable application user JANED to put messages to TEST.Q1 and successfully start the trigger instance, you need to grant authority to the MQ02 transaction. For example:

TSS ADD(JANED) TRANS(CICSPROD, MQ02)

If you do not grant this authority, JANED can successfully put messages to the target queue, but the trigger instance will ABEND.

If you trigger a transaction, the application user must also have authority to run the trigger transaction. If you use program security, the application user needs authority to run the trigger program and a range of MQSeries programs (the exact programs are beyond the scope of this Appendix).

If you use the trigger option Allow Restart of Trigger in a queue definition, transaction MQSM will, when appropriate, attempt to run the MQ02 transaction. MQSM runs as the MQSeries startup user. Therefore, for security purposes, you should be careful when using the Allow Restart of Trigger feature. For details about this option, see "Trigger Information" on page 56.

CICS startup

Your CICS startup deck should include a // ID card. For the example user CICSP1, the // ID card would appear as follows:

```
// JOB jobname
// ID USER=CICSP1,PWD=P1CICS
```

You also need to identify the CICS default user as a SIT parameter. For the example user CICSP1DF, the SIT parameter would appear as follows: DFLTUSER=CICSP1DF Starting MQSeries It is important that MQSeries is started by a user with sufficient authority. In this example, the user MQADMIN has full access to the MQSeries datasets, transactions, and MQSeries resources, including connection authority. To start MQSeries, log on to CICS as MQADMIN and run the following transactions: MQSE MQIT Another way to start MQSeries is to run 'MQSE I', or use the MQMT transaction, option 2.4. A further option is to use the PLTPI program. The DFHPLT macro does not allow you to specify a userid with a PLTPI program. However, you can specify a SIT parameter for PLTPIUSR. For example: PLTPIUSR=PLTUSER In such a case, the PLTPIUSR must be authorized to the approriate resources defined by PLTPISEC. Remember that your PLTPIUSR may run programs that are not relevant to MQSeries for VSE/ESA, so, in this example implementation, it may not be appropriate to use user MQADMIN. Therefore, you can define a special PLTPIUSR as follows: -- Create the PLTPIUSR TSS CREATE(PLTUSER) NAME('CICS PLTPI USER') TYPE(USER) DEPT(CICSP1G) PAS(PLTP1,0) FAC(CICSPROD) Grant surrogate authority to CICS region user TSS ADD(CICSP1) SURROGAT(PLTUSER) -- Grant access to MQ File Control entries TSS PER(PLTUSER) FCT(MQFCNFG) ACC(ALL) TSS PER(PLTUSER) FCT(MQFLOG) ACC(ALL) TSS PER(PLTUSER) FCT(MQFMON) ACC(ALL) TSS PER(PLTUSER) FCT(MQFERR) ACC(ALL) TSS PER(PLTUSER) FCT(MQFREOR) ACC(ALL) TSS PER(PLTUSER) FCT(MQFSSET) ACC(ALL) TSS PER(PLTUSER) FCT(MQFI001) ACC(ALL) TSS PER(PLTUSER) FCT(MQFI002) ACC(ALL) TSS PER(PLTUSER) FCT(MQFI003) ACC(ALL) TSS PER(PLTUSER) FCT(MQF0001) ACC(ALL) TSS PER(PLTUSER) FCT(MQF0002) ACC(ALL) TSS PER(PLTUSER) FCT(MQF0003) ACC(ALL) Grant authority to necessary transactions TSS ADD(PLTUSER) TRANS(CICSPROD, INWL, IESO, IESN, MQIT, MQSM, MQTL)

Note that the CICS region user must be a surrogate for the PLTPIUSR. Once again, to activate the surrogate user feature, you should include the following facilities matrix option:

FACILITY (CICSPROD=XUSER=YES)

Also, take care that you do not grant NORESCHK to the PLTPIUSR. This is because resource checking for security switches will always result in success. Success indicates that the switch is present, and security features are deactivated. In other words, if the MQSeries startup user, PLTPI or otherwise, has NORESCHK authority, MQSeries resource security will be deactivated.

If you do not identify a SIT parameter for a PLTPIUSR, CICS TS uses the CICS default user. Although it may not be appropriate to authorize the CICS default user to MQSeries resources, it is possible to use the default user for MQSeries activation during CICS initialization.

Stopping MQSeries

The MQADMIN user has the authority to stop MQSeries by running the MQST transaction (because it has authority to all MQSeries transactions).

If you want to shut down MQSeries via the PLTSD, you must ensure that the shutdown user is authorized to the appropriate resources relevant to the PLTSD phase (these may be other than MQSeries resources).

The shutdown user is the user who issues the shutdown command, for example:

CEMT P SHUT

If this command is issued from the console, the console user must have authority similar to the PLTPIUSR user described earlier. Also, the shutdown user should have authority to execute the CEMT transaction.

Stopping MQSeries

Appendix J. Notices

This information was developed for products and services offered in the United States. IBM may not offer the products, services, or features discussed in this information in other countries. Consult your local IBM representative for information on the products and services currently available in your area. Any reference to an IBM product, program, or service is not intended to state or imply that only that IBM product, program, or service may be used. Any functionally equivalent product, program, or service that does not infringe any IBM intellectual property right may be used instead. However, it is the user's responsibility to evaluate and verify the operation of any non-IBM product, program, or service.

IBM may have patents or pending patent applications covering subject matter described in this information. The furnishing of this information does not give you any license to these patents. You can send license inquiries, in writing, to:

IBM Director of Licensing IBM Corporation North Castle Drive Armonk, NY 10504-1785 U.S.A.

For license inquiries regarding double-byte (DBCS) information, contact the IBM Intellectual Property Department in your country or send inquiries, in writing, to:

IBM World Trade Asia Corporation Licensing 2-31 Roppongi 3-chome, Minato-ku Tokyo 106, Japan

The following paragraph does not apply to the United Kingdom or any other country where such provisions are inconsistent with local law: INTERNATIONAL BUSINESS MACHINES CORPORATION PROVIDES THIS PUBLICATION "AS IS" WITHOUT WARRANTY OF ANY KIND, EITHER EXPRESS OR IMPLIED, INCLUDING, BUT NOT LIMITED TO, THE IMPLIED WARRANTIES OF NON-INFRINGEMENT, MERCHANTABILITY, OR FITNESS FOR A PARTICULAR PURPOSE. Some states do not allow disclaimer of express or implied warranties in certain transactions, therefore this statement may not apply to you.

This information could include technical inaccuracies or typographical errors. Changes are periodically made to the information herein; these changes will be incorporated in new editions of the information. IBM may make improvements and/or changes in the product(s) and/or the program(s) described in this information at any time without notice.

Any references in this information to non-IBM documentation or non-IBM Web sites are provided for convenience only and do not in any manner serve as an endorsement of those documents or Web sites. The materials for those documents or Web sites are not part of the materials for this IBM product and use of those documents or Web sites is at your own risk.

© Copyright IBM Corp. 1995, 2000 **253**

Licensees of this program who wish to have information about it for the purpose of enabling: (i) the exchange of information between independently created programs and other programs (including this one) and (ii) the mutual use of the information which has been exchanged, should contact:

IBM United Kingdom Laboratories, Mail Point 151, Hursley Park, Winchester, Hampshire, **England** SO21 2JN.

Such information may be available, subject to appropriate terms and conditions, including in some cases, payment of a fee.

The licensed program described in this information and all licensed material available for it are provided by IBM under terms of the IBM Customer Agreement, IBM International Programming License Agreement, or any equivalent agreement between us.

This information contains sample application programs in source language, which illustrate programming techniques on various operating platforms. You may copy, modify, and distribute these sample programs in any form without payment to IBM, for the purposes of developing, using, marketing or distributing application programs conforming to the application programming interface for the operating platform for which the sample programs are written. These examples have not been thoroughly tested under all conditions. IBM, therefore, cannot guarantee or imply reliability, serviceability, or function of these programs. You may copy, modify, and distribute these sample programs in any form without payment to IBM for the purposes of developing, using, marketing, or distributing application programs conforming to IBM's application programming interfaces.

Trademarks

The following terms are trademarks of International Business Machines Corporation in the United States, or other countries, or both:

ACF/VTAM AIX AS/400 CICS CICS/VSE BookManager **IBM MQSeries** MVS/ESA OS/2 OS/400 System/370

System/390

Lotus Notes is a registered trademark of Lotus Development Corporation in the United States, or other countries, or both.

Microsoft, Windows, Windows NT, and the Windows logo are trademarks of Microsoft Corporation in the United States and/or other countries.

UNIX is a registered trademark in the United States and/or other countries licensed exclusively through X/Open Company Limited.

Other company, product, or service names, may be the trademarks or service marks of others.

Glossary of terms and abbreviations

This glossary defines MQSeries terms and abbreviations used in this book. If you do not find the term you are looking for, see the Index or the *IBM Dictionary of Computing*, New York: McGraw-Hill, 1994.

This glossary includes terms and definitions from the *American National Dictionary for Information Systems*, ANSI X3.172-1990, copyright 1990 by the American National Standards Institute (ANSI). Copies may be purchased from the American National Standards Institute, 11 West 42 Street, New York, New York 10036. Definitions are identified by the symbol (A) after the definition.

Α

abend reason code. A 4-byte hexadecimal code that uniquely identifies a problem with MQSeries for MVS/ESA. A complete list of MQSeries for MVS/ESA abend reason codes and their explanations is contained in the MQSeries for MVS/ESA Messages and Codes manual.

active log. See recovery log.

adapter. An interface between MQSeries for MVS/ESA and TSO, IMS, CICS, or batch address spaces. An adapter is an attachment facility that enables applications to access MQSeries services.

address space. The area of virtual storage available for a particular job.

address space identifier (ASID). A unique, system-assigned identifier for an address space.

alert. A message sent to a management services focal point in a network to identify a problem or an impending problem.

alert monitor. In MQSeries for MVS/ESA, a component of the CICS adapter that handles unscheduled events occurring as a result of connection requests to MQSeries for MVS/ESA.

alias queue object. An MQSeries object, the name of which is an alias for a base queue defined to the local queue manager. When an application or a queue manager uses an alias queue, the alias name is resolved and the requested operation is performed on the associated base queue.

allied address space. See ally.

ally. An MVS address space that is connected to MQSeries for MVS/ESA.

APAR. Authorized program analysis report.

application environment. The software facilities that are accessible by an application program. On the MVS platform, CICS and IMS are examples of application environments.

application queue. A queue used by an application.

ASID. Address space identifier.

asynchronous messaging. A method of communication between programs in which programs place messages on message queues. With asynchronous messaging, the sending program proceeds with its own processing without waiting for a reply to its message. Contrast with *synchronous messaging*.

attribute. One of a set of properties that defines the characteristics of an MQSeries object.

authorization checks. Security checks that are performed when a user tries to open an MQSeries object.

authorized program analysis report (APAR). A report of a problem caused by a suspected defect in a current, unaltered release of a program.

B

backout. An operation that reverses all the changes made during the current unit of recovery or unit of work. After the operation is complete, a new unit of recovery or unit of work begins. Contrast with *commit*.

basic mapping support (BMS). An interface between CICS and application programs that formats input and output display data and routes multiple-page output messages without regard for control characters used by various terminals.

BMS. Basic mapping support.

browse. In message queuing, to use the MQGET call to copy a message without removing it from the queue. See also *get*.

browse cursor. In message queuing, an indicator used when browsing a queue to identify the message that is next in sequence.

© Copyright IBM Corp. 1995, 2000 **255**

buffer pool • DBCS

buffer pool. An area of main storage used for MQSeries for MVS/ESA queues, messages, and object definitions. See also *page set*.

C

call back. In MQSeries, a requester message channel initiates a transfer from a sender channel by first calling the sender, then closing down and awaiting a call back.

CCSID. Coded character set identifier.

CDF. Channel definition file.

channel. See message channel.

channel control function (CCF). In MQSeries, a program to move messages from a transmission queue to a communication link, and from a communication link to a local queue, together with an operator panel interface to allow the setup and control of channels.

channel definition file (CDF). In MQSeries, a file containing communication channel definitions that associate transmission queues with communication links.

channel event. An event indicating that a channel instance has become available or unavailable. Channel events are generated on the queue managers at both ends of the channel.

checkpoint. A time when significant information is written on the log. Contrast with *syncpoint*.

CI. Control interval.

class. For security, a class associates a group of resources. MQSeries uses the security classes MQADMIN, MQCONN and MQQUEUE.

client. A run-time component that provides access to queuing services on a server for local user applications. The queues used by the applications reside on the server. See also *MQSeries client*.

client application. An application, running on a workstation and linked to a client, that gives the application access to queuing services on a server.

client connection channel type. The type of MQI channel definition associated with an MQSeries client. See also *server connection channel type.*

COA. Confirm-on-arrival. In reply queue processing, a reply message can be generated when a message is initially put to a queue by using the COA report option in the message descriptor of an object message.

COD. Confirm-on-delivery. In reply queue processing, a reply message can be generated when a message is initially read from a queue by using the COD report option in the message descriptor of an object message.

coded character set identifier (CCSID). The name of a coded set of characters and their code point assignments.

command. In MQSeries, an instruction that can be carried out by the queue manager.

command processor. The MQSeries component that processes commands.

command server. The MQSeries component that reads commands from the system-command input queue, verifies them, and passes valid commands to the command processor.

commit. An operation that applies all the changes made during the current unit of recovery or unit of work. After the operation is complete, a new unit of recovery or unit of work begins. Contrast with *backout*.

completion code. A return code indicating how an MQI call has ended.

connect. To provide a queue manager connection handle, which an application uses on subsequent MQI calls. The connection is made either by the MQCONN call, or automatically by the MQOPEN call.

connection handle. The identifier or token by which a program accesses the queue manager to which it is connected.

context. Information about the origin of a message.

control interval (CI). A fixed-length area of direct access storage in which VSAM stores records and creates distributed free spaces. The control interval is the unit of information that VSAM transmits to or from direct access storage.

controlled shutdown. See quiesced shutdown.

CPF. Command prefix.

D

DAE. Dump analysis and elimination.

datagram. The simplest message that MQSeries supports. This type of message does not require a reply.

DBCS. In data conversion, a Double Byte Character Set.

DCI. Data conversion interface.

DCT. In CICS, the Destination Control Table.

dead-letter queue (DLQ). A queue to which a queue manager or application sends messages that it cannot deliver to their correct destination.

default object. A definition of an object (for example, a queue) with all attributes defined.

deferred connection. A pending event that is activated when a CICS subsystem tries to connect to MQSeries for MVS/ESA before MQSeries for MVS/ESA has been started.

distributed application. In message queuing, a set of application programs that can each be connected to a different queue manager, but that collectively constitute a single application.

distributed queue management (DQM). In message queuing, the setup and control of message channels to queue managers on other systems.

DLQ. Dead-letter queue.

DQM. Distributed queue management.

dump analysis and elimination (DAE). An MVS service that enables an installation to suppress SVC dumps and ABEND SYSUDUMP dumps that are not needed because they duplicate previously written dumps.

Ε

environment. See application environment.

ESM. External security manager.

event. See channel event.

event log. See application log.

external security manager (ESM). A security product that is invoked by the MVS System Authorization Facility. RACF® is an example of an ESM.

F

FCT. In CICS, the File Control Table.

FIFO. First-in-first-out.

first-in-first-out (FIFO). A queuing technique in which the next item to be retrieved is the item that has been in the queue for the longest time. (A)

forced shutdown. A type of shutdown of the CICS adapter where the adapter immediately disconnects from MQSeries for MVS/ESA, regardless of the state of any currently active tasks. Contrast with *quiesced shutdown*.

FRR. Functional recovery routine.

functional recovery routine (FRR). An MVS recovery/termination manager facility that enables a recovery routine to gain control in the event of a program interrupt.

G

get. In message queuing, to use the MQGET call to remove a message from a queue. See also *browse*.

Н

handle. See connection handle and object handle.

I

immediate shutdown. In MQSeries, a shutdown of a queue manager that does not wait for applications to disconnect. Current MQI calls are allowed to complete, but new MQI calls fail after an immediate shutdown has been requested. Contrast with *quiesced shutdown* and *preemptive shutdown*.

initiation queue. A local queue on which the queue manager puts trigger messages.

input/output parameter. A parameter of an MQI call in which you supply information when you make the call, and in which the queue manager changes the information when the call completes or fails.

input parameter. A parameter of an MQI call in which you supply information when you make the call.

Interactive System Productivity Facility (ISPF). An IBM licensed program that serves as a full-screen editor and dialog manager. It is used for writing application programs, and provides a means of generating standard screen panels and interactive dialogues between the application programmer and terminal user.

IP Address. Internet Protocol address. Usually a four-part dotted decimal value that uniquely identifies a remote host, for example, 1.20.33.444.

ISO. International Standards Organization. In data conversion, ISO code pages are those that conform to ISO definitions.

L

listener. A communications program that runs while MQSeries is active. The Listener program waits for connection requests from Sender MCAs or from client programs. For MQSeries for VSE/ESA V2.1, the Listener exclusively waits for TCP/IP connection requests and starts the Receiver MCA.

local definition. An MQSeries object belonging to a local queue manager.

local definition of a remote queue. An MQSeries object belonging to a local queue manager. This object defines the attributes of a queue that is owned by another queue manager. In addition, it is used for queue-manager aliasing and reply-to-queue aliasing.

local queue. A queue that belongs to the local queue manager. A local queue can contain a list of messages waiting to be processed. Contrast with *remote queue*.

local queue manager. The queue manager to which a program is connected and that provides message queuing services to the program. Queue managers to which a program is not connected are called *remote queue managers*, even if they are running on the same system as the program.

log. In MQSeries, a file recording the work done by queue managers while they receive, transmit, and deliver messages.

logical unit of work (LUW). See unit of work.

M

machine check interrupt. An interruption that occurs as a result of an equipment malfunction or error. A machine check interrupt can be either hardware recoverable, software recoverable, or non-recoverable.

MCA. Message channel agent.

MCI. Message channel interface.

message. (1) In message queuing applications, a communication sent between programs. See also *persistent message* and *nonpersistent message*. (2) In system programming, information intended for the terminal operator or system administrator.

message channel. In distributed message queuing, a mechanism for moving messages from one queue manager to another. A message channel comprises

two message channel agents (a sender and a receiver) and a communication link. Contrast with MQI channel.

message channel agent (MCA). A program that transmits prepared messages from a transmission queue to a communication link, or from a communication link to a destination queue.

message descriptor. Control information describing the message format and presentation that is carried as part of an MQSeries message. The format of the message descriptor is defined by the MQMD structure.

message priority. In MQSeries, an attribute of a message that can affect the order in which messages on a queue are retrieved, and whether a trigger event is generated.

message queue. Synonym for queue.

message queue interface (MQI). The programming interface provided by the MQSeries queue managers. This programming interface allows application programs to access message queuing services.

message queuing. A programming technique in which each program within an application communicates with the other programs by putting messages on queues.

message sequence numbering. A programming technique in which messages are given unique numbers during transmission over a communication link. This enables the receiving process to check whether all messages are received, to place them in a queue in the original order, and to discard duplicate messages.

messaging. See *synchronous messaging* and *asynchronous messaging*.

MQI. Message queue interface.

MQI channel. Connects an MQSeries client to a queue manager on a server system, and transfers only MQI calls and responses in a bidirectional manner. Contrast with *message channel*.

MQMD. MQSeries Message Descriptor. The MQMD is a data structure that is prefixed to all MQSeries messages.

MQSeries. A family of IBM licensed programs that provides message queuing services.

MQSeries client. Part of an MQSeries product that can be installed on a system without installing the full queue manager. The MQSeries client accepts MQI calls from applications and communicates with a queue manager on a server system.

Ν

null character. The character that is represented by X'00'.

0

object. In MQSeries, an object is a queue manager, a queue, a process definition, a channel, a namelist (MVS/ESA only), or a storage class (MVS/ESA only).

object descriptor. A data structure that identifies a particular MQSeries object. Included in the descriptor are the name of the object and the object type.

object handle. The identifier or token by which a program accesses the MQSeries object with which it is working.

output parameter. A parameter of an MQI call in which the queue manager returns information when the call completes or fails.

P

page set. A VSAM data set used when MQSeries for MVS/ESA moves data (for example, queues and messages) from buffers in main storage to permanent backing storage (DASD).

PCT. In CICS, the Program Control Table.

pending event. An unscheduled event that occurs as a result of a connect request from a CICS adapter.

persistent message. A message that survives a restart of the queue manager.

ping. In distributed queuing, a diagnostic aid that uses the exchange of a test message to confirm that a message channel or a TCP/IP connection is functioning.

platform. In MQSeries, the operating system under which a queue manager is running.

point of recovery. In MQSeries for MVS/ESA, the term used to describe a set of backup copies of MQSeries for MVS/ESA page sets and the corresponding log data sets required to recover these page sets. These backup copies provide a potential restart point in the event of page set loss (for example, page set I/O error).

preemptive shutdown. In MQSeries, a shutdown of a queue manager that does not wait for connected applications to disconnect, nor for current MQI calls to

complete. Contrast with *immediate shutdown* and *quiesced shutdown*.

port. A unique communications identifier used by TCP/IP programs to establish a conversation with a specific application. The target application binds a TCP/IP socket to the unique port number and then waits for connection requests for the port from remote hosts.

PPT. In CICS, the Processing Program Table.

program temporary fix (PTF). A solution or by-pass of a problem diagnosed by IBM field engineering as the result of a defect in a current, unaltered release of a program.

PTF. Program temporary fix.

Q

queue. An MQSeries object. Message queuing applications can put messages on, and get messages from, a queue. A queue is owned and maintained by a queue manager. Local queues can contain a list of messages waiting to be processed. Queues of other types cannot contain messages—they point to other queues, or can be used as models for dynamic queues.

queue manager. (1) A system program that provides queuing services to applications. It provides an application programming interface so that programs can access messages on the queues that the queue manager owns. See also *local queue manager* and *remote queue manager*. (2) An MQSeries object that defines the attributes of a particular queue manager.

queue manager event. An event that indicates:

- An error condition has occurred in relation to the resources used by a queue manager. For example, a queue is unavailable.
- A significant change has occurred in the queue manager. For example, a queue manager has stopped or started.

queuing. See message queuing.

quiesced shutdown. (1) In MQSeries, a shutdown of a queue manager that allows all connected applications to disconnect. Contrast with *immediate shutdown* and *preemptive shutdown*. (2) A type of shutdown of the CICS adapter where the adapter disconnects from MQSeries, but only after all the currently active tasks have been completed. Contrast with *forced shutdown*.

quiescing. In MQSeries, the state of a queue manager prior to it being stopped. In this state, programs are allowed to finish processing, but no new programs are allowed to start.

R

reason code. A return code that describes the reason for the failure or partial success of an MQI call.

receiver channel. In message queuing, a channel that responds to a sender channel, takes messages from a communication link, and puts them on a local queue.

relative byte address (RBA). The displacement in bytes of a stored record or control interval from the beginning of the storage space allocated to the data set to which it belongs.

remote queue. A queue belonging to a remote queue manager. Programs can put messages on remote queues, but they cannot get messages from remote queues. Contrast with *local queue*.

remote queue manager. To a program, a queue manager that is not the one to which the program is connected.

remote queue object. See local definition of a remote queue.

remote queuing. In message queuing, the provision of services to enable applications to put messages on queues belonging to other queue managers.

reply message. A type of message used for replies to request messages.

reply-to queue. The name of a queue to which the program that issued an MQPUT call wants a reply message or report message sent.

report message. A type of message that gives information about another message. A report message can indicate that a message has been delivered, has arrived at its destination, has expired, or could not be processed for some reason.

requester channel. In message queuing, a channel that may be started remotely by a sender channel. The requester channel accepts messages from the sender channel over a communication link and puts the messages on the local queue designated in the message. See also *server channel*.

request message. A type of message used to request a reply from another program.

resolution path. The set of queues that are opened when an application specifies an alias or a remote queue on input to an MQOPEN call.

resource. Any facility of the computing system or operating system required by a job or task.

resource manager. An application, program, or transaction that manages and controls access to shared resources such as memory buffers and data sets. MQSeries, CICS, and IMS are resource managers.

responder. In distributed queuing, a program that replies to network connection requests from another system.

resynch. In MQSeries, an option to direct a channel to start up and resolve any in-doubt status messages, but without restarting message transfer.

return codes. The collective name for completion codes and reason codes.

rollback. Synonym for back out.

RTM. Recovery termination manager.

S

SAF. System Authorization Facility. SAF is an interface between the VSE/ESA operating system and external security managers. The SAF interface is used for security purposes.

SBCS. In data conversion, a Single Byte Character Set.

sender channel. In message queuing, a channel that initiates transfers, removes messages from a transmission queue, and moves them over a communication link to a receiver or requester channel.

sequential delivery. In MQSeries, a method of transmitting messages with a sequence number so that the receiving channel can reestablish the message sequence when storing the messages. This is required where messages must be delivered only once, and in the correct order.

sequential number wrap value. In MQSeries, a method of ensuring that both ends of a communication link reset their current message sequence numbers at the same time. Transmitting messages with a sequence number ensures that the receiving channel can reestablish the message sequence when storing the messages.

server. (1) In MQSeries, a queue manager that provides queue services to client applications running on a remote workstation. (2) The program that responds to requests for information in the particular two-program, information-flow model of client/server. See also *client*.

server channel. In message queuing, a channel that responds to a requester channel, removes messages

from a transmission queue, and moves them over a communication link to the requester channel.

server connection channel type. The type of MQI channel definition associated with the server that runs a queue manager. See also *client connection channel type*.

session ID. In MQSeries for MVS/ESA, the CICS-unique identifier that defines the communication link to be used by a message channel agent when moving messages from a transmission queue to a link.

shutdown. See *immediate shutdown*, *preemptive shutdown*, and *quiesced shutdown*.

single-phase backout. A method in which an action in progress must not be allowed to finish, and all changes that are part of that action must be undone.

single-phase commit. A method in which a program can commit updates to a queue without coordinating those updates with updates the program has made to resources controlled by another resource manager. Contrast with *two-phase commit*.

SSID. Subsystem Identifier. An SSID is usually synonymous with an MQSeries queue manager name.

socket. A communications handle used by TCP/IP programs to send data to, and receive data from, a remote host.

subsystem. In MVS, a group of modules that provides function that is dependent on MVS. For example, MQSeries for MVS/ESA is an MVS subsystem.

symptom string. Diagnostic information displayed in a structured format designed for searching the IBM software support database.

synchronous messaging. A method of communication between programs in which programs place messages on message queues. With synchronous messaging, the sending program waits for a reply to its message before resuming its own processing. Contrast with *asynchronous messaging*.

syncpoint. An intermediate or end point during processing of a transaction at which the transaction's protected resources are consistent. At a syncpoint, changes to the resources can safely be committed, or they can be backed out to the previous syncpoint.

system initialization table (SIT). A table containing parameters used by CICS on start up.

T

target library high-level qualifier (thlqual). High-level qualifier for MVS/ESA target data set names.

task switching. The overlapping of I/O operations and processing between several tasks.

TCP/IP. Transmission Control Protocol, Internet Protocol. TCP/IP is a family of communications protocols.

termination notification. A pending event that is activated when a CICS subsystem successfully connects to MQSeries for MVS/ESA.

thlqual. Target library high-level qualifier.

thread. In MQSeries, the lowest level of parallel execution available on an operating system platform.

time-independent messaging. See asynchronous messaging.

trace. In MQSeries, a facility for recording MQSeries activity. The destinations for trace entries can include GTF and the system management facility (SMF).

tranid. See transaction identifier.

transaction identifier. In CICS, a name that is specified when the transaction is defined, and that is used to invoke the transaction.

transmission program. See message channel agent.

transmission queue. A local queue on which prepared messages destined for a remote queue manager are temporarily stored.

triggering. In MQSeries, a facility allowing a queue manager to start an application automatically when predetermined conditions on a queue are satisfied.

trigger message. A message containing information about the program that a trigger monitor is to start.

trigger monitor. A continuously-running application serving one or more initiation queues. When a trigger message arrives on an initiation queue, the trigger monitor retrieves the message. It uses the information in the trigger message to start a process that serves the queue on which a trigger event occurred.

two-phase commit. A protocol for the coordination of changes to recoverable resources when more than one resource manager is used by a single transaction. Contrast with *single-phase commit*.

undelivered-message queue • utility

U

undelivered-message queue. See dead-letter queue.

Unicode. Codepage UCS-2 is the Universal Multiple-Octet Coded Character Set defined by ISO/IEC 10646-1:1993(EE).

unit of recovery. A recoverable sequence of operations within a single resource manager. Contrast with unit of work.

unit of work. A recoverable sequence of operations performed by an application between two points of consistency. A unit of work begins when a transaction starts or after a user-requested syncpoint. It ends either at a user-requested syncpoint or at the end of a transaction. Contrast with unit of recovery.

utility. In MQSeries, a supplied set of programs that provide the system operator or system administrator with facilities in addition to those provided by the MQSeries commands. Some utilities invoke more than one function.

Bibliography

This section describes the documentation available for all current MQSeries products.

MQSeries cross-platform publications

Most of these publications, which are sometimes referred to as the MQSeries "family" books, apply to all MQSeries Level 2 products. The latest MQSeries Level 2 products are:

- MQSeries for AIX, V5.1
- MQSeries for AS/400, V5.1
- MQSeries for AT&T GIS UNIX V2.2
- MQSeries for Compaq Tru64 UNIX, V5.1
- MQSeries for Compaq (DIGITAL) OpenVMS, V2.2.1.1
- MQSeries for Compaq Tru64 UNIX, V5.1
- MQSeries for HP-UX, V5.1
- MQSeries for OS/2 Warp, V5.1
- MQSeries for OS/390, V2.2
- MQSeries for SINIX and DC/OSx, V2.2
- MQSeries for Sun Solaris, V5.1
- MQSeries for Tandem NonStop Kernel, V2.2.0.1
- MQSeries for VSE/ESA V2.1
- MQSeries for Windows V2.0
- MQSeries for Windows V2.1
- MQSeries for Windows NT, V5.1

Any exceptions to this general rule are indicated.

MQSeries Brochure

The *MQSeries Brochure*, G511-1908, gives a brief introduction to the benefits of MQSeries. It is intended to support the purchasing decision, and describes some authentic customer use of MQSeries.

MQSeries: An Introduction to Messaging and Queuing

MQSeries: An Introduction to Messaging and Queuing, GC33-0805, describes briefly what MQSeries is, how it works, and how it can solve some classic interoperability problems. This book is intended for a more technical audience than the MQSeries Brochure.

MQSeries Intercommunication

The MQSeries Intercommunication book, SC33-1872, defines the concepts of distributed queuing and explains how to set up a distributed queuing network in a variety of MQSeries environments. In particular, it demonstrates how to (1) configure communications to and from a representative sample of MQSeries products, (2) create required MQSeries objects, and (3) create and configure MQSeries channels. The use of channel exits is also described.

MQSeries Queue Manager Clusters

MQSeries Queue Manager Clusters, SC34-5349, describes MQSeries clustering. It explains the concepts and terminology and shows how you can benefit by taking advantage of clustering. It details changes to the MQI, and summarizes the syntax of new and changed MQSeries commands. It shows a number of examples of tasks you can perform to set up and maintain clusters of queue managers.

This book applies to the following MQSeries products only:

- MQSeries for AIX V5.1
- MQSeries for AS/400 V5.1
- MQSeries for HP-UX V5.1
- MQSeries for OS/2 Warp V5.1
- MQSeries for OS/390 V2.2
- MQSeries for Sun Solaris V5.1
- MQSeries for Windows NT V5.1

MQSeries Clients

The MQSeries Clients book, GC33-1632, describes how to install, configure, use, and manage MQSeries client systems.

MQSeries System Administration

The MQSeries System Administration book, SC33-1873, supports day-to-day management of local and remote MQSeries objects. It includes topics such as security, recovery and restart, transactional support, problem determination, and the dead-letter queue handler. It also includes the syntax of the MQSeries control commands.

This book applies to the following MQSeries products only:

- MQSeries for AIX, V5.1
- MQSeries for HP-UX, V5.1
- MQSeries for OS/2 Warp, V5.1
- MQSeries for Sun Solaris, V5.1
- MQSeries for Windows NT, V5.1

MQSeries MQSC Command Reference

The MQSeries MQSC Command Reference, SC33-1369, contains the syntax of the MQSC commands, which are used by MQSeries system operators and administrators to manage MQSeries objects.

MQSeries Event Monitoring

MQSeries Event Monitoring, SC34-5760, describes how to use MQSeries instrumentation events.

MQSeries Programmable System Management

The MQSeries Programmable System Management book, SC33-1482, provides both reference and guidance information for users of MQSeries

© Copyright IBM Corp. 1995, 2000 **263**

Bibliography

Programmable Command Format (PCF) messages and installable services.

MQSeries Administration Interface Programming Guide and Reference

The MQSeries Administration Interface Programming Guide and Reference, SC34-5390, provides information for users of the MQAI. The MQAI is a programming interface that simplifies the way in which applications manipulate Programmable Command Format (PCF) messages and their associated data structures.

This book applies to the following MQSeries products only:

- MQSeries for AIX V5.1
- MQSeries for AS/400 V5.1
- MQSeries for HP-UX V5.1
- MQSeries for OS/2 Warp V5.1
- MQSeries for Sun Solaris V5.1
- MQSeries for Windows NT V5.1

MQSeries Messages

The *MQSeries Messages* book, GC33-1876, which describes "AMQ" messages issued by MQSeries, applies to these MQSeries products only:

- MQSeries for AIX, V5.1
- MQSeries for HP-UX, V5.1
- MQSeries for OS/2 Warp, V5.1
- MQSeries for Sun Solaris, V5.1
- MQSeries for Windows NT, V5.1
- MQSeries for Windows V2.0
- MQSeries for Windows V2.1

This book is available in softcopy only.

For other MQSeries platforms, the messages are supplied with the system. They do not appear in softcopy manual form.

MQSeries Application Programming Guide

The MQSeries Application Programming Guide, SC33-0807, provides guidance information for users of the message queue interface (MQI). It describes how to design, write, and build an MQSeries application. It also includes full descriptions of the sample programs supplied with MQSeries.

MQSeries Application Programming Reference

The MQSeries Application Programming Reference, SC33-1673, provides comprehensive reference information for users of the MQI. It includes: data-type descriptions; MQI call syntax; attributes of MQSeries objects; return codes; constants; and code-page conversion tables.

MQSeries Programming Interfaces Reference Summary

The MQSeries Programming Interfaces Reference Summary, SX33-6095, summarizes programming interfaces information including the application programming interface, the application messaging

interface, event messages, PCF messages, and installable services.

MQSeries Using C++

MQSeries Using C++, SC33-1877, provides both guidance and reference information for users of the MQSeries C++ programming-language binding to the MQI. MQSeries C++ is supported by these MQSeries products:

- MQSeries for AIX, V5.1
- · MQSeries for HP-UX, V5.1
- MQSeries for OS/2 Warp, V5.1
- MQSeries for AS/400, V5.1
- MQSeries for OS/390, V2.1
- MQSeries for Sun Solaris, V5.1
- MQSeries for Windows NT, V5.1

MQSeries C++ is also supported by MQSeries clients supplied with these products and installed in the following environments:

- AIX
- HP-UX
- OS/2
- · Sun Solaris
- Windows NT
- Windows 3.1
- · Windows 95 and Windows 98

MQSeries Using Java

MQSeries Using Java, SC34-5456, provides both guidance and reference information for users of the MQSeries Bindings for Java and the MQSeries Client for Java. MQSeries classes for Java are supported by these MQSeries products:

- MQSeries for AIX, V5.1
- MQSeries for AS/400, V5.1
- MQSeries for HP-UX, V5.1
- MQSeries for MVS/ESA V1.2
- MQSeries for OS/2 Warp, V5.1
- MQSeries for Sun Solaris, V5.1
- MQSeries for Windows NT, V5.1

This book is available in softcopy only.

MQSeries Application Messaging Interface

MQSeries Application Messaging Interface, SC34-5604, describes how to use the application messaging interface, which is an easy-to-use interface to the MQI.

MQSeries platform-specific publications

Each MQSeries product is documented in at least one platform-specific publication, in addition to the MQSeries family books.

MQSeries for AIX

MQSeries for AIX Version 5 Release 1 Quick Beginnings, GC33-1867

MQSeries for AS/400

MQSeries for AS/400 Version 5 Release 1 Quick Beginnings, GC34-5557

MQSeries for AS/400 Version 5 Release 1 System Administration, SC34-5558

MQSeries for AS/400 Version 5 Release 1 Application Programming Reference (ILE RPG), SC34-5559

MQSeries for AT&T GIS UNIX

MQSeries for AT&T GIS UNIX Version 2 Release 2 System Management Guide, SC33-1642

MQSeries for Compaq (DIGITAL) OpenVMS

MQSeries for Compaq (DIGITAL) OpenVMS Version 2 Release 2.1.1 System Management Guide, GC33-1791

MQSeries for Compaq Tru64 UNIX

MQSeries for Compaq Tru64 UNIX, Version 5.1 Quick Beginnings, GC34-5684

MQSeries for HP-UX

MQSeries for HP-UX Version 5 Release 1 Quick Beginnings, GC33-1869

MQSeries for OS/2 Warp

MQSeries for OS/2 Warp Version 5 Release 1 Quick Beginnings, GC33-1868

MQSeries for OS/390

MQSeries for OS/390 Version 2 Release 2 Licensed Program Specifications, GC34-5377

MQSeries for OS/390 Version 2 Release 2 Program Directory

MQSeries for OS/390 Version 2 Release 2 Messages and Codes, GC34-5375

MQSeries for OS/390 Version 2 Release 2 Problem Determination Guide, GC34-5376

MQSeries for OS/390 Version 2 Release 2 Concepts and Planning Guide, SC34-5650

MQSeries for OS/390 Version 2 Release 2 System Setup Guide, SC34-5651

MQSeries for OS/390 Version 2 Release 2 System Administration Guide, SC34-5652

MQSeries Publish/Subscribe

MQSeries Publish Subscribe User's Guide, GC34-5269

MQSeries link for R/3

MQSeries link for R/3 Version 1 Release 2 User's Guide, GC33-1934

MQSeries for SINIX and DC/OSx

MQSeries for SINIX and DC/OSx Version 2 Release 2 System Management Guide, GC33-1768

MQSeries for Sun Solaris

MQSeries for Sun Solaris Version 5 Release 1 Quick Beginnings, GC33-1870

MQSeries for Tandem NonStop Kernel

MQSeries for Tandem NonStop Kernel Version 2 Release 2.0.1 System Management Guide, GC33-1893

MQSeries for VSE/ESA

MQSeries for VSE/ESA Version 2 Release 1 Licensed Program Specifications, GC34-5365

MQSeries for VSE/ESA Version 2 Release 1 System Management Guide, GC34-5364

MQSeries for Windows

MQSeries for Windows Version 2 Release 0 User's Guide, GC33-1822

MQSeries for Windows Version 2 Release 1 User's Guide, GC33-1965

MQSeries for Windows NT

MQSeries for Windows NT Version 5 Release 1 Quick Beginnings, GC34-5389

MQSeries for Windows NT Using the Component Object Model Interface, SC34-5387

MQSeries LotusScript Extension, SC34-5404

Softcopy books

Most of the MQSeries books are supplied in both hardcopy and softcopy formats.

BookManager format

The MQSeries library is supplied in IBM BookManager® format on a variety of online library collection kits, including the *Transaction Processing and Data* collection kit, SK2T-0730. You can view the softcopy books in IBM BookManager format using the following IBM licensed programs:

BookManager READ/2 BookManager READ/6000 BookManager READ/DOS BookManager READ/WVS BookManager READ/VM

BookManager READ for Windows

HTML format

Relevant MQSeries documentation is provided in HTML format with these MQSeries products:

- · MQSeries for AIX, V5.1
- MQSeries for AS/400, V5.1
- MQSeries for Compaq Tru64 UNIX, V5.1
- MQSeries for HP-UX, V5.1
- MQSeries for OS/2 Warp, V5.1
- MQSeries for OS/390, V2.2
- · MQSeries for Sun Solaris, V5.1
- MQSeries for Windows NT, V5.1 (compiled HTML)
- MQSeries link for R/3 V1.2

The MQSeries books are also available in HTML format from the MQSeries product family Web site at:

http://www.ibm.com/software/mqseries/

Portable Document Format (PDF)

PDF files can be viewed and printed using the Adobe Acrobat Reader.

If you need to obtain the Adobe Acrobat Reader, or would like up-to-date information about the platforms on which the Acrobat Reader is supported, visit the Adobe Systems Inc. Web site at:

http://www.adobe.com/

PDF versions of relevant MQSeries books are supplied with these MQSeries products:

- MQSeries for AIX, V5.1
- MQSeries for AS/400, V5.1
- MQSeries for Compaq Tru64 UNIX, V5.1
- MQSeries for HP-UX, V5.1
- MQSeries for OS/2 Warp, V5.1

- MQSeries for OS/390, V2.2
- MQSeries for Sun Solaris, V5.1
- · MQSeries for Windows NT, V5.1
- MQSeries link for R/3 V1.2

PDF versions of all current MQSeries books are also available from the MQSeries product family Web site at:

http://www.ibm.com/software/mqseries/

PostScript format

The MQSeries library is provided in PostScript (.PS) format with many MQSeries Version 2 products. Books in PostScript format can be printed on a PostScript printer or viewed with a suitable viewer.

Windows Help format

The MQSeries for Windows User's Guide is provided in Windows Help format with MQSeries for Windows Version 2.0 and MQSeries for Windows Version 2.1.

MQSeries information available on the Internet

The MQSeries product family Web site is at: http://www.ibm.com/software/mgseries/

By following links from this Web site you can:

- Obtain latest information about the MQSeries product family.
- Access the MQSeries books in HTML and PDF formats.
- · Download MQSeries SupportPacs.

Index

A	checklist, security 132 CICS			
access levels, queue security 128	connection definition 33			
alias queue manager, creating 60	file management 17			
alias queues	initialization PLT (PLTPI) list 27			
creating 59	installing table entries for MQSeries 16			
description 5	journal control table 17			
security 128	modifying start-up deck 16			
alias reply, creating 61	Program List Table Shut Down (PLTSD) 27			
allocating MQSeries files when installing 12	recovery and restart 17			
application	security example 249			
data 1	session definition 34			
design considerations 111	startup and shutdown 27			
MQI administration support 165	client			
programming errors, examples of 104	configuration support 6			
time-independent 1	connection security 127			
applications	error messages on DOS and Windows 116			
C programming language 166	Java program 128			
design guidelines 166	problem determination 115			
PL/I programming language 166	security example 249			
attributes of queues 4	support for 223			
automatic reorganization 54	close object function call 151			
	code page			
В	definitions, maintaining			
В	user defined			
batch connection security 126	creating 68			
batch interface	deleting 70			
data integrity 95	modifying 70			
how to use 95	command line function 89			
restrictions on use 96	command security 123			
security 126, 248	communications process 86			
starting 94	configuration functions			
stopping 95	channel definitions			
using 94	creating 63			
verifying 96	modifying 65			
batch modules 92	code page definitions			
bibliography 263	maintaining 67			
BookManager 265	user defined 68			
browse function 85	display options			
building applications 165	channel definitions 71			
built-in format, data conversion 117	code page definitions 72			
	global system definition 71			
C	queue definitions 71			
channel	global system definition 49			
configuration 214	main menu 48			
definitions	queue definitions, creating			
creating 63	alias queue 59			
modifying 65	alias queue manager 60			
description 6	alias reply 61			
monitoring 83	local queue 53			
opening and closing 75	local queue extended definition 55			
	main screen 52			
	remote queue 58			

© Copyright IBM Corp. 1995, 2000 **267**

Index

configuration functions (continued)	dataset security 123			
queue definitions, modifying and deleting	example 245			
deleting an existing queue 63	DCHFMT4 sample program 119			
modifying an existing queue 63	dead-letter header structure 143			
selecting an existing queue 62	dead-letter queue			
security 243	description 5			
configuration guidelines	security 130			
channel 37	specifying 49			
example of 42	debugging			
overview 35	common programming errors 104			
queue 41	preliminary checks 101			
queue manager 36	defining installation configuration resources 21			
configuration worksheet 209	defining queues 4			
configuring network communications 31	delete all function 97			
confirm on arrival message, security 131	deleting			
confirm on delivery message, security 131	channel definitions 65			
connect queue manager function call 151	queue definitions 63			
connection security 122	user defined code page 70			
batch connection 126	disconnect queue manager function call 152			
client connection 127	displaying			
resource definitions 126	channel definitions 71			
conversion, data formats 117	code page definitions 72			
built-in formats 117	global system definition 71			
exit program 118, 119	queue definitions 71			
LE/VSE 118	distributed queuing			
Correlld, performance considerations when using 111	dead-letter queue 5			
creating	incorrect output 114			
alias queue manager 60	undelivered-message queue 5			
alias queues 59	DOS clients error messages 116			
alias reply 61				
channel definitions 63	E			
local queue extended definition 55				
local queues 53	error logs 87			
queue manager 48	event queue 6			
remote queues 58	event-driven processing 1			
user defined code page 68	examples, programming errors 104			
	exit program			
D	data conversion 118			
-	sample 119			
data conversion	external security manager 121			
built-in formats 117	configuration 244			
exit program 118, 119				
LE/VSE 118	F			
messages 117	function calls, detailed description			
data formats, conversion 117	MQCLOSE 151			
built-in formats 117	MQCONN 151			
exit program 118, 119	MQDISC 152			
LE/VSE 118	MQGET 153			
data types, detailed description	MQINQ 154			
MQDLH structure 143	MQOPEN 156			
MQGMO structure 144				
MQMD structure 144	MQPUT 158			
MQOD structure 148	MQPUT1 159			
MQPMO structure 149	MQSET 161			
MQTM structure 149	function key operations 47			

G	L
get message options structure 144	LE/VSE, data conversion 118
get queue manager function call 153	library tape 9
global system definition	local queue extended definition, creating 55
entry fields 49	local queues
guidelines	creating 53
backing up configuration file 52	dead-letter 5
queue manager name 49	defining during installation 19
specifying a dead-letter queue 49	description 5
glossary 255	transmission 5
guidelines, product configuration 35	undelivered-message 5
guidelinios, product coringulation — co	log, system 114
	LU 6.2 connection 209
H	EO 0.2 connection 200
HTML (Hypertext Markup Language) 266	
Hypertext Markup Language (HTML) 266	M
, , , , , , , , , , , , , , , , , , ,	main configuration menu 48
-	maintaining
	code page definitions 67
incorrect output 112	maintenance, queue 79
initializing MQSeries for VSE/ESA 18	master terminal 46
initializing system 77	message
inquire object attributes function call 154	containing unexpected information 113
installation	data conversion 117
allocating MQSeries files 12	description 1
CICS startup and shutdown 27	descriptor 1
defining local queues 19	errors on DOS and Windows clients 116
defining SYSTEM.LOG queue 21	information 226
initializing the system 18	lengths of 2
local queue verification test 22	not appearing on queues 112
migration procedure, steps required 27	performance affected by length 111
modifying CICS start-up deck 16	
preparing CICS table entries for MQSeries 16	queuing 1 retrieval algorithms 2
procedures for new users 12	searching for particular 111
product 10	undelivered 115
restoring MQSeries library 11	
samples 9	variable length 111
security 13	message channel agent 86
specify the queue manager name 19	message data conversion 117
starting MQSeries for VSE/ESA 18	built-in formats 117
tape contents 9	exit program 118, 119
target installation library 10	LE/VSE 118
uppercase translation 18	message descriptor structure 144
verification test 21	message queue interface (MQI) 1
	message queuing 1
VSAM installation catalog 10 intercommunication example 209—222	message security 122
interconfinunication example 209—222	message sequence number, resetting 76
	message-driven processing 1
J	migrating from an earlier release 27
Java program clients	modifying
security 128	channel definitions 65
security 120 security example 249	queue definitions 63
occurry oxumpio 270	user defined code page 70
	monitoring functions
	channels 83
	main menu 81

monitoring functions (continued)	network configuration 31
queues 81	new users, procedures for 12
MQCL 89	
MQCLOSE call 151	
MQCONN call 151	0
MQDATA 116	object descriptor structure 148
MQDISC call 152	objects
MQDLH structure 143	names 3
MQGET call 153	queue 5
security issues 129	queue manager in MQI calls 4
MQGMO structure 144	types 3
MQGMO-CONVERT option 117	open object function call 156
MQI	opening and closing channels 75
description 1	operations functions
local administration support 165	open and close channels 75
queue manager calls 4	queue maintenance 79
MQINQ call 154	reset message sequence number 76
MQIT transaction 18	start and stop queues 72
MQJCONFG.Z 12	system initialization 77
MQJQUEUE.Z 13	operator function keys 47
MQJSETUP.Z 12	overview of MQSeries for VSE/ESA 133
MQMD structure 144	
MQMT 46, 123	_
	P
MQOD structure 148	panel layout 46
MQOPEN call 156	PDF (Portable Document Format) 266
MQPMO structure 149	performance considerations when using trace 115
MQPREORG function 97	permanent queues 2
MQPUT and MQPUT1, performance	PLTPI 27
considerations 112	PLTSD 27
MQPUT call 158	Portable Document Format (PDF) 266
security issues 129	PostScript format 266
MQPUT1 call 159	predefined queues 2
MQPUTIL 92	problem determination
MQSE transaction 18	clients 115
MQSeries for VSE/ESA	incorrect output
allocating files when installing 12	messages containing unexpected
building applications 165	information 113
channel configuration 214	messages not appearing on queues 112
channel definition 37	with distributed queuing 114
client support 223	network operation
command line function 89	SNA problems 102
configuration 214	TCP/IP problems 103
configuration worksheet 209	programming errors 104
definition in CICS 32	trace 115
LU 6.2 connection 209	with local queue operation 101
overview 133	procedures (installation) for new users 12
running applications 165	processing, event-driven 1
MQSeries publications 263	•
MQSET call 161	product configuration 35
MQTM structure 149	programming errors, examples of 104
Msgld, performance considerations when using 111	publications MQSeries 263
	put message function call 158
N	put message options structure 149
names of objects 3	put one message function call 159

Q queue alias 5 attributes of 4	restoring installation library 11 retrieval algorithms for messages 2 return codes 104 running applications 165			
dead-letter, specifying 49	•			
defining 4	S			
description 2	sample code 166			
distributed, incorrect output from 114	sample JCL 99			
event 6	sample programs 9			
for MQSeries applications 165	sample security configuration 243			
monitoring 81	security 121			
objects alias 5	batch connection 126			
local 5	batch interface, example 248			
remote 5	checklist 132 classes 123			
predefined 2	client connection 127			
remote 5	client example			
starting and stopping 72	command 123			
transmission 5	connection 122			
queue definition	resource definitions 126			
deleting 63	dataset 123			
main screen 52	dataset example 245			
modifying 63	dead-letter queues 130			
selecting 62	example implementation 243			
queue maintenance 79	external security manager 244			
queue manager	installing 13			
configuration file, backing up 52	message 122			
creating 48	queue 122			
description 4	alias queues 128			
name, specifying during installation 19	remote queues 129			
object in MQI calls 4	reply queues 131			
unique name 49	resource definitions 128			
queue security 122	system queues 130			
access levels 128	resources 122, 124			
alias queues 128 resource definitions 128	example 246			
resource definitions 128	switch resources 124			
	starting MQSeries 250			
R	stopping MQSeries 251 transaction example 246			
recovery 17	trigger program example 249			
remote queues	selecting queue definitions 62			
creating 58	selecting transmission protocol 64			
description 5	set object attributes function call 161			
security 129	softcopy books 265			
reorganization, automatic 54	specified operating environment 133			
reorganizing queue files 98	starting and stopping queues 72			
reply queue security 131	starting CICS 27			
requirements	security 249			
hardware 133	starting MQSeries 18			
software 133	example 250			
resetting message sequence number 76	starting the batch interface 94			
resources	stopping MQSeries example			
security 122, 124	stopping the batch interface 95			
security example 246 switch 124	syncpoints and triggers 167			

system initialization 77 system log 114 system operation 45 system queue security 130 SYSTEM.LOG queue, defining 21 Т tape contents 9 target installation library 10 TCP/IP defining a receiver channel 222 defining a sender channel 221 establishing a connection 214 installation requirements 31 listener port 51 selecting 64 terminology used in this book 255 time-independent applications 1 trace, performance considerations 115 transactional interface 89 transactions, security example transmission protocol, selecting 64 transmission queue 5 trigger message structure 149 trigger program, security triggering 169 types of objects 3 U unauthorized access, protecting from 121 undelivered message queue See dead-letter queue unit of work 167 uppercase translation 18 user permissions, batch interface using the batch interface 94 V verification, installation 21 VSAM file maintenance automatic reorganization 54 creating space 96 delete all function 97 MQPREORG function description of 97 sample JCL 99 reorganizing queue files 98 VSAM installation catalog 10 VSE/ESA system requirements 133 W

Windows clients error messages 116

Sending your comments to IBM

MQSeries® for VSE/ESA

System Management Guide

GC34-5364-01

If you especially like or dislike anything about this book, please use one of the methods listed below to send your comments to IBM.

Feel free to comment on what you regard as specific errors or omissions, and on the accuracy, organization, subject matter, or completeness of this book. Please limit your comments to the information in this book and the way in which the information is presented.

To request additional publications, or to ask questions or make comments about the functions of IBM products or systems, you should talk to your IBM representative or to your IBM authorized remarketer.

When you send comments to IBM, you grant IBM a nonexclusive right to use or distribute your comments in any way it believes appropriate, without incurring any obligation to you.

You can send your comments to IBM in any of the following ways:

· By mail, to this address:

Information Development Department (MP095)
IBM United Kingdom Laboratories
Hursley Park
WINCHESTER
Hampshire
United Kingdom

- By fax:
 - From outside the U.K., after your international access code use 44 1962 870229
 - From within the U.K., use 01962 870229
- Electronically, use the appropriate network ID:
 - IBM Mail Exchange: GBIBM2Q9 at IBMMAIL
 - IBMLink: HURSLEY(IDRCF)
 - Internet: idrcf@hursley.ibm.com

Whichever you use, ensure that you include:

- The publication number and title
- · The page number or topic to which your comment applies
- Your name and address/telephone number/fax number/network ID.

© Copyright IBM Corp. 1995, 2000 **273**



Printed in the United States of America on recycled paper containing 10% recovered post-consumer fiber.